





Our aspiration is to grow the bank's market share across key indices as we evolve into a global financial services brand by driving expansion in new business segments within and beyond the shores of Nigeria.

06 Corporate Information

- 10 Performance Highlights
- 11 Retail & Digital Banking Evolution
- 12 Notice Of 34th Annual General Meeting
- 17 Chairman's Statement
- 23 CEO's Statement

30 Board Of

32 Directors' Profile

40 Management Staff

Board Of Directors' Directors Report

42

- 54 Report Of The Statutory Audit Committee
- 56 Corporate Governance Report
- 87 Sustainability Report 2021
- 100 Corporate Social Responsibility (CSR)
- 104 Fidelity Helping Hands Programme
- 110 Compliance Report
- 118 Internal Control Systems
- 122 Report Of The Independent Consultant On The Appraisal Of The Board Of Directors Of Fidelity Bank
- 123 Statement Of Corporate Responsibility For The Financial Statements
- 124 Statement Of Directors' Responsibilities In Relation To The Preparation Of The Financial Statements
- 126 Independent Auditor's Report To The Members Of Fidelity Bank Plc

133

Financial Statements

278 Five Year Financial S

- 134 Statement Of Profit Or Loss & Other Comprehensive Income
 135 Statement Of Financial Position
 136 Statement Of Changes In Equity
 282 Stakeholders Engagement
 284 Share Capital History
 285 Unclaimed Dividend Report
 286 Dividend Report
 287 Dividend Report
- 137 Statement Of Cash flows
- 138 Notes To The Financial Statements
- 277 Value Added Statement

284 Share Capital History
285 Unclaimed Dividend Report
286 Recommendations And Expl Notes Relating To The Busine Conducted At The 34th Ann Meeting On May 5th, 2022





Five YearCommunicationsFinancial SummaryPolicy

	299	Proxy Form
	301	Admission Card
	303	Shareholder's Data Update Form
anatory	305	Mandate For E-Dividend Payment
ess To Be	307	Unclaimed/Stale Dividend Warrant
ual General	309	Form for E-Bonus Shares

Corporate Information

Head Office

Fidelity Place, 2 Kofo Abayomi Street Victoria Island, Lagos, Nigeria Tel + 234-1-2700530 - 3 E-mail: info@fidelitybank.ng www.fidelitybank.ng f facebook.com/fidelitybankplc y twitter.com∕fidelitybankplc instagram.com/fidelitybankplc

in fidelity bank plc

Auditors

Deloitte & Touche Plot GA1, Ozumba Mbadiwe Road, Victoria Island, Lagos

Correspondent Banks Include:

ABSA Bank, Johannesburg, South Africa Africa Export Import Bank Cairo, Egypt Citibank N.A., London & New York Deutsche Bank FBN Bank UK Standard Chartered Bank UK

Vision

in every market we serve and for every branded product we offer.



To be number one

About us

Fidelity Bank is a full-fledged Commercial Bank (with International Authorization) operating in Nigeria. Quoted on the Nigerian Stock Exchange (NSE), Fidelity Bank Plc. began operations in 1988, as a Merchant Bank. In 1999, it converted to a Commercial Bank and became a Universal Bank in February 2001.

The Bank has a wide reach across all channels of distribution including 250 business offices and a robust digital banking platform. Focused on select niche Corporate Banking business segments as well as Micro, Small and Medium Enterprises (MSMEs), Fidelity Bank is rapidly implementing a digital based Retail Banking Strategy which has resulted in increased customer base and double-digit growth in Savings Deposits for 9 consecutive years. 56% of the Bank's customers are enrolled on the Bank's mobile/internet banking platform, while 90% of total customer transactions are now done on its electronic banking channels.

Fidelity Bank is reputed for integrity and professionalism. It is also respected for the quality and stability of its Executive Management team that is focused on building and maintaining a virile and widely accepted brand to cater to the needs of its growing clientele.

In 2021, we received several awards and accolades including the Citibank Straight-Through Processing (STP) Excellence Award, with 2021 making it the 10th consecutive year of receiving this prestigous award for efficiency in international transactions with correspondent banks. In addition, your bank received the Business Day Awards for Fastest Growing Bank of the Year, and MSME and Entrepreneurship Financing Bank of the Year, as well as the Development Bank of Nigeria (DBN) Award for the Participating Financial Institution (PFI) with the highest disbursement in the DBN focused locations.



To make financial services easy and accessible to our customers.



Performance **Highlights**

Retail & Digital Banking Evolution



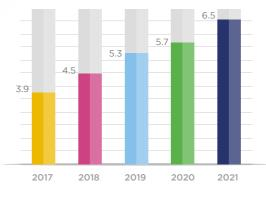
- Gross earnings up by 21.6% to N250.8 billion in 2021FY (2020FY: N206.2 billion)
- Cost to Income Ratio decreased to 64.9% in 2021FY from 65.1% in 2020FY
- PBT up by 35.7% to N38.1 billion in 2021FY (PAT came in at N35.6 billion)



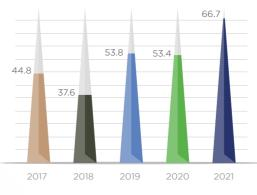
- Cost of Risk was down to 0.5% in 2021FY from 1.4% in 2020FY
- NPL Ratio came down to 2.9% in 2021FY from 3.8% in 2020FY
- Coverage Ratio was up to 147.8% in 2021FY from 127.3% in 2020FY



- Capital Adequacy Ratio of 20.1%, based on Basel II computation
- Liquidity Ratio of 40.4% compared to regulatory minimum of 30.0%
- Total Equity at N297.8 billion compared to N273.5 billion in 2020FY



Number of Customer Accounts (#'million)

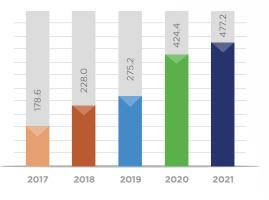


Retail Risk Assets (#'billion)



Number of Debit Cardholders (#'000)

10







Mobile/Internet Banking Customers (#'000) Mobile Banking 🔳 Internet Banking 🔳



Electronic Banking Penetration (%)

Notice of 34th Annual General Meeting

Notice is Hereby Given that the 34th Annual General Meeting of members of Fidelity Bank Plc will hold at the Africa-Asia Meeting Room, Eko Hotel & Suites, Plot 1415 Adetokunbo Ademola Street, Victoria Island, Lagos at 10:00 a.m. on May 5, 2022 to transact the following business:

Ordinary Business

- 1. To lay before the members, the Audited Financial Statements for the year ended December 31, 2021 and the Reports of the Directors, External Auditors and Audit Committee thereon.
- To declare a Dividend. 2.
- 3. To elect the following Directors who were appointed since the last Annual General Meeting:
- Mrs. Morohunke Adenike Bammeke, Independent Non-Executive Director. (i)
- Mr. Stanley Chiedoziem Amuchie, Executive Director. (ii)
- To re-elect the following Directors retiring by rotation: 4.
- Mr. Mustafa Chike-Obi, Non-Executive Director. (i)
- (ii) Alhaji Isa Inuwa, Independent Non-Executive Director.
- Engr. Henry Obih, Independent Non-Executive Director. (iii)
- To authorize the Directors to fix the remuneration of the External Auditors for 2022. 5.
- 6. To disclose the remuneration of the managers of the Company.
- To elect Members of the Statutory Audit Committee. 7.

Special Business

- To consider and if thought fit, pass the following resolutions as Ordinary Resolution: 8.
- 8.1 "That Non-Executive Directors' remuneration for the financial year ending December 31, 2022 and succeeding years until reviewed by the Company at an Annual General Meeting, be and is hereby fixed at N31,000,000.00 for each Non-Executive Director and N40,000,000.00 for the Chairman of the Board of Directors".
- 8.2 "That pursuant to Article 9 of the Articles of Association of the Company, the Board of Directors be and is hereby authorised to take all steps to ensure the Company's compliance with the provisions of Section 124 of the Companies and Allied Matters Act, 2020 and the Companies Regulations 2021 in respect of the unissued shares in the share capital of the Company including but not limited to cancellation of the unissued shares".
- 8.3 "That the Board of Directors be and is hereby authorized to take all steps to ensure that the Memorandum and Articles of Association of the Company are altered to comply with Resolution 8.2 above including replacing the provisions on authorized share capital with the issued share capital of the Company".
- 8.4 "That the Board of Directors be and is hereby authorised to undertake as it deems appropriate and in accordance with applicable laws, any actions, business combinations or transactions, including but not limited to investment, acquisition, restructuring, capital raising, expansion or business arrangement required to secure a competitive advantage for the Company".

- 8.5 "That the Board of Directors be and is hereby authorized to appoint such professional
- 8.6 "That the Board of Directors be and is hereby authorized to enter into any agreements, to giving effect to the above resolutions".
- 8.7 "That The Board of Directors be and is hereby authorized to take all actions that are regulatory authorities".

Proxy

A member entitled to attend and vote at the 34th Annual General Meeting (AGM) may appoint a Proxy to attend and vote in his/her/its stead. A Proxy need not be a member of the Company. A blank proxy form is attached to the Annual Report and can be downloaded from the Bank's website at www.fidelitvbank.ng

To be valid, the completed and duly stamped proxy form should be emailed to info@ firstregistrarsnigeria.com or deposited at the office of the Registrar, First Registrars & Investor Services Limited, Plot 2, Abebe Village Road, Iganmu, Lagos, not later than 48 hours before the time fixed for the meeting.

Dated the 12th day of April, 2022 By Order Of The Board

Ezinwa Unuigboje Company Secretary FRC/2014/NBA/0000008909 No. 2 Kofo Abayomi Street Victoria Island, Lagos State.

parties, consultants or advisers as may be required, and to perform all acts and do all things that may be necessary for or incidental to giving effect to the above resolutions".

assurances, notices or deeds and execute any document necessary for and/or incidental

incidental to and required for giving effect to the above resolutions, on such terms, conditions and dates as may be determined by the Board of Directors to be appropriate and in the Company's best interest, including compliance with the directives of the



Notes

Compliance with Covid-19 Related Guidelines (A)

Fidelity Bank Plc, as a responsible corporate citizen, is aware of the unique challenges posed by the COVID-19 pandemic and mindful of the need for all to take action to check the spread of the virus. To this end, the Bank activated its internal COVID-19 Response Plan in March 2020 and continues to implement the safety measures recommended by the Government and health authorities.

Additional information on the Bank's COVID-19 response plan can be obtained from the Directors Report in the Annual Report. Similar measures will be deployed to ensure the wellbeing of persons attending the AGM, including use of sanitisers, face masks and social distancing.

Attendance By Proxy (B)

To ensure the safe conduct of the AGM, the meeting will be convened and conducted in compliance with guidelines issued by the Government, the Corporate Affairs Commission (CAC) and health authorities to curb the spread of COVID-19, particularly extant regulations on limitations on public gatherings and the holding of Annual General Meetings by proxy.

Premised on the foregoing, Shareholders are hereby notified that attendance at the AGM shall only be by proxy and shall be limited to the maximum of 50 persons permitted under the Corona Virus (COVID-19) Health Protection Regulations of 2021.

The Company has made adequate arrangements to bear the cost of stamp duties on all instruments of proxy that are submitted to the Registrars within the stipulated time. In line with the CAC's Guidelines on holding AGMs by proxy, Shareholders are required to appoint a proxy of their choice from the proposed proxies below:

Sn	Name Of Proxy	Designation
1	Mr. Mustafa Chike-Obi	Chairman
2	Mrs. Nneka C. Onyeali-Ikpe	Managing Director/Chief Executive Officer
3	Alhaji Isa Mohammed Inuwa	Independent Non-Executive Director
4	Sir Sunny Nwosu	Shareholder
5	Chief Timothy Adesiyan	Shareholder
6	Mrs. Adebisi Bakare	Shareholder
7	Mrs. Esther Augustine	Shareholder
8	Pst. Alex Adio	Shareholder
9	Mr. Nornah Awoh	Shareholder
10	Mr. Gbenga Idowu	Shareholder
11	Mr. Boniface Okezie	Shareholder
12	Dr. Umar Faruk	Shareholder

Dividend (C)

If the proposed dividend of 35 kobo per Ordinary Share is approved, dividend will be paid (net of withholding tax at the applicable tax rate) on May 5, 2022 to all Shareholders whose names appear in the Register of Members at the close of business on April 22, 2022. Shareholders who have completed the e-Dividend mandate will receive direct credit of the dividend to their bank accounts on May 5, 2022.

Closure of Register of Members (D)

The Register of Members and Transfer Books of the Company will be closed from April 25-29, 2022 (both days inclusive) to enable the Registrar prepare for dividend payment.

(E) Statutory Audit Committee

Section 404 (5) of the Companies and Allied Matters Act 2020 provides that all the members of the Audit Committee shall be financially literate and at least one (1) member shall be a member of a professional accounting body in Nigeria established by an Act of the National Assembly. The Code of Corporate Governance issued by the Financial Reporting Council of Nigeria also provides that members of the Audit Committee should be financially literate and able to read and interpret financial statements. Consequently, a detailed curriculum vitae affirming the nominee's qualifications should be submitted with each nomination.

In accordance with Section 404(6) of the Companies and Allied Matters Act, 2020, a Shareholder may nominate another Shareholder for election to the Audit Committee by giving notice in writing of such nomination to the Company Secretary at least twenty-one (21) days before the Annual General Meeting.

Unclaimed Dividend Warrants and Share Certificates (F)

Some share certificates were returned to the Registrars as unclaimed, while some dividend warrants are yet to be presented for payment or returned for revalidation. Affected Shareholders are advised to contact the Registrar, First Registrars & Investor Services Limited www.firstregistrarsnigeria.com

E-Dividend (G)

Notice is hereby given to all Shareholders who are yet to mandate their dividends to their bank accounts to kindly update their records by completing the e-dividend mandate form and submitting same to the Registrars, as dividends will be credited electronically to Shareholders' accounts as directed by the Securities and Exchange Commission.

Detachable application forms for e-dividend mandate, change of address and unclaimed certificates are attached to the Annual Report for the convenience of all shareholders. The forms can also be downloaded from the Company's website at www.fidelitybank.ng or from the Registrar's website at www.firstregistrarsnigeria.com

The completed forms should be returned to First Registrars & Investor Services Limited, Plot 2, Abebe Village Road, Iganmu, Lagos, or to the nearest branch of Fidelity Bank Plc.

(H) Election and Re-Election of Directors:

(i). Election of Directors:

- (a). Mrs. Morohunke Adenike Bammeke was appointed as an Independent Non-Executive Director on August 5, 2021. Her appointment was approved by the Central Bank of Nigeria on November 18, 2021.
- (b). **Mr. Stanley Chiedoziem Amuchie** was appointed as an Executive Director on December 20, 2021. His appointment was approved by the Central Bank of Nigeria on January 27, 2022.

(ii). Re-election of Directors

In accordance with the provisions of Article 95(1)(a) of the Articles of Association of the Company, the Non-Executive Directors to retire by rotation at the 34th Annual General Meeting are **Mr. Mustafa Chike-Obi, Alhaji Isa Inuwa** and **Engr. Henry Obih**. The retiring Directors, being eligible, have offered themselves for re-election.

The profile of all the Directors including the Directors for election/re-election is in the Annual Report and on the Company's website **www.fidelitybank.ng**

(I) Right of Securities Holders to Ask Questions

Securities holders have the right to ask questions at the Annual General Meeting and may also submit written questions to the Company prior to the meeting. Such questions should be sent by electronic mail to **info.investor@fidelitybank.ng** or addressed to the Company Secretary and delivered to The Company Secretariat, Fidelity Bank Plc, Block B, No. 2 Kofo Abayomi Street, Victoria Island, Lagos on or before April 21, 2022.

(J) Live streaming of the Annual General Meeting:

The 34th Annual General Meeting will be streamed live online on the Bank's website and social media platforms, to enable Shareholders and Stakeholders who will not be attending the meeting physically, to follow the event and be part of the proceedings. The link for the live streaming will be made available on the Company and the Registrars' websites.

(K) E-Annual Report

The electronic version of this notice as well as the annual report (e-annual report for 2021 financial year can be downloaded from the Company's website **www.fidelitybank.ng**. The e-annual report will be emailed to all Shareholders who have provided their email addresses to the Registrars. Shareholders who wish to receive the e-annual report are kindly requested to send an email to **info.investor@fidelitybank.ng** or **info@firstregistrarsnigeria.com**.

(L) Website

A copy of this Notice and other information relating to the meeting can be found at **www.fidelitybank.ng**.



"

PBT increased by 35.7% from N28.05 Billion in the 2020 Financial year to N38.07 Billion in the review period. Deposits grew by 19.2% to close at N2.02 Trillion. Risk Assets rose by 25.1% to close at N1.66 Trillion and Total Assets by 19.3% to N3.29 Trillion.

It is important to note that this is the best set of results in our corporate history.

"

Chairman's Statement

Review of the Financial Year

On the fiscal side, the Government, borrowed extensively to fund its infrastructure renewal My fellow shareholders, I welcome you with drive. According to data released by the great pleasure to the 34th Annual General Debt Management Office (DMO), total Meeting of our great institution. public debt rose by about 15.5% from N32.9 Trillion in 2020 to N38.0 Trillion in the review The last fiscal year was a period of period.

consolidation and growth in our Bank. Despite the challenges in the operating The Gross Domestic Product grew by 0.51%, environment, we were resolute in the 5.01%, 4.03% and 3.98% consecutively per execution of our strategy. We paid particular guarter in 2021. The annual GDP growth of attention to optimizing our balance sheet 3.40% represents Nigeria's best economic and strengthening our risk management performance in seven years. It surpassed the structures. We aggressively pursued an Nation's target of 3.00%, the World Bank automation framework to increase digital forecast of 2.50% and the IMF's projection footprints and migrate more customers to of 2.70%. electronic platforms.

These initiatives drove the achievement of our performance objectives. PBT increased by 35.7% from N28.05 Billion in the 2020 Financial year to N38.07 Billion in the review period. Deposits grew by 19.2% to close at N2.02 Trillion. Risk Assets rose by 25.1% to close at N1.66 Trillion and Total Assets by 19.3% to N3.29 Trillion.

It is important to note that this is the best set of results in our corporate history.

Review of the Domestic Economy

The economic sectors that were vulnerable to the effects of the pandemic started the year with cautious optimism. Although the sting of COVID-19 has been removed, the discovery of different variants of the disease led to fears of a fresh round of border closures. However, by the end of Q2, economic activities were back to pre-COVID 19 levels.

In Nigeria, CBN supported recovery efforts the sharp decline in capital importation and through the implementation of the Economic other factors. Capital importation into the Sustainability Plan (ESP) and by granting country declined to \$6.7 Billion in 2021 from different levels of forbearance to businesses \$9.8 Billion in 2020 and \$24 Billion in 2019. operating in critical economic sectors. The Monetary Policy Committee (MPC) kept the Near Term Outlook policy rate and other parameters constant, The prognosis for the Nigerian Economy to support credit flow to the real sector and in 2022 is positive but there are strong stimulate output. headwinds.

Mustafa Chike-Obi

Chairman, Fideliny Bank Plc.

Growth in the oil sector was limited by oil theft and vandalisation of pipelines. The average crude production in the review period was 1.56mpd against a budgeted benchmark of 1.86mpbd. The diminished production levels as well as the current subsidy regime prevented the country from maximizing the benefits of the increase in oil prices. The average price of crude rose by 68.1% from \$43pb in 2020 to \$71pb in 2021.

Although the policy rate (11.50%) was unchanged throughout the year, the Nigerian Inter-Bank Offer Rates (NIBOR) for 180 days rose from an average of 1.07% in January to 15.46% in June closing at 11.26% at the end of the period. For the second consecutive year, the interest rate was lower than inflation. The average inflation rate in 2021 was 16.98%.

Despite the best efforts of the Regulators, the scarcity of foreign exchange was a sore point for businesses in the review period. The low accretion to our reserves was caused by

Businesses are expected to operate at full (a) Mrs. Morohunke Bammeke was appointed throttle following reduction of the effects of COVID 19 in most jurisdictions. Furthermore, the planned completion of key infrastructure renewal projects will positively impact GDP. However, the adverse security situation in (b) Mr. Stanley Chiedoziem Amuchie was the country might hinder economic growth.

The Monetary Policy Committee (MPC) will drive expansionary policies to stimulate economic growth while the CBN provides funding for critical economic sectors through its on-lending arrangement with Deposit Money Banks.

The price of crude is expected to remain high, topping the \$80 per barrel mark, but the current subsidy regime and the high cost of debt servicing will limit accretion to the external reserves.

In all, the 4.2% GDP growth target in the 2022 budget looks achievable.

Changes on the Board

The following changes occurred on the Board after the 33rd Annual General Meeting, which held on April 30, 2021.

Board Changes

- (i) Mr. Gbolahan Joshua, Executive Director, Chief Operations and Information Officer. Retired from the Board on June 11, 2021.
- (ii) Mr. Obaro Odeghe, Executive Director, Corporate Banking. Retired from the Board on December 21, 2021.

The Board uses this medium to express its sincere appreciation to Mr. Gbolahan Joshua and Mr. Obaro Odeghe for their meritorious service to the Bank during their tenure on the Board.

In compliance with the Bank's Board Succession Policy and the provisions of the Companies and Allied Matters Act 2020, the following Directors were appointed to the Board after the 33rd Annual General Meeting:

- as an Independent Non-Executive Director with effect from November 18, 2021.
- appointed as Executive Director, Chief Information and Operations Officer with effect from January 27, 2022.

The new Directors bring to the Board, multidimensional experience garnered across disciplines and jurisdictions as detailed in their profiles in the Annual Report. Both appointments have been approved by the Central Bank of Nigeria.

Looking forward

Going forward, our business will be driven by technology and innovation. We will optimize current processes through digitization and automation to allow for improved service quality. We will deploy predictive tools to enhance customer experience.

In recent times, there has been significant increase in migration of skilled manpower from Nigeria to more developed economies. Consequently, we will institutionalise remote working protocols to enable us attract and retain the best talents.

In a technology-driven environment, Risk Management is critical. We will continue to strengthen our Enterprise Risk Management capabilities to ensure the sustainability of our business. We will also continue to pay close attention to corporate governance and capital preservation.

On behalf of the Board, Management and staff, I thank you for your unwavering support and assure you that we will sustain the current performance trajectory.

Mustafa Chike-Obi Chairman, Fidelity Bank Plc.

A Head For Business And A Heart For People.

We are building global partnerships that support investment in Nigeria's and Africa's economy.

Let's talk today for tomorrow's business solutions.



RETAIL BANKING

MANAGED SMES

COMMERCIAL BANKING

RIVATE BANKING

Call 0700 3433 5489 true.serve@fidelitybank.ng Branch I ATM Contine I Instant Banking Pos C TrueServe



Fidelity Bank Plc FOLLOW US: 👔 🍞 🧰 💿 🕒 www.fidelitybank.ng

Introducing

er Fidelity

Fidelity

FOLLOW US 🛉 🅑 🗑 🕑

A unique initiative designed for every woman

- Access to Finance
- Capacity Building
- Entrepreneurship Support
- Health & Wellness

For more info, visit fidelitybank.ng/herfidelity

We Are Fidelity, We Keep Our Word

📵 '770# 😗 ATM 🔁 Cards 📼 MVISS 📵 Online 🛞 Paygate

true.serve@fidelitybank.ng



"

We started the year with the successful issuance of 10-year N41.2 billion corporate bonds on January 07, 2021 to shore up liquidity, support our growing Small and Medium Scale Enterprises (SME) customers and enhance our technology infrastructure. The transaction was a landmark achievement in the Nigerian domestic debt market and the largest corporate bond ever issued by any Nigerian bank.

"

CEO's Statement

Discussion on business operations and performance

Distinguished shareholders, ladies and gentlemen, it is with great pleasure that I welcome you to the 34th Annual General Meeting of Fidelity Bank Plc.

2021 was a year of recovery for most businesses and economies around the world, having surmounted the difficult business environment wrought by the COVID-19 pandemic, which challenged the resilience of government institutions and corporate entities in 2020.

In the Nigerian macroeconomic space, we witnessed some notable drawbacks including persistent high inflation driven by the hike in food prices and security related challenges in various parts of the country. On a brighter note, the Gross Domestic Product (GDP) improved in the last quarter of the year while oil prices closed at around \$100 per barrel translating to over 90 percent increase from the previous year.

Through it all, 2021 was the year we delivered Positive Impact on Diaspora Remittances". N38.1 billion in Profit Before Tax, the highest in the history of your bank. We also received The virtual event which had the Vice several awards and accolades including President of the Federal Republic of Nigeria the Citibank Straight-Through Processing represented by the Executive Secretary/ (STP) Excellence Award, making it the 10th CEO of Nigeria Investment Promotion consecutive year of receiving this prestigious Commission (NIPC), as well as the Governor award for efficiency in international of the CBN as speakers amongst others, transactions with correspondent banks. In took place in March 2021, with over 15,000 addition, your bank received the Business participants across several social media Day Awards for Fastest Growing Bank of platforms including YouTube and Zoom. the Year, and MSME and Entrepreneurship The maiden edition of the forum was Financing Bank of the Year, as well as the Development Bank of Nigeria (DBN) Award primarily focused on showcasing investment options available to Nigerians in diaspora, for the Participating Financial Institution (PFI) with the highest disbursement in the licensed channels for diaspora remittances and explaining the CBN's policies and DBN focused locations. incentives for growing FX receipts.

We started the year with the successful issuance of 10-year N41.2 billion corporate bonds on January 07, 2021 to shore up liquidity, support our growing Small and Medium Scale Enterprises (SME) customers and enhance our technology infrastructure. The transaction was a landmark achievement in the Nigerian domestic debt market and the

Nneka Onyeali-Ikpe

MD/CEO, Ficlelity Bank Pl

largest corporate bond ever issued by any Nigerian bank and generated keen interest amongst the key players in the financial services industry including pension fund administrators, high net worth individuals and insurance companies.

It also reaffirmed continued investors' confidence in our long-term aspirations, strong corporate governance and sound executive management team with a robust history of superior financial performance.

As the domestic and global economy improved during the year, we remained keenly focused on how best to serve our esteemed customers and continue to support the real sectors of the Nigerian economy through access to foreign currency liquidity.

We also actively participated in the Central Bank of Nigeria's (CBN) drive to attract diaspora investments into the country and boost foreign exchange inflows. In our quest to support the economy, your bank organized a global webinar with the theme, "The New CBN Policy, Implications and Positive Impact on Diaspora Remittances". The successes achieved in this area have market conditions and competing supply. made your Bank the official banker to some strategic associations in the diaspora including the Association of Nigerian physicians in the Americas (ANPA) and Egbe Omo Yoruba (Pan Yoruba Organization) amongst others. In addition, we currently partner with over twenty CBN licensed International Money Transfer Organisations (IMTO) from various parts of the world to ensure seamless remittances.

In September 2021, we re-launched our agency banking product under the brand name "AREA KONNECT". The new service runs on the robust CEVA platform and was deployed to power our strategic drive of bringing financial services from the banking halls to the neighbourhoods. Currently, we have over 20,000 agents strategically located in various parts of the country, thereby supporting the under-banked and unbanked in furtherance of the CBN's drive for financial inclusion.

Our strategy is to leverage on partnerships with super-agents, Mobile Money Operators and other aggregators to grow our agent network. Since the relaunch of our agency banking platform, we have processed over 566,907 transactions worth N9.3 billion.

In October 2021, we successfully returned to the international debt market with the issuance of US\$400 million 5-year 144a/ Reas Senior Unsecured Eurobonds. The notes were priced at an annual coupon rate of 7.625 percent following extensive investor engagements and positive market feedback during the deal roadshow.

The transaction was well-received by the investment community, as the order book rose to over \$700 million, allowing your bank to upscale its initial offer size to the desired US\$400 million, with settlement occurring on 28 October 2021. Our investors included some of the most active institutional buyers in the world, with healthy investor demand from the United Kingdom, Mainland Europe, United States, Asia, the Middle East and Africa, notwithstanding tight which represents a vote of confidence by international investors in your Bank.

In consolidating on our performance, we have expanded our non-oil exports, agribusiness financing, and customer footprints, which reinforces our commitment to the growth and development of the non-oil exports and agribusiness sectors of the economy.

We availed over N40 billion in new loans to these sectors, with a significant share deployed towards enhancing food processing capacity in rice and sesame oil milling. In addition to our already expansive footprint in rice milling over the years, our financing ensured a further increase in milling capacity by adding 420 metric tons per day to the national rice processing grid in 2021.

Our non-oil exports banking business was deepened by strategically pivoting some of our key import trade customers to export business, the resultant effect being the doubling of our non-oil export trade volume and foreign exchange receipts. This strategy helped to enhance the competitiveness of our general banking business, while providing foreign exchange liquidity to drive our import trade business.

It is worthy of note that the non-oil export sector is one of the key pillars of our growth initiatives, as it positively impacts other critical areas of our banking business. Recent industry policy pronouncements and initiatives on Africa Continental Free Trade Area (AfCFTA) within the continent confirm that we were on the right trajectory when we envisioned and steered the Bank's focus to stimulating non-oil exports as a strategic business initiative.

Expectedly, the export-trade space has become even more competitive. To sustain our edge in the market, we leveraged our thought leadership position to help businesses scale their management capacity through workshops, seminars, and tailored trainings. This has helped to differentiate your bank from the competition.

Financial Performance

The financial performance for the period reflects our persistent growth drive as we continue to work closely with our customers to ensure success despite the challenging times. It delights me to report that your bank sustained an upward performance trend from the beginning of 2021, which culminated in impressive double-digit growth in profit at the end of the financial year. The increase in profit was driven by 65.6 percent increase in fee and commission income. Though net interest income declined due to lower average yields on treasury bills and bonds, profit before tax grew by 35.7 percent to N38.1 billion from N28.1 billion in 2020 financial year.

Gross earnings increased by 21.6 percent to N250.8 billion on account of 60.3 percent growth in non-interest revenue to N47.2 billion from N29.5 billion in 2020. The growth in non-interest income reflects the significant increase in customer transactions resulting in 84.9 percent growth in trade income, 47.2 percent increase in electronic banking income, 45.5 percent increase in FX income and 48.1 percent growth in account maintenance charge.

Our digital banking products gained traction during the year driven by new initiatives in the retail lending segment and increased cross-selling of our digital banking products. We now have 56.0 percent of our customers enrolled on the mobile/internet banking products from 52.8 percent in 2020, while 90.0 percent of all customer-induced transactions are now done on digital platforms, with 27.5 percent of fee-based income coming from electronic banking products. In addition, the total value of our Nigerian Inter-bank Payment (NIP) transactions grew by 71.7 percent, with our market share improving to 5.0 percent.

Net Interest Margin came in at 4.7 percent from 6.3 percent in 2020, as average funding cost inched up with the gradual recovery of business activities while the yield on government securities remained low.

In absolute terms, Total interest income increased by N26.8 billion while total interest expense increased by N36.1 billion, leading to N9.2 billion decline in net interest income. Total customer deposits increased by 19.2 percent to N2,024.8 billion from N1,699.0 billion in 2020, driven by increased deposit mobilization across all deposit types including demand, savings and tenor deposits. We have consistently delivered double-digit growth figures in our savings deposits over the past 9 years with savings deposits accounting for 15.1 percent of our total funding base. During the year, local currency deposits increased by 16.0 percent to N1,625.6 billion while foreign currency deposits increased by 33.9 percent to \$941.3 million.

Net loans and advances increased by 25.1 percent to N1,658.4 billion from N1,326.1 billion in 2020. However, intervention fund facilities and the impact of the foreign exchange rate were responsible for 20.9 percent and 10.8 percent of the growth in our loan book respectively. Cost of Risk came in at 0.5 percent and the Non-Performing Loans (NPL) ratio dropped to 2.9 percent from 3.8 percent in 2020FY. Other regulatory ratios stood above the minimum requirement with Capital Adequacy Ratio (CAR) at 20.1 percent from 18.2 percent in 2020FY while Liquidity Ratio came in at 40.4 percent - above the regulatory threshold of 30 percent.

We have commenced the rendition of Basel III returns under the parallel implementation guideline (Basel II & III) as required by the CBN, in accordance with the internationally agreed set of measures developed by the Basel Committee on Banking Supervision. I am happy to report that your bank remains well capitalized and our Basel III CAR is well above the minimum threshold.

Looking Ahead

Today, Fidelity Bank is one of the bestmanaged commercial banks in the country and is currently ranked the 6th largest bank in the Nigerian banking industry with a

key indices.

Our aspiration is to grow your bank's market share to at least 7.5 percent across key • Digital Transformation - to ensure endindices as it evolves into a global financial services brand by driving expansion in new business segments within and beyond the shores of Nigeria.

These aspirations will be anchored on the following strategic pillars;

- Workforce transformation to create a future-ready institution supported by a high performing, empowered and diversified workforce where all employees enjoy equal job opportunities regardless of their gender or background.
- Brand refresh to increase top of mind • awareness of the Fidelity brand by external and internal stakeholders.
- Service Excellence to build brand loyalty through personalized and seamless customer experience delivery.
- Performance Discipline to ensure strong fundamentals, asset quality and strategic cost management.

market share of above 5.0 percent across • Innovation - to inspire change throughout the bank by harnessing new ideas to address our customers' needs.

- to-end digitization across our business.
- Accelerated growth drive increased market penetration and business diversification.

On behalf of the Board and my colleagues, I would like to thank our shareholders for their unwavering confidence in our stewardship. My special appreciation goes to our customers for their patronage and loyalty, and to our staff, our greatest assets, for sharing our vision.

We remain committed to taking your bank to greater heights.

Nneka Onyeali-Ikpe Managing Director/Chief Executive Officer, Fidelity Bank Plc.



"


A detailed presentation of all Directors' profiles accompanied with report on the affairs of Fidelity Bank Plc (the Bank), together with the financial statements and External Auditors report for the year ended 31 December 2021

"























Names of Board Members by rows (from left to right)

First row

Mustafa Chike-Obi, Nneka Onyeali-Ikpe, Ken Opara, Morohunke Bammeke, Stanley Amuchie, Hassan Imam

Second row

Kings Akuma, Isa Mohammed Inuwa, Henry Obih, Kevin Ugwuoke, Chidi Agbapu, Ezinwa Unuigboje (Company Secretary)

Third row

Amaka Onwughalu, Nelson Nweke, Chinedu Okeke





Mustafa Chike-Obi Chairman Nneka Onyeali-Ikpe Managing Director/CEO

Mustafa Chike-Obi is the Executive Vice Chairman at Alpha African Advisory. He has over 41 years of experience in investment banking and the financial services sector, working with reputable global investment banking and asset management firms. He provides overall leadership at Alpha African Advisory and has direct oversight of the capital raising division.

Prior to joining Alpha African Advisory, he was the inaugural Chief Executive Officer of Asset Management Corporation of Nigeria (AMCON), a Federal Government backed institution, established to resolve the problem of non-performing loan assets of Nigerian banks after the 2008 global financial crisis.

He started his Nigerian Banking career with Chase Merchant Bank from 1980 – 1982 as Head of Treasury Department and was Founding President at Madison Advisors, a financial services advisory and consulting firm at New Jersey, specializing in hedge funds and private equity investment advice.

He also served as Managing Director, Fixed Income at Shoreline Group and held senior positions at Goldman Sachs, Bear Stearns and Guggenheim Partners in the United States amongst others, where he acquired a broad knowledge base in capital market operations in mature and emerging markets, including the development and marketing of fixed income securities products to institutional investors. His vast experience includes serving as Chairman of the Public Securities Association Trading Practice Committee of the National Association of Securities Dealers, overseeing mortgage backed securities.

Mustafa was educated at the University of Lagos and Stanford University School of Business where he obtained a Bachelor's degree in Mathematics (First Class Honours) and Master's in Business Administration (MBA) respectively.

He joined the Board of Fidelity Bank Plc in August 2020.

Mrs. Nneka Onyeali-Ikpe assumed office as Managing Director/CEO of Fidelity Bank on January 1, 2021 and has been an integral part of the transformation team at the Bank in the last seven years. She was formerly Executive Director, Lagos and South-West, overseeing the Bank's business in the seven States that make up the South West Directorate of the Bank. She led the transformation of the Directorate to profitability and sustained its impressive year-on-year growth, across key performance metrics, including contributing over 28% of the Bank's PBT, Deposits and Loans prior to her appointment as MD/CEO.

Nneka has over 31 years of experience across various banks including Standard Chartered Bank Plc, Zenith Bank Plc and Citizens International Bank Limited, where she held management and leadership positions in Legal, Treasury, Investment Banking, Retail/ Commercial Banking and Corporate Banking, in addition to serving as an Executive Director on the Board of Enterprise Bank Plc.

Nneka has been involved in the structuring of complex transactions in various sectors including Oil & Gas; Manufacturing, Aviation, Real Estate and Export. As an Executive Director at Enterprise Bank Plc, she received formal commendation from the Asset Management Corporation of Nigeria (AMCON) as a member of the management team that successfully turned around Enterprise Bank Plc.

Nneka holds Bachelor of Laws (LLB) and Master of Laws (LLM) degrees from the University of Nigeria, Nsukka and Kings College, London, respectively. She has attended executive training programs at Harvard Business School, The Wharton School University of Pennsylvania, INSEAD School of Business, Chicago Booth School of Business, London Business School and IMD amongst others. She is currently undergoing a Diploma programme in Organizational Leadership at Said Business School, Oxford University, UK. She is an Honorary Senior Member (HCIB) of The Chartered Institute of Bankers of Nigeria.



Hassan Imam Executive Director

Hassan Imam was appointed Executive Director, North Directorate of Fidelity Bank in January 2020. He previously served as General Manager, Regional Bank Head – Abuja and is currently responsible for the Commercial, SME, Consumer and Public Sector business of Fidelity Bank in the Northern Region of Nigeria comprising 19 States and Abuja.

He joined the former FSB International Bank Plc in April 1998 before its merger with Fidelity Bank in 2005 and served the Bank in various leadership capacities, before his appointment to the Board.

Hassan holds a Bachelor's Degree in Economics from Usman Danfodio University, Sokoto. He also holds two Master of Science degrees in Treasury Management and Banking and Finance, from Bayero University Kano, and a Masters in Business Administration from the Business School Netherland. He is an alumni of the Lagos Business School, Pan Atlantic University, Senior Management Program (SMP 31, 2007). He has attended a number of executive training and banking specific programs in leading educational and professional institutions including Wharton, I.E.S.E, SAID and Harvard Business Schools.

He has over 25 years of experience across various areas of banking including, Treasury, Consumer Banking, Credit, Risk Management and Corporate Banking. Hassan is a Fellow of the Institute of Credit Administration and Honorary Senior Member of the Chartered Institute of Bankers of Nigeria. He is also an Associate Member, Chartered Public Accountants.



Kevin Ugwuoke Executive Director

Kevin Ugwuoke joined Fidelity Bank in 2015 as General Manager, Chief Risk Officer. He was appointed to the Board in July 2020 and is the Executive Director Risk Management/Chief Risk Officer of the Bank.

He is currently responsible for Enterprise Risk Management including Credit Risk Management, Credit Strategy and Policy, Risk Measurement, IT Risk Management, Market Risk Management and Operational Risk Management.

He has over 31 years of banking experience across various banks namely Citi Bank, Access Bank Plc, United Bank for Africa Plc and Mainstreet Bank Limited, where he worked in various capacities in Banking Operations, Commercial Banking, Corporate Banking and Risk Management. Over the period, he was also Chief Risk Officer of United Bank for Africa Plc and Mainstreet Bank Limited.

Kevin holds a Bachelor's degree (First Class) in Civil Engineering from the University of Nigeria, Nsukka. He also holds a Post Graduate Diploma in Management from Edinburgh Business School of Herriot-Watt University.

He has attended several executive trainings at worldclass institutions, including Wharton and Harvard Business School. He is an Honorary Senior Member of the Chartered Institute of Bankers of Nigeria.

Directors' Profiles





Ken Opara Executive Director

Dr. Ken Opara joined the Board on January 1, 2021 as Executive Director Lagos & South West Directorate. Prior to his appointment, Dr. Opara served as General Manager/Regional Bank Head, Ikeja Region. He has over 30 years' experience in banking and worked at various financial institutions including legacy Omega Bank Plc, Equatorial Trust Bank Plc and Manny Bank Plc, before joining Fidelity Bank Plc in 2006, following its merger with Manny Bank Plc.

He has core-banking experience in diverse areas of banking including Credit, Treasury, Retail, Consumer and Commercial Banking, International Operations and Corporate Banking and has held senior management positions in the industry including Divisional Head, Managed SMEs, Multilateral Agencies & Trade Missions; Division Head, SMEs, Electronic & Consumer Banking; Head, Private & Consumer Banking, Head, Affinity Banking & Corporate Consumer Banking; and Head Consumer & Commercial Banking.

Dr. Opara has attended executive management programs at Harvard Business School, Kellogg School of Management, Wharton, INSEAD and Lagos Business School amongst others. He is a Fellow of the Chartered Institute of Bankers of Nigeria (CIBN) and an active member of the Institute's Governing Council, where he currently serves as 1st Vice President, having previously served as 2nd Vice President and National Treasurer of the Institute.

He holds a Bachelor of Science (B.Sc.) degree in Finance and Master of Business Administration (MBA) from the University of Nigeria, Nsukka and a Ph.D. in Credit Management from International University of Panama.

Dr. Opara was recently elected as President and Chairman of Council of the Chartered Institute of Bankers of Nigeria (CIBN) and will assume office formally on May 21, 2022.

Stanley Amuchie is the Executive Director/Chief Operations and Information Officer. He joined the Board of Fidelity Bank in January 2022 with impressive multi-functional work experience spanning banking, audit, risk management, corporate governance, quality control, operations and information technology, strategy, financial control, business and financial advisory, accounting, general management, business development and consulting, with over 23 years of experience in the banking and financial services industry.

Stanley Amuchie

Executive Director

Stanley commenced his professional career in September 1995 at Arthur Andersen (now KPMG Professional Services) where he served until February 2000, when he joined Zenith Bank Plc. He enjoyed a sterling career spanning over 18 years at Zenith Bank Plc which culminated in his appointment as Group Chief Financial Officer in July 2015 and Group Zonal Head in June 2018, a position he held until his exit in October 2018. While at Zenith Bank, Stanley also served as a Non-Executive Director on the Boards of Zenith Trustees Limited, Zenith Bureau De Change Limited and Zenith Nominees Limited and was Chairman of the Board of Directors of Zenith Securities Limited.

Between April 2019 and February 2021, Stanley was Chief Technical Consultant at Mint Financial Technologies Limited (now Mintyn Bank, a digital bank). He was appointed as a Technical Consultant to Fidelity Bank Plc in March 2021, a position he held until his appointment to the Board as an Executive Director.

Stanley holds a Bachelor of Science Degree (First Class Honours) in Industrial Chemistry from the University of Benin, where he graduated as the Best Student in Industrial Chemistry. He obtained a Master of Science Degree in Corporate Governance from Leeds Metropolitan University (now Leeds Beckett University) United Kingdom in 2014. He has attended several leadership and executive development programmes at world-class business schools including INSEAD France, Harvard Business School and Lagos Business School. He is a Fellow of the Institute of Chartered Accountants of Nigeria (ICAN) and Honorary Senior Member of the Chartered Institute of Bankers of Nigeria (CIBN).



Kings C. Akuma Non-Executive Director

Pst. Kings C. Akuma is the Managing Director/Chief Executive of Akvidson Engineering & Construction Limited and Hedo-Bec Engineering and Construction Company Limited, both frontline engineering companies in the oil and gas services sector. Prior to joining Akvidson, Akuma headed the Non-Oil & Gas business of ALCON Nigeria Limited, a major player in the oil, gas and power sector and before then, was the Managing Director of Hammakopp Consortium Limited, an affiliate of Nestoil Group Plc.

He holds a B.Sc. in Accounting from the University of Nigeria, Nsukka and a Master's in Business Administration from the University of Lagos.

Akuma is a Fellow of both the Institute of Chartered Accountants of Nigeria, and the Chartered Institute of Taxation of Nigeria, and is regarded by his peers and contemporaries as a thoroughbred strategic change management specialist with core competence in organisational structure and financial due diligence review.

He coordinated comprehensive financial due diligence on several banks and has over three decades of indepth understanding of banking/finance operations, consulting, manufacturing, oil & gas, due diligence and forensic accounting. Pst. Akuma is a Member of the Institute of Chartered Mediators and Conciliators, as well as a Fellow of the Institute of Credit Administration. He joined the Board of Fidelity Bank in November 2016.



Chidi Agbapu Non-Executive Director

Mr. Chidi Agbapu holds a B.Sc. in Economics from the University of Nigeria, Nsukka and a Masters in Banking and Finance from the University of Lagos. He is an alumni of the Lagos Business School (Advanced Management Program, AMP 14, 2000).

He is a fellow of the Chartered Institute of Stockbrokers and has extensive experience in capital market operations spanning over thirty years. He served as Chief Dealer/Analyst in various capital market firms including Equator Finance & Securities Limited and Prominent Securities Limited. He is currently the Co-CEO/Managing Director of Planet Capital Limited, product of a merger between Strategy & Arbitrage Limited and Emerging Capital Limited, both members of Nigerian Exchange Group. Agbapu was a Founding Partner/Managing Director of Emerging Capital Limited from 2004 to 2010.

Agbapu currently serves on the Boards of various companies including NGX Group Plc (the holding company of the Nigerian Exchange Group), and MTI Limited, Accra, Ghana. He served as a Director of Bendel Feeds and Flour Mills Plc and Central Securities Clearing System (CSCS) Limited for seven (7) years.

He has attended various courses on Governance, Leadership and Strategy at Wharton School of Pennsylvania and the Stock Exchanges of Thailand, New York and Kuwait. Until his appointment as a Non-Executive Director of the Bank, Chidi Agbapu was Chairman of the Statutory Audit Committee of Fidelity Bank Plc. He joined the Board in September 2018.



Isa Mohammed Inuwa Independent Non-Executive Director

Alhaji Isa Inuwa has multi-industry work experience spanning over 35 years in the banking and oil and gas industries, with a significant portion of time spent in executive and strategic roles covering management, finance, strategy, corporate services, compliance, audit and Information Technology.

He statutorily retired in June 2019 as Chief Operating Officer/Group Executive Director, Corporate Services at the Nigerian National Petroleum Corporation (NNPC) where he worked for over a decade. He was recruited under a Business Transformation Programme at NNPC in 2005 and served in various roles as General Manager, Budget and Projects, General Manager, Finance, NAPIMS and Group General Manager, Corporate Audit. While at NNPC he was seconded to Nigeria Liquefied Natural Gas Limited (NLNG) in 2016 as Deputy Managing Director. As the DMD of NLNG. he served on the board of NLNG and its subsidiaries including Bonny Gas Transport Limited (BGTL) and NLNG Ship Management Limited (NSML). He was at various times a Member of the Governing Council of the Nigerian Content Development and Management Board (NCDMB), the Petroleum Training Institute, Chairman of Nigerian Pipelines and Products Storage Company Limited (NPSC) and Alternate Chairman of NNPC LNG Limited, amongst others.

In the financial services industry, his experience spans Commercial Banking, Merchant Banking and Development Finance, with requisite knowledge and experience in retail and commercial banking, operations, international trade finance, agricultural finance, treasury and corporate banking. He started out as a banker with Union Bank of Nigeria Plc where he did his mandatory National Youth Service programme and worked at the defunct Bank for Credit and Commerce International (BCCI) and International Merchant Bank (IMB). Inuwa rose to the pinnacle of the banking profession with his appointment as Managing Director, Intercity Bank Plc, in 1991.

Upon leaving Intercity Bank, he worked briefly as a self-employed financial consultant, providing research and advisory services in project finance, process reengineering, strategy development and public policy impact analysis, before being appointed through a formal selection process, as Executive Director, Operations, Bank of Agriculture (BoA) in 2005.

Alhaji Isa Inuwa has an active community and public service life. He was a member of the Presidential Committee on the management of the Excess Crude Account and a Member of the Bureau of Public Enterprises Committee on Reconciliation of Public Sector Debt.

He is an active fund raiser for several orphanages and Trustee of two Non-Governmental Organisations (NGOs); 'Children with Special Needs', an NGO on Autism and 'Asma'u Usman Memorial Foundation', an NGO that is involved in economic empowerment, education and poverty alleviation. Born in Kano, Inuwa was educated at Ahmadu Bello University, Zaria and Stirling University, Scotland where he obtained BSc Accounting and MSc Accounting & Finance degrees respectively. Married with children and grandchildren, he has attended several courses and executive management programmes at Wharton, Oxford University, Euromoney, INSEAD, IMD and other high profile global institutions.

He joined the Board in January 2020.



Henry Obih Independent Non-Executive Director

Engr. Henry Obih was the Group Executive Director/ Chief Operating Officer (GED/COO), Downstream, Nigerian National Petroleum Corporation (NNPC) until his retirement in 2019 and was subsequently appointed to the Board of Nigeria Liquefied Natural Gas Limited (NLNG) in July 2020. He was appointed to the Board of NNPC Limited in January 2022.

He joined the Board of Fidelity Bank with significant cross-functional work experience and exposure spanning over three (3) decades, across different climes including Africa, Europe, Asia and the Americas. He has extensive experience in project and performance management, manufacturing and operations management, sales and marketing, strategy and business planning/analysis, business development/re-engineering, general management, corporate governance and risk management.

Prior to joining NNPC as GED/COO in 2016, Engr. Obih had a stellar 22-year career at Mobil Oil Nigeria (ExxonMobil Nigeria Downstream) and held several high-profile positions in the company including Executive Director, Retail and Executive Director, Operations, Customer Service and Logistics.

His recent leadership roles include board positions at Nigeria Gas Marketing Company Limited, Pipelines and

- Products Marketing Company Limited, NNPC Retail Limited, NIDAS Marine Limited (a subsidiary of NNPC in joint venture with Daewoo Industries South Korea), NIKORMA Limited (a subsidiary of NNPC in joint venture with Hyundai Heavy Industries South Korea) and Duke Oil Company Inc.
- Engr. Obih holds a Bachelor's degree in Mechanical Engineering from the University of Nigeria, Nsukka (UNN) and an MBA in Financial Management from University of Bradford, Yorkshire, England.
- His professional affiliations include membership of the Institute of Directors; Society for Corporate Governance; Council for the Regulation of Engineering in Nigeria (COREN); Nigerian Institute of Mechanical Engineers; Institute of Credit Administration and Fellowship of the Nigerian Society of Engineers.
- He has attended executive programs in leadership, strategy, finance, corporate governance, and business management at some of the world's leading institutions including Columbia Business School, New York, Massachusetts Institute of Technology (MIT), IMD Lausanne, Switzerland, London Business School and Lagos Business School, Nigeria.
- He joined the Board in September 2020.



Directors' Profiles





Amaka Onwughalu Non-Executive Director

Mrs. Amaka Onwughalu has over 30 years' banking experience including over 10 years in Executive Management positions at various financial institutions, with proven expertise across diverse segments including Commercial Banking, Retail Banking, Treasury Management, Banking Operations and Corporate Banking. She was the former Group Managing Director of legacy Mainstreet Bank Limited where she led the successful integration with Skye Bank Plc where she served as Deputy Managing Director until her retirement in July 2016.

She is currently the Chief Executive Officer of Blueshield Financial Services Limited and holds a BSc Degree in Economics from the University of Buckingham, an MSc Degree in Corporate Governance from Leeds Metropolitan University, United Kingdom and an MBA from the University of Port Harcourt, Nigeria. She gained further exposure and training at the Executive Business School, INSEAD, France; IMD Business School, Lausanne, Switzerland; Judge Business School, University of Cambridge; and Columbia Business School, USA.

Mrs. Onwughalu is a Senior Fellow of the Institute of Internal Auditors of Nigeria; a Fellow of the Institute of Credit Administration (ICA); a Member of the Nigeria Institute of Management (NIM); an Honorary Member of the Chartered Institute of Bankers of Nigeria (CIBN); and Fellow of the Institute of Directors (IoD). She is passionate about mentoring the Girl Child and committed to supporting women entrepreneurs/ professionals to contribute their quota to stimulating economic development in Nigeria. She is a Paul Harris Fellow and recipient of various prestigious awards including the National Merit Award for Accountability and Transparency (NMAT), the Award of Excellence and Distinction for Financial Management (AEDFM) and the Vocational Service Award (VSA) from the Rotary Club, Enugu. She joined the Board in December 2020.

Nelson Nweke Non-Executive Director

Chief Nelson C. Nweke currently serves as the Managing Director of Neilville Nigeria Limited. He worked at Guinness Nigeria Plc before moving to First City Monument Bank Limited where he commenced his banking career. Thereafter, he joined legacy Intercontinental Bank Plc where he rose to the position of Executive Director.

His banking industry experience covers Corporate Services, Capital Markets (Stockbroking), Operations and Public Sector business.

He holds a B.Sc. in Political Science and a Masters in Industrial and Labour Relations, both from the University of Ibadan and has attended various executive development programmes at world class business schools including INSEAD, France, the University of Michigan School of Business Administration, IMD Lausanne, Switzerland and Harvard Business School amongst others.

Chief Nweke is an Associate of the Chartered Institute of Stockbrokers (CIS), Honorary Senior Member of the Chartered Institute of Bankers and member of the Chartered Institute of Personnel Management of Nigeria (CIPM).

Chief Nweke also served as a Non-Executive Director of Premium Pension Limited, member of the Governing Council of Anambra State Investment Promotion and Protection Agency and Independent Non-Executive Director of Berger Paints Plc. He joined the Board in December 2020.



Chinedu Okeke Non-Executive Director

Mr. Chinedu Eric Okeke is the Managing Director of Azura Power West Africa Limited, an infrastructure development and operating company with special focus on emerging markets in Africa, including Nigeria. He is a member of the Board of Trustees of the Association of Power Generation Companies. Prior to joining Azura in 2014, Mr. Okeke had a stellar career spanning over nineteen years in a succession of bluechip companies including Guinness Nigeria Plc, La Farge Plc, Schlumberger Oilfield Services, and General Electric (GE). His areas of interest and specialization across geographies (Nigeria, France, South Africa, Vietnam and Pakistan), includes Technology, Power, Corporate Strategy, Finance, Market Analysis and International Development.

Mr. Okeke has held executive and senior management positions in various climes, with direct responsibility for teams of diverse and multicultural professionals and demonstrated ability to develop and maintain strategic client relationships and deliver quality results under complex conditions. He holds a B.Eng. Degree in Electronic Engineering from the University of Nigeria, Nsukka (UNN) and an MBA from Imperial College, London.

He has attended executive training programmes at various premier institutions including Gordon Institute of Business Science, South Africa; INSEAD, France; Graduate School of Business, Stanford, USA; College of Management, Georgia Institute of Technology, USA and GE John F. Welch Leadership Development Centre, USA. He joined the Board in January 2021.



Morohunke Adenike Bammeke Independent Non-Executive Director

Mrs. Morohunke Bammeke joined the Board of Fidelity Bank Plc as an Independent Non-Executive Director with effect from November 18, 2021. She is the Managing Director of Cedar Capital Consult Limited and an Independent Non-Executive Director of Saro Agrosciences Limited where she chairs the Audit, Risk and Finance Committee.

She has over thirty-two (32) years' experience in the financial services industry including crossborder exposure with proven expertise in diverse segments covering Information Technology, Banking Operations, Strategy, Business Origination, Corporate and Commercial Banking, Business and Financial Advisory, Internal Audit, Accounting, Pension Fund Administration and General Management. She has held key leadership and management positions at notable institutions including GTBank Plc, GTBank UK Limited and First Bank of Nigeria Plc and was previously the Managing Director of GTBank UK Limited and Pensions Alliance Limited. She also served as an Independent Non-Executive Director of Palton Morgan Holdings Limited.

Mrs. Bammeke holds a Bachelor of Science degree (First Class) in Computer Science with Economics from the University of Ife, Nigeria (now Obafemi Awolowo University, Ile-Ife). She obtained a Master of Science degree in Management from London Business School, UK as a Sloan Research Fellow and British FCO Chevening Scholar.

She has attended leadership development programmes at world class institutions including INSEAD, France; IMD, Lausanne, Switzerland; IESE Business School, Spain and Harvard Business School, USA;.She is a Chartered Information Systems Auditor (CISA), Fellow of the Institute of Chartered Accountants of Nigeria (ICAN) and holds a Prince2 Practitioner Certification in Project Management.

felitybank.ng

Management Staff

As at 31 December, 2021

Executive Management

Nneka Onyeali-Ikpe Managing Director/Chief Executive Officer

Hassan Imam Executive Director, North

Kevin Ugwuoke Executive Director/Chief Risk Officer

Kenneth Opara Executive Director, Lagos & South West

General Managers

Victor Abejegah Chief Financial Officer

Adeboye Ogunmolade Chief Compliance Officer

Martins Izuogbe Regional Bank Head

Jude Monye Regional Bank Head

Abolore Solebo Divisional Head, Energy & Power

Frank Anumele Regional Bank Head

Chinwe Iloghalu Regional Bank Head

Lanre Showunmi Chief Digital Officer

Deputy General Managers

Richard Madiebo Regional Bank Head

Adeyinka Adebayo **Executive Technical Assistant** to the MD/CEO

Charles Nwachukwu Chief Human Resources Officer

Ezinwa Unuigboje Company Secretary

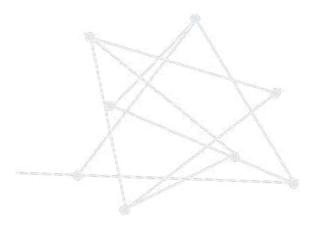
Adebayo Ogunbiyi **Divisional Head, Conglomerates**

Musa Tarimbuka Regional Bank Head

Mannir Ringim Regional Bank Head

Evi Kanu Regional Bank Head

Ndidi Dimanochie Divisional Head, Fast Moving Consumer Goods II



Assistant General Managers

Akintoye Babalola Treasurer

Bartholomew Okonkwo Chief Information Officer

Chetachi Ezenagu Regional Bank Head

Osita Ede Divisional Head, Product Development

Chiwetalu Nwatu Regional Bank Head

Damian Orizu Divisional Head, Remedial Assets

Chukwudi Egbuna Regional Bank Head

Chioma Nwankwo Divisional Bank Head, Private Banking

Henry Asiegbu **Divisional Head, Operations**

Nnenna Ubbaonu Divisional Head

Michael Nnaji Divisional Head, Corporate Service

Omobolaji Odubanjo Branch Leader

Mohammed Ahijo Regional Bank Head

Osaigbovo Omorogbe Divisional Head, Partnership & Ecosystem

Emmanuel Adukwu Regional Bank Head

40

Ovie Mukoro Regional Bank Head

Ugochi Osinigwe Chief Audit Executive

Paschal Nzeribe Regional Bank Head

Samuel Okeke Divisional Head, Fast Moving Consumer Goods 1

Obiajulu Okafor Regional Bank Head

Vanessa Mordi **Regional Bank Head**

Osato Omogiafo Chief Information System Officer

Cynthia Erigbuem Regional Bank Head

Nosa Orumwense Head Public Sector, South

Nwabueze Mbanaso **Regional Bank Head**

Adewale Mesioye **Regional Bank Head**

Sadi Zawiya **Regional Bank Head**

Kingsley Ohiri Divisional Head, Legal

Christopher Onyeneke Chief Technology Officer

Report Of The Directors

For The Year Ended 31 December 2021

The Directors are pleased to submit their report on the affairs of Fidelity Bank Plc (the Bank), together with the financial statements and External Auditors report for the year ended 31 December 2021.

1. Results

Highlights of the Bank's operating results for the year under review are as follows:

	2021	2020
	N'million	N'million
Profit before income tax	38,066	28,054
Income tax expense	(2,487)	(1,404)
Profit for the year	35,579	26,650
Earnings per share	123	92
Basic and Diluted (in Kobo)		51

2. Proposed Dividend

In respect of the 2021 financial year, the Board of Directors recommend a dividend of 35 kobo per Ordinary Share of 50 kobo each amounting to N10,136,904,922.20 for approval at the 34th Annual General Meeting.

If approved, dividend will be paid to Shareholders whose names appear on the Register of Members at the close of business on April 22, 2022. The proposed dividend is subject to Withholding Tax at the applicable tax rate.

3. Legal Form

The Bank was incorporated on 19 November 1987 as a private limited liability company in Nigeria. It obtained a merchant banking license on 31 December 1987 and commenced banking operations on 3 June 1988. The Bank converted to a commercial bank on 16 July 1999 and re-registered as a public limited company on 10 August 1999. The Bank's shares were listed on the floor of the Nigerian Stock Exchange (now Nigerian Exchange Group) on 17 May 2005.

4. Principal Business Activities

The principal activity of the Bank continues to be the provision of banking and other financial services to corporate and individual customers from its Headquarters in Lagos and 250 business offices. These services include retail banking, granting of loans and advances, equipment leasing, collection of deposits and money market activities.

5. Beneficial Ownership

The Bank's shares are held largely by Nigerian citizens and corporations.

6. Share Capital

The range of shareholding as at December 31, 2

Range	No. of Share holders	% of Share holders	Units	Units %
1 - 1,000	95,346	23.98	79,868,924	0.28
1,001 - 5,000	170,513	42.89	468,938,254	1.62
5,001 - 10,000	51,610	12.98	423,619,404	1.46
10,001 - 50,000	57,278	14.41	1,362,011,540	4.70
50,001 - 100,000	10,546	2.65	820,590,193	2.83
100,001 - 500,000	9,290	2.34	2,022,754,169	6.98
500,001 - 1,000,000	1,433	0.36	1,070,140,780	3.69
100,00,01 - 5,000,000	1,111	0.28	2,317,509,636	8.00
5,000,001 - 10,000,000	179	0.05	1,331,441,653	4.60
10,000,001 - 50,000,000	181	0.05	3,541,568,357	12.23
50,000,001 - 100,000,000	27	0.01	1,836,066,273	6.34
100,000,001 - 28,962,585,692	55	0.01	13,688,076,509	47.26
	397,569	100.00	28,962,585,692	100.00

Substantial Interest In Shares

The Bank's shares are widely held and according to the Register of Members, no single Shareholder held up to 5% of the issued share capital of the Bank during the year.

7. Changes on the Board and Directors' Interests

(a) Changes On The Board

The following changes occurred on the Board after the 33rd Annual General Meeting, which held on April 30, 2021:

- (i) Mr. Gbolahan Joshua, Executive Director, Chief Operations and Information Officer retired from the Board on June 11, 2021.
- (ii) Mr. Obaro Odeghe, Executive Director, Corporate Banking retired from the Board on December 21, 2021.

The Board uses this medium to express its sincere appreciation to Mr. Gbolahan Joshua and Mr. Obaro Odeghe for their meritorious service to the Bank during their tenure on the Board.

2021	is	as	fol	lows:

For The Year Ended 31 December 2021

In compliance with the Bank's Board Succession Policy and the provisions of the Companies and Allied Matters Act 2020, the following Directors were appointed to the Board after the 33rd Annual General Meeting:

- Mrs. Morohunke Bammeke was appointed as an Independent Non-Executive Director (a) with effect from November 18, 2021.
- Mr. Stanley Chiedoziem Amuchie was appointed as Executive Director, Chief (b) Information and Operations Officer with effect from January 27, 2022.

Both appointments have been approved by the Central Bank of Nigeria.

The profile of the Directors due for election at the 34th Annual General Meeting is contained in the Explanatory Notes to the 2021 financial year annual report and the Bank's website.

(b) Retirement By Rotation

In accordance with Article 95(1)(a) of the Articles of Association of the Bank which requires one-third (or the number closest to one-third) of the Non-Executive Directors to retire by rotation at each Annual General Meeting, the Directors due to retire by rotation at the 34th Annual General Meeting are Mr. Mustafa Chike-Obi, Alhaji Isa Inuwa and Engr. Henry Obih. Being eligible, they have offered themselves for re-election and will be presented for reelection at the 34th Annual General Meeting.

The profile of the Directors due for re-election is contained in the Explanatory Notes to the 2021 financial year annual report and the Bank's website.

(c) Directors And Their Interests

The Directors who held office during the year ended 31 December 2021 together with their interest in the issued share capital of the Bank as recorded in the Register of Directors' Shareholding and as notified by the Directors for the purpose of Sections 301 and 302 of the Companies and Allied Matters Act (CAMA), 2020 and the listing requirements of the Nigerian Exchange Group (NGX) are detailed below:

		As at December 31, 2021		As at December 31, 202	
Name Of Director		Direct	Indirect	Direct	Indirect
Mr. Mustafa Chike- Obi	Chairman, Non- Executive Director	32,516,294	-	32,516,294	-
Alhaji Isa Inuwa	Independent Non- Executive Director	Nil	-	Nil	-
Engr. Henry Obih	Independent Non- Executive Director	Nil	-	Nil	-
Pst. Kings C. Akuma	Non-Executive Director	1,149,675	-	1,149,675	-
Mr. Chidi Agbapu	Non-Executive Director	1,724,276	-	1,724,276	-
Chief Nelson C. Nweke	Non-Executive Director	44,974,358		Nil	-
Mr. Chinedu Okeke	Non-Executive Director	1,040,000		Nil	-
Mrs. Amaka Onwughalu	Non-Executive Director	4,404,700	-	Nil	-

Mrs. Morohunke Bammeke	Independent Non- Executive Director	-	-	-	-
Mrs. Nneka Onyeali- Ikpe	Managing Director/CEO	59,594,260	-	57,456,000	-
Mr. Hassan Imam	Executive Director	41,252,468	-	41,176,471	-
Mr. Kevin Ugwuoke	Executive Director	39,123,921	-	39,112,811	-
Dr. Ken Opara	Executive Director	32,192,832	-	Nil	-
Mr. Gbolahan Joshua*	Executive Director	-	-	49,800,000	-
Mr. Obaro Odeghe*	Executive Director	-	-	43,176,471	-

* Messrs. Gbolahan Joshua and Obaro Odeghe retired from the Board in 2021 as indicated in the preceding section.

(d) Directors' Interest In Contracts

The Directors' interests in related party transactions as stated in Note 38 to the financial statements were disclosed to the Board of Directors in compliance with Section 303 of the Companies and Allied Matters Act, 2020.

(e) Disclosure on Directors' Remuneration

The disclosure on Directors' Remuneration is made pursuant to the Governance Codes and Regulations issued by the Central Bank of Nigeria, Nigerian Exchange Group, the Securities & Exchange Commission and the Financial Reporting Council of Nigeria.

The Bank has a formal Board Remuneration Policy, which is consistent with its size and scope of operations. The Policy focuses on ensuring sound corporate governance practices as well as sustained and long-term value creation for Shareholders. The policy aims to achieve the following amongst others:

- (a) growth objectives of the Bank while maximizing Shareholders' returns.
- (b) Enable the Bank attract and retain Directors with integrity, competence, experience and skills to execute the Bank's strategy;
- emphasis on long-term sustainability;
- (d) Align individual rewards with the Bank's performance, the interests of Shareholders, and a prudent approach to risk management;
- (e) Ensure that remuneration arrangements are equitable, transparent, well communicated,

(f) Executive Directors' Remuneration

Executive remuneration at Fidelity Bank is structured to provide a solid basis for succession planning and to attract, retain and motivate the right caliber of staff to ensure achievement of the Bank's business objectives.

The Board sets operational targets consisting of a number of Key Performance Indicators (KPIs) covering both financial and non-financial measures of performance for the Executives at the beginning of each year. Executive compensation is therefore tied to specific deliverables on a fixed pay basis. Fixed pay includes basic salary, transport, housing and other allowances.

Motivate the Directors to promote the right balance between short and long-term

(c) Promote compliance with global regulatory trends and governance requirements, with

easily understood, aligned with the interest of Shareholders and adequately disclosed.

Report Of The Directors

For The Year Ended 31 December 2021

The Board Corporate Governance Committee (a Committee comprised of only Non-Executive Directors) makes recommendations to the Board on all matters relating to Directors' remuneration. The Executive Directors are not involved in decisions on their own remuneration.

Please see the table below for the key elements of Executive Directors' remuneration arrangements:

Remuneration Element	Objective	Payment Mode	Payment Details			
Base Pay: This is a fixed pay (guaranteed cash) which is not dependent on performance. It comprises basic salary and all cash allowances paid to the Executive Director.						
Base Pay	To attract and retain talent in a competitive market	Monthly	 Reviewed every 2 years and changes made on need basis and market findings. Salaries for all roles are determined with reference to applicable relevant market practices 			
Remuneration Element	Objective	Payment Mode	Payment Details			
Performance Incent performance indicat		the pay-at-risk i.e. pay	contingent on the achievement of agreed key			
Performance	To motivate and reward the delivery of annual goals at the Bank and individual levels	Annually	Performance incentives are awarded based on the performance of the Bank and individual directors			
	Rewards contribution to the long-term performance of the Bank		Executive Directors' annual performance incentives are evaluated against the performance metrics defined in their approved individual balanced scorecard/KPIs			
Benefits and Perquisites: These are the non-monetary compensation provided to the Executive Director, such as official car, club and professional membership subscription.						
Benefits & Perquisites	Reflect market value of individuals and their role within the Bank	Actual items are provided or the cash equivalent for one year is given.	Review periodically in line with contract of employment			

*Review of the various remuneration elements means the re-appraisal of the elements to ensure that they are competitive and reflective of industry expectations. They do not necessarily refer to an increment or reduction in the value of the benefits.

(g) Non-Executive Directors' Remuneration

Non-Executive Directors' remuneration is structured to conform to prevailing regulations and is set at a level that is at par with market developments, reflects their qualifications, the contributions required and the extent of their responsibilities and liabilities.

Non-Executive Directors are paid an annual fee in addition to reimbursable expenses (travel and hotel expenses) incurred in the course of their role as Board members, where not provided directly by the Bank. The annual fee is approved by Shareholders at the Annual General Meeting and is paid quarterly in arrears, with subsequent changes subject to Shareholders approval.

They also receive a sitting allowance for each meeting attended by them but do not receive any performance incentive payments.

Please see the table below for the key elements of Non-Executive Directors' remuneration arrangements:

Remuneration Element	Objective	Payment Mode	Programme Detail
Annual Fees	Reflect market value of individuals and their role within the Bank	Quarterly	Reviewed every 2 years and changes made on need basis subject to Shareholders' approval at the Annual General Meeting.
Sitting Allowances	To recognise the responsibilities of the Non-Executive Directors	Per meeting	Reviewed every 2 years and
	To encourage attendance and participation at designated committees assigned to them		changes made on need basis.

*Review of the various remuneration elements means the re-appraisal of the elements to ensure that they are competitive and reflective of industry expectations. They do not necessarily refer to an increment or reduction in the value of the benefit.

The Board periodically benchmarks its remuneration practices against peer organizations whose business profiles are similar to that of the Bank and makes changes as appropriate. The remuneration paid to the Directors in 2021 is disclosed in Note 40 of the Annual Report.

8. Events After Reporting Period

The Finance Act was signed into Law on 31 December, 2021, with an effective date of 1 January, 2022. The signing into law of the Finance Act on 31 December 2021 qualifies as an adjusting event as the Act had been in existence at the end of the financial year. **See note 47**.

9. Property, Plant And Equipment

Information relating to property, plant and equipment is given in **Note 25** to the financial statements. In the Directors' opinion, the fair value of the Bank's properties is not less than the carrying value shown in the financial statements.

idelitybank.ng

Report Of The Directors

For The Year Ended 31 December 2021

10. Donations And Charitable Contributions

Donations and gifts to charitable organizations during the year ended December 31, 2021 amounted to N1,377,428,011.76 (2020 FY - N535,575,195.26). There were no donations to political organizations during the year.

The beneficiaries were:

S/N	Beneficiary	Donation	Amount
1	Ugwuike Health and Maternity Centre, Iwollo, Ezeagu, Local Government Area, Enugu State	Renovation and furnishing of Ugwuike Health and Maternity Centre	3,126,000
2	Internally Displaced Persons Camps at Taraba State	Donation of food items and essential materials to seven Internally Displaced Persons Camps at Taraba State	13,600,000
3	Onikan Health Centre, Onikan, Lagos State	Renovation and furnishing of the Maternity Ward at Onikan Health Centre, Lagos	2,250,000
4	Heritage Home Orphanage, Anthony Village, Lagos State	Donation of Food items and Essential Materials	610,000
5	Modupe Cole Orphanage Home, Yaba, Lagos State	Renovation of Rooms and Provision of Home Appliances	1,220,000
6	Indigent Patients at Island Maternity Hospital, Lagos State	Payment of Medical Bill for Indigent Patients	347,012
7	Jewel Care Foundation, Gombe State	Donation of 1,000 Antenatal Kits to Expectant Mothers across Gombe State	20,194,000
8	Gombe State University	Installation of 20KVA Inverter and Donation of 5 Laptops	10,680,000
9	Almuhibba Foundation, Bauchi State	Donation of 1,000 Antenatal Kits to Expectant Mothers across Bauchi State	20,970,000
10	Hope Afresh Foundation, Taraba State	Medical Outreach for 3,995 Women and Girls at Takum Local Government Area of Taraba State	23,970,000
11	Fresh Air Pro-Life Empowerment Foun- dation (FAPEF), Adamawa State	Provision of 1,000 Delivery Kits to Expectant Mothers at Different Local Government Areas, in Yola, Adamawa State	23,570,000
12	Internally Displaced Persons Camps and Deprived Local Communities in Gombe State	Donation of Food Items to Internally Displaced Persons Camps and Deprived Local Communities in Gombe State	14,100,000
13	Kuramo Junior Secondary School, Lekki, Lagos State	Donation of Text Books for Junior Classes to the School Library	436,000
14	Specialist Hospital, Yola, Adamawa State	Donation of 2,000 Fidelity Branded Bed Covers and 1,000 Branded Pillowcases	15,100,000
15	Distance Learning Institute, University of Lagos, Lagos State	Sponsorship of Recalibrating Open Distance Education and E-Learning for Resilient and Inclusive Education event.	1,000,000
16	The Opekete Foundation, Lagos State	Sponsorship of the Florence Fund: An Initiative of The Opekete Foundation	20,000,000
17	The Healthy Heart Foundation, Lagos State	Financial Support to the Healthy Heart Founda-tion for Open Heart Surgery	5,000,000
18	Akachukwu Akonam Foundation (AAF), Anambra State	Sponsorship of Akachukwu Akonam Foundation (AAF) Women Empowerment Programme for 25 Widows	1,450,000
19	Nigerian Conservation Foundation	Sponsorship of the 2021 Walk For Nature	1,000,000
20	Akwa Ibom State Christmas Carol	Sponsorship of the 2021 Akwa Ibom State Christmas Carol	30,000,000
21	Lagos Business School (LBS)	Sponsorship of Lagos Business School Alumni Conference (Alumni Day) 2021	1,500,000

S/N	Beneficiary	Donation	Amount
22	Federal Ministry of Youths and Sports	Sponsorship of the 2021 National Youth Conference at Abuja	20,000,000
23	Abia State Security Support Fund	Donation to the Abia State Security Support Fund	50,000,000
24	Anambra State Airport	Purchase and Installation of 300 seats at the Anambra State Airport	64,000,000
25	Oyo State Juvenile Correctional Centre, Ibadan	Renovation of the Oyo State Juvenile Correctional Centre, Ibadan	4,755,000
26	Catholic Hospital, Oluyoro, Ibadan	Donation of 250 Antenatal Kits	5,000,000
27	State Hospital, Akure, Ondo State	Donation of 250 Antenatal Kits	5,000,000
28	ICT Laboratory of the Department of Mechanical Engineering, Ladoke Akintola University of Technology, Ogbomosho	Donation of 20 Laptops and 30 Desktop Computers to the Department of Mechanical Engineering, Ladoke Akintola University of Technology, Ogbomosho	9,950,000
29	St. James CAC Secondary School, Ilorin, Kwara State	Donation of 20 Desktop Computers	4,300,000
30	Christ School, Ado-Ekiti, Ekiti State	Donation of 20 Desktop Computers	4,300,000
31	Nigerian Police Force	Donation to the Police Equipment Fund	1,000,000,000
		Total	1,377,428,011.76

For The Year Ended 31 December 2021

11. Gender Analysis as at December 31, 2021

Fidelity Bank is an equal opportunity employer and is committed to promoting gender diversity in the workplace. The Bank recognizes that women have different skills, viewpoints, ideas and insights which will enable it serve a diverse customer base more effectively. The report on gender analysis as at 31 December 2021 is shown below:

Gender Analysis Of Total Staff As At December 31, 2021						
	31 December 2021 31 December 2020					
Gender	Number Of Staff Percentage Of Total Staff		Number Of Staff	Percentage Of Total Staff		
Female	1366	46%	1336	45%		
Male	1608	54%	1609	55%		
Total	2974	100%	2945	100%		

Gene	Gender Analysis Of Executive Management As At December 31, 2021					
	31 December 2021		31 December 2020			
Gender	Number	Percentage Of Total Staff	Number	Percentage Of Total Staff		
Female	1	25%	2	29%		
Male	3	75%	5	71%		
Total	4	100%	7	100%		

Gender Analysis Of Top Management (AGM-GM) As At 31 December 2021						
	31 December 2021		31 December 2020			
Grade	Male	Female	Total	Male	Female	Total
General Manager	7	1	8	5	1	6
Deputy General Manager	6	3	9	7	2	9
Assistant General Manager	24	7	31	18	5	23
Total	37	11	48	30	8	38
Percentage (%)	77%	23%	100%	79%	21%	100%

Gender Analysi	Gender Analysis Of The Board Of Directors As At 31 December 2021					
	31 December 2021		31 December 2020		020	
Grade	Male	Female	Total	Male	Female	Total
Executive Director	3	-	3	4	2	6
Managing Director	-	1	1	1	-	1
Non Executive Director	7	2	9	7	1	8
Total	10	3	13	12	3	15
Percentage (%)	77%	23%	100%	80%	20%	100%

12. Human Resources Policy

The Bank places a high premium on all its employees and recognizes that their input is critical for its long term success. Consequently, the Bank ensures its continued compliance with regulatory provisions on employment and carries out pre-employment background screening on prospective employees.

The Bank also ensures that all employees are treated fairly and equally regardless of their ethnicity, gender, nationality, religion or other factors, while promoting diversity in the workplace. The Bank operates a contributory pension plan for its employees in accordance with the provisions of the Pension Reform Act 2014.

13. Employment Of Persons With Special Needs

There is no discrimination in considering applications for employment including applications from persons with special needs. The Bank ensures that such persons are afforded identical opportunities with other employees. The Bank currently has in her employment five (5) persons with special needs and ensures that the work environment is accessible and conducive for them.

14. Health, Safety And Welfare Of Employees

The health, safety and wellbeing of all employees is a top priority and the Bank continues to make significant investments along these lines.

All employees are provided with comprehensive healthcare coverage through a health management scheme with 3,265 hospitals across the country. The scheme covers each staff, his/her spouse and four biological/adopted children.

The Bank also has an international health insurance scheme, which provides emergency medical evacuation support. These healthcare initiatives are actively enhanced with regular health screening exercises including mammograms, prostate screening, eye examinations, cardiovascular and tuberculosis tests and immunization for cerebrospinal meningitis, Hepatitis B and COVID-19.

Beyond direct clinical healthcare support, staff members also benefit from structured preventive health awareness programmes. In this regard, the Bank carries out well-articulated awareness sessions on topical health issues including preventing the spread of malaria, diabetes, hypertension and kidney disease as well as tips for preventing ill-health during inclement weather conditions like harmattan and rainy season.

The Bank has a defined process for preventing the spread of communicable diseases including HIV/AIDS through health campaigns that encourage good personal hygiene while ensuring that no person living with HIV/AIDS is discriminated against. Through regular medical updates from the health insurance providers, emails, text messages and periodic health awareness presentations, staff members are frequently educated on how to take personal responsibility for their health by consciously making better lifestyle choices.

15. Staff health and the COVID-19 Pandemic

More recently, health awareness programmes have focused on preventing the spread of the Corona Virus. The Bank adopted several measures to ensure that staff and other stakeholders are protected from the Corona Virus. These include implementation of an onsite and remote work model, regular advisories on safety measures to prevent the spread of the virus, vaccination of staff and their dependants, ensuring safe practices in the office and restricting physical attendance at official events to ensure proper social distancing and compliance with COVID-19 safety regulations/protocols.

fidelitybank.ng

For The Year Ended 31 December 2021

Some of the actions taken to ensure that staff, customers and stakeholders visiting the Bank's premises are protected against the virus include:

- (a) Installation and use of contactless hand sanitizers at the Bank's buildings an Automated Teller Machines (ATMs).
- (b) Use of contactless thermometers to confirm the temperature of everyone entering the Bank's premises and buildings;
- (c) Regular supply of personal protective equipment including facemasks and hand sanitizers to staff members.
- (d) Strategically placed notices and signs within the Bank's premises to serve as constant reminders on the importance of practicing the safety tips recommended by the health authorities to prevent the spread of the virus.
- (e) Regular communication to staff and stakeholders on the dangers of the virus through emails, screensavers and notices at the Bank's ATMs.
- (f) Redesigning customers' waiting areas in the Branches to comply with social distancing requirements.
- (g) Staff with existing health conditions, including pregnant women and nursing mothers were directed to work remotely until further notice;
- (h) Introduction of teleconsulting with doctors to enable staff members receive medical attention without physical hospital visits.

16. Human Rights

The Bank has a formal Human Rights Policy and consciously strives to ensure that it does not engage in business activities or relationships that would violate the provisions of the policy.

The Policy aligns with extant laws, including the relevant provisions of the Constitution of the Federal Republic of Nigeria. The Bank will continue to meet the standards of international treaties on human rights, as domesticated and ratified by the National Assembly, as well as other workplace related treaties.

17. Employee Involvement And Training

The Bank is committed to keeping employees fully informed of its corporate objectives and the progress made on achieving same. The opinions and suggestions of staff are valued and considered not only on matters affecting them as employees, but also on the general business of the Bank. The Bank operates an open communication policy and employees are encouraged to communicate with Management through various media including virtual town hall meetings hosted by the MD/CEO.

Sound management and professional expertise are considered to be the Bank's major assets, and investment in employees' future development continues to be a top priority. Fidelity is a learning organization and believes in the development of her employees, irrespective of their job roles and responsibilities in the Bank. As an institution committed to maintaining its competitive edge, Fidelity Bank ensures that employees receive qualitative training within and outside the country. Staff Training Plans are drawn up yearly and hinged on grade specific baseline and function specific programmes. These include local, offshore and inhouse programmes.

Worthy of particular mention, are the Bank's Weekly Thursday Lecture Series, the Fidelity Business School with its various academies and the E-Learning Management System (LMS) Platform, all of which are designed to deepen knowledge, skills and productivity.

The Bank currently has nine modern Learning Centers at Lagos, Ibadan, Benin, Port-Harcourt, Owerri, Awka, Enugu, Abuja and Kano. A total of 4,171 officers (2,091 core staff and 2,080 non-core), participated in various training programs in H1 2021, while 4,571 (2,811 core staff and 1,760 non-core) participated in H2 2021.

Training programmes are not limited to function specific programmes but include programmes on occupational safety and life skills such as fire drills, first aid treatment and emergency evacuation procedures.

18. Credit Ratings

The Central Bank of Nigeria's Revised Prudential Guidelines requires all banks to be credit rated. The ratings are updated every year and published in the Annual Report. In 2021, Fidelity Bank was assigned the credit ratings below by the following rating agencies:

Rating Agency	Long-Term	Short-Term	Outlook
Fitch Ratings	B-	В	Stable
Standards & Poor (S&P)	B-	В	Stable
Global Credit Rating Co (GCR)	A(NG)	A1(NG)	Stable

Additional information on the ratings can be obtained from the Bank's website at https://www.fidelitybank.ng/investor-relations/credit-ratings/

19. External Auditors

The appointment of the External Auditors, Deloitte & Touché, was approved on April 30, 2021 at the 33rd Annual General Meeting in accordance with Section 401(1) of the Companies and Allied Matters Act, 2020. The appointment took effect on May 5, 2021.

The External Auditors have indicated their willingness to continue in office as the Bank's auditors in accordance with Section 401(2) of the Companies and Allied Matters Act, 2020. A resolution will be proposed at the 34th Annual General Meeting to authorize the Directors to determine their remuneration.

By order of the Board

Ezinwa Unuigboje Company Secretary FRC/2014/NBA/0000006957 Fidelity Bank Plc No. 2 Kofo Abayomi Street Victoria Island, Lagos.

March 17, 2022



Report Of Statutory Audit Committee

For The Year Ended 31 December 2021

To The Members Of Fidelity Bank Plc

In compliance with Section 404(7) of the Companies and Allied Matters Act, 2020, we:

- Reviewed the scope and planning of the audit requirements and found them adequate.
- Reviewed the financial statements for the year ended 31 December 2021 and are satisfied with the explanations obtained.
- Reviewed the External Auditors Management Report for the year ended 31 December 2021 and are satisfied that Management is taking appropriate steps to address the issues raised.
- Ascertained that the Bank has complied with the provisions of Central Bank of Nigeria (CBN) Circular BSD/1/2004 dated February 18, 2004 on "Disclosure of insider credits in the financial statements of banks". In addition, related party transactions and balances have been disclosed in the Notes to the Financial Statements for the year ended 31 December 2021 in accordance with the prescribed CBN format.
- Ascertained that the accounting and reporting policies of the company for the year ended 31 December 2021 are in accordance with legal requirements and agreed ethical practices.

The External Auditors confirmed having received full cooperation from the Company's Management and that the scope of their work was not restricted in any way.

Ń

Chief Frank Onwu **Chairman. Audit Committee** FRC/2014/CISN/0000009012

March 17, 2022 Members of the Statutory Audit Committee are:

- Chief, Frank Onwu 1)
- Dr. Christian Nwinia 2)
- Mr. Innocent Mmuoh 3)
- 4) Pst. Kings Akuma
- 5) Chief Nelson Nweke
- In attendance:

Mrs. Ezinwa Unuigboje

- Chairman (Shareholder)
- Member (Shareholder)
- Member (Shareholder)
- Member (Director)
- Member (Director)

- Company Secretary



Accepted Wherever You Go

- Available in MasterCard, Verve and Visa.







For The Year Ended 31 December 2021

Introduction

This report is designed to update stakeholders on how Fidelity Bank Plc ("Fidelity" or "the Bank") discharged its fiduciary responsibilities in relation to governance as well as its level of compliance with relevant statutory and regulatory requirements during the review period.

The Board of Directors is committed to ensuring sustainable long term success for the Bank and is mindful that best practice in corporate governance is essential for ensuring accountability, fairness and transparency in a company's relationship with all its stakeholders.

The Bank's Shared Values of Customer First, Respect, Excellence, Shared Ambition and Tenacity (CREST) continue to be the guiding principles, which we believe are necessary to sustain the growth of the business and our relationship with stakeholders, while keeping faith with our vision to be "No. 1 in every market we serve and for every branded product we offer".

The Bank has successfully completed the CGRS (Corporate Governance Rating System) assessment of the Nigerian Exchange Group (NGX) and is CGRS rated.

Corporate Governance Framework

Fidelity Bank has a structured corporate governance framework, which supports the Board's objective of achieving sustainable value. This is reinforced by the right culture, values and actions at the Board and Management level and throughout the entire organization.

The Board of Directors is the principal driver of corporate governance and has overall responsibility for ensuring that the tenets of good corporate governance are adhered to in the management of the Bank. In the Bank's bid to achieve long-term shareholder value, we constantly strive to maintain the highest standards of corporate governance, which is the foundation on which we manage risk and build the trust of our stakeholders.

The Bank's governance framework is designed to ensure on-going compliance with its internal policies, applicable laws and regulations as well as the corporate governance codes. These include the Financial Reporting Council of Nigeria's (FRCN) Code of Corporate Governance ("the NCCG Code"), the Central Bank of Nigeria's (CBN) Code of Corporate Governance for Banks and Discount Houses in Nigeria ("the CBN Code"), the Securities and Exchange Commission's Code of Corporate Governance ("the SEC Code"), the Post-Listing Requirements and Rules issued from time to time by the Nigerian Exchange Group (NGX).

The Bank undertakes frequent internal assessment of its level of compliance with the Codes/ Rules and submits periodic compliance reports to the CBN, SEC, NGX, FRCN and the Nigeria Deposit Insurance Corporation (NDIC).

The Codes and Rules are guite detailed and cover a wide range of issues, including Board and Management, Shareholders, Rights of other Stakeholders, Disclosure Requirements, Risk Management, Organizational Structure, Quality of Board Membership, Board Performance Appraisal, Reporting Relationship, Ethics and Professionalism, Conflict of Interest, Sustainability, Whistle-blowing, Code of Ethics, Complaints Management Processes and the Role of Auditors. These, in addition to the Bank's Memorandum and Articles of Association, Board, Board Committees and Management Committee Charters, collectively constitute the bedrock of the Bank's corporate governance framework.

The Bank's governance structure is hinged on its internal governance framework, which is executed through the following principal organs:

- The Board of Directors (a)
- (b) **Board Committees**
- (C) Statutory Audit Committee
- **General Meetings** (d)
- Management Committees (e)

Key Governance Developments 1.

(a) Board Changes

The following changes occurred on the Board after the 33rd Annual General Meeting on April 30, 2021:

Retirements from the Board: (i)

The following Directors retired from the Board as indicated below:

- (a) Mr. Gbolahan Joshua, Executive Director, Chief Operations and Information Officer, retired from the Board on June 11, 2021.
- (b) Mr. Obaro Odeghe, Executive Director, Corporate Banking, retired from the Board on December 21, 2021.

(ii) Board Appointments:

The following Directors were appointed to the Board in accordance with the Board Succession Policy and the regulatory requirement in CAMA 2020 for all public quoted companies to have a minimum of three (3) Independent Non-Executive Directors:

- (a) Mrs. Morohunke Adenike Bammeke was appointed as an Independent Non-Executive 18, 2021.
- (b) Mr. Stanley Chiedoziem Amuchie was appointed as Executive Director' Chief Operations on January 27, 2022.

Mrs. Morohunke Adenike Bammeke and Mr. Stanley Chiedoziem Amuchie will be presented for election at the 34th Annual General Meeting of the Company.

Director. Her appointment was approved by the Central Bank of Nigeria on November

and Information Officer. His appointment was approved by the Central Bank of Nigeria

For The Year Ended 31 December 2021

2. The Nigerian Code of Corporate Governance, 2018 (NCCG 2018)

The Nigerian Code of Corporate Governance (NCCG) was formally issued on 15 January 2019 by the Financial Reporting Council of Nigeria (FRCN) and is applicable to all listed entities including Fidelity Bank. Being a regulated entity, the Bank is required to comply with the provisions of the Code and submit an annual return on its status of compliance. The Bank has submitted the returns for 2021 financial year through the Nigerian Exchange Group in the template prescribed by the FRCN for regulatory reporting on the Code.

A. The Board Of Directors

Board Size

The Board currently comprises of fourteen (14) Directors, five (5) Executives including the Managing Director/Chief Executive Officer (MD/CEO) and nine (9) Non-Executive Directors including three (3) Independent Non-Executive Directors. The Independent Non-Executive Directors do not hold any shares in the Company, nor are they involved in any business relationship with the Bank.

Board Structure and Responsibilities

The Board is responsible for creating and delivering sustainable value to all stakeholders through efficient management of the business. The Board is also responsible for determining the strategic direction of the Bank, which said strategy is implemented through Executive Management, within a framework of rewards, incentives and controls.

Executive Management, led by the Managing Director/Chief Executive Officer, constitutes the key management organ of the Bank and is primarily responsible for achieving performance expectations and increasing shareholder value. Executive Management reports regularly to the Board on issues relating to the growth and development of the Bank. The Board plays a major supportive and complementary role in ensuring that the Bank is well managed and that appropriate controls are in place and fully operational.

The Board is accountable to the Bank's stakeholders and continues to play a key role in governance. It is the responsibility of the Board of Directors to approve the Bank's organizational strategy, develop directional policy, appoint, supervise and remunerate senior executives and ensure accountability of the Bank to its owners, stakeholders and the regulatory authorities. The Board is also responsible for providing stable and effective leadership for the Bank, to facilitate achievement of its corporate operating objectives.

Responsibility for the day-to-day management of the Bank resides with the MD/CEO, who carries out her functions in accordance with guidelines approved by the Board of Directors. The MD/CEO is ably assisted by the four (4) Executive Directors. In line with best practice and requisite regulations, the roles of the Chairman of the Board and MD/CEO are assumed by different individuals to ensure that the right balance of power and authority is maintained.

The effectiveness of the Board is derived from the broad range of skills and competencies of the Directors, who are persons of high integrity and seasoned professionals and are competent, knowledgeable and proficient in their professional careers, businesses and/or vocations. The Directors bring to the Board their diverse experience in several fields ranging from business, corporate finance, accounting, management, banking operations, oil & gas, risk management, engineering, project finance, leasing, law, and treasury management.

The professional background of the Directors reflects a balanced mix of skills, experience and competencies that impacts positively on the Board's activities. No individual dominates the decision making process. The Board operated effectively throughout the period and continues to do so.

The Directors are members of the Institute of Directors of Nigeria (IoD) and the Bank Directors Association of Nigeria (BDAN), two non-profit organizations dedicated to promoting good corporate governance and high ethical standards for Nigerian Companies/Banks.

Access to Information

Management is responsible for ensuring that the Board receives necessary information on the Bank's operations and activities on a regular and timely basis to aid the decision-making process. Executive Management and other principal officers attend Board and Board Committee meetings to make presentations and clarify any issues as appropriate.

The Directors have unfettered access to Management and relevant information on the Bank's operations. They also have the resources to execute their responsibilities as Directors, including access to external independent professional advice at the Bank's expense.

Matters reserved exclusively for the Board include but are not limited to: approval of credit requests in excess of the approval limit of the Board Credit Committee, approval of the Bank's quarterly, half yearly and full year financial statements, disposal of assets other than in the normal course of the Bank's business, mortgaging or otherwise creating security interests over the assets of the Bank, appointment or removal of key management personnel, strategic planning and succession planning. The Board is also responsible for the integrity of the financial statements.

The Board has a comprehensive Remuneration Policy, which is designed to address the compensation of both Executive and Non- Executive Directors. The Policy is designed to establish a framework for Directors' remuneration that is consistent with the Bank's scale and scope of operations and is aimed at attracting, motivating and retaining qualified individuals with the talent, skills and experience required to run the Bank effectively.

The Board meets quarterly and additional meetings are convened as required. The Directors are provided with comprehensive information at each quarterly meeting and briefed on business developments between Board meetings. The Board met nine (9) times during the year ended 31 December 2021.

Details of the Directors who served on the Board during the year ended 31 December 2021 are indicated below:

For The Year Ended 31 December 2021

No	Name of Director	Designation	Date of Appointment/ Retirement
1.	Mr. Mustafa Chike-Obi	Chairman/Non- Executive Director	August 15, 2020
2.	Pst. Kings Akuma	Non-Executive Director	November 25, 2016
3.	Mr. Chidi Agbapu	Non-Executive Director	September 3, 2018
4.	Alhaji Isa Inuwa	Independent Non- Executive Director	January 22, 2020
5.	Engr. Henry Obih	Independent Non- Executive Director	September 21, 2020
6.	Mrs. Amaka Onwughalu	Non-Executive Director	December 15, 2020
7.	Chief Nelson C. Nweke	Non-Executive Director	December 15, 2020
8.	Mr. Chinedu Okeke	Non-Executive Director	January 4, 2021
9.	Mrs. Morohunke Bammeke	Independent Non- Executive Director	November 18, 2021
10.	Mrs. Nneka Onyeali-Ikpe	Managing Director/CEO	January 1, 2021
11.	Mr. Hassan Imam	Executive Director	January 1, 2020
12	Mr. Kevin Ugwuoke	Executive Director	July 28, 2020
13.	Dr. Ken Opara	Executive Director	January 1,2021
14.	Mr. Gbolahan Joshua	Executive Director	Retired on June 11, 2021
15.	Mr. Obaro Odeghe	Executive Director	Retired on December 21, 2021

Directors' Appointments, Retirements and Re-elections

Directors' appointments, retirements and re-elections are effected in accordance with the provisions of the Bank's Memorandum and Articles of Association, the Board Appointment and Directors' Selection Criteria Policy, the Central Bank's Assessment Criteria for Approved Persons Regime in Nigeria as well as other relevant laws, to ensure a balanced and experienced Board.

The Board Corporate Governance Committee is charged with the responsibility of leading the process for Board appointments and for ascertaining and recommending suitable candidates for the Board's approval.

fidelitybank.ng

The appointment process is transparent and involves external consultants who carry out an independent evaluation of all nominees as part of the selection process. The importance of achieving the right balance of skills, experience and diversity is also taken into consideration in making Board appointments.

In keeping with the Board Succession Planning Policy and in compliance with the provisions of CAMA 2020, Mrs. Morohunke Bammeke was appointed to the Board on November 18, 2021, as an Independent Non-Executive Director, bringing the number of Independent Non-Executive Directors on the Board to three (3). Mr. Stanley Amuchie was appointed as Executive Director Chief Operations and Information Officer on January 27, 2022. The appointments have been approved by the Central Bank. Both Directors will be presented to the Shareholders for election at the 34th Annual General Meeting.

In accordance with the provisions of Article 95(1) (a) of the Bank's Articles of Association, the Directors to retire by rotation are Mr. Mustafa Chike-Obi, Alhaji Isa Inuwa and Mr. Henry Obih. The retiring Directors, being eligible, have offered themselves for re-election at the 34th Annual General Meeting. The Board is of the firm conviction that the said Directors will continue to add value to the Board and the Bank and recommends their re-election.

Directors' Term of Office

To ensure that the Board is continually renewed and refreshed, Non-Executive Directors' tenure is limited to maximum of two (2) terms of three (3) years while Independent Non-Executive Directors serve for a maximum of two (2) terms of four (4) years. The tenure of Executive Directors is coterminous with their respective contracts of employment. All Board appointments are also subject to the Bank's Retirement Age Policy.

Board Induction and Continuous Education:

Given the increasing complexity of banking transactions, the demands of the operating environment and the Directors' weighty oversight responsibilities, the Board of Fidelity Bank acknowledges that its ability to effectively discharge its functions can only be enhanced by qualitative training programs. Training of individual Directors and the Board as a whole are important investments for every organization, given the strong correlation between qualitative Board training programmes and sound corporate governance practices, growth, and profitability. The Bank has a Directors Induction and Continuous Development Policy, which provides for formal induction programmes for newly appointed Directors and bespoke training programmes for serving Directors. The Directors also participate in Regulatorinitiated training programmes.

An induction plan is designed for all new Directors and covers personalized in-house orientation including individual meetings with Executive Management and Senior Executives responsible for the Bank's key business areas, and external training programmes. The induction programme includes an overview of the Bank's operations, risk management, treasury operations, internal audit, compliance, corporate governance framework and Board processes. Board development programmes also include executive coaching sessions and the annual Board strategy retreat.

New Directors also receive a comprehensive induction pack, which includes copies of Board, Board Committees' Charters, the annual goals of the Board and Board Committees for the year, relevant legislations and the calendar of Board meetings and activities for the year. The induction and training programmes are robust and designed to equip all Directors to effectively discharge their responsibilities whilst improving overall board effectiveness.

For The Year Ended 31 December 2021

The Bank renders periodic returns on training programmes attended by Directors to the Central Bank. The Directors who served on the Board during the period under review, participated in the programmes listed below:

S/N	Course	Vendor	Date	Name of Director(s)
1.	Agusto 2021 Economic Outlook Webinar	Agusto Consulting Limited	February 11, 2021	Mr. Gbolahan Joshua
2.	Communication Strategies - Presenting with impact	Harvard Business School	March 16, 2021	Mrs. Nneka Onyeali-Ikpe
3.	Company Direction Course 1	Institute of Directors Nigeria	May 19-20, 2021	Mr. Obaro Odeghe Mr. Kevin Ugwuoke Mr. Gbolahan Joshua
4.	Competitive Strategy Programme	INSEAD	June 21-25, 2021	Mr. Obaro Odeghe
5.	Company Direction Course 2-Building an Effective Board	Institute of Directors Nigeria	June 29-30, 2021	Mr. Obaro Odeghe
6.	Board Induction Programme	In-house (Fidelity Bank Plc)	June 21-25, 2021	Mrs. Amaka Onwughalu Chief Nelson C. Nweke Mr. Chinedu Okeke Dr. Ken Opara
7.	Executive Development Programme	JSK Etiquette International	July 26 - October 26, 2021	Mr. Obara Odeghe Mr. Hassan Imam Mr. Kevin Uguwoke Mr. Gbolahan Joshua
8.	Corporate Governance Programme: Developing Exceptional Board Leaders	Columbia Business School	September 22- 24, 2021	Mr. Mustafa Chike-Obi
9.	Fidelity Board Credit Workshop	H. PIERSON	September 27- 28, 2021	Alhaji Isa Inuwa Pst. Kings C. Akuma Mr. Chidi Agbapu Engr. Henry Obih Chief Nelson C. Nweke Mr. Chinedu Okeke Mrs. Amaka Onwughalu Mr. Hassan Imam Mr. Kevin Ugwuoke Dr. Ken Opara
10.	Finance for the Board- room Course	Cranfield School of Management	September 27- 30, 2021	Mr. Chinedu Okeke

S/N	Course	Vendor	Date	Name of Director(s)
11.	Leading Business into the Future	London business School	October 25, 2021 - May 16, 2022	Dr. Ken Opara
12.	Making Corporate Boards More Effective	Harvard Business School	November 10- 13, 2021	Mrs. Amaka Onwughalu
13.	Strategic Decision Making for Leaders	INSEAD	November 15- 19, 2021	Chief Nelson C. Nweke
14.	Leading Digital Transformation and Innovation	INSEAD	November 29 - December 3, 2021	Pst. Kings C. Akuma
15.	Leading from the Chair	INSEAD	December 2-4, 2021	Engr. Henry Obih
16.	Authentic Leader Development Course	Harvard Business School	December 5-10, 2021	Mr. Kevin Ugwuoke
17.	Strategic Governance, Risk and Compliance	Euromoney Training	December 5-9, 2021	Mr. Kevin Ugwuoke
18.	Leading and building a culture of Innovation	Harvard Business School	December 5-10, 2021	Dr. Ken Opara
19.	AML/CFT and Sustainability Training	H. Pierson Associates	December 13, 2021	Mr. Mustafa Chike-Obi Pst. Kings C. Akuma Mr. Chidi Agbapu Alhaji Isa Inuwa Engr. Henry Obih Mrs. Amaka Onwughalu Chief Nelson C. Nweke Mr. Chinedu Okeke Mrs. Morohunke Bammeke Mrs. Nneka Onyeali-Ikpe Mr. Kevin Ugwuoke Dr. Ken Opara

62

fidelitybank.ng

For The Year Ended 31 December 2021

S/N	Course	Vendor	Date	Name of Director(s)
20.	Negotiation and Decision-making Strategies	Chicago Booth School of Business	December 13- 17, 2021	Mr. Hassan Imam
21.	Cyber Security Training	KPMG	December 14- 15, 2021	Mr. Mustafa Chike-Obi Pst. Kings C. Akuma Mr. Chidi Agbapu Alhaji Isa Inuwa Engr. Henry Obih Mrs. Amaka Onwughalu Chief Nelson C. Nweke Mr. Chinedu Okeke Mrs. Morohunke Bammeke Mr. Kevin Ugwuoke Dr. Ken Opara
22.	Fiduciary Awareness Certification Test	Convention on Business Integrity	2021 FY	Mr. Mustafa Chike-Obi Alhaji Isa Inuwa Engr. Henry Obih Mrs. Amaka Onwughalu Mr. Chinedu Okeke Mr. Kevin Ugwuoke Dr. Ken Opara

Access to independent advice:

In compliance with the Codes and global best practices, the Board ensures that the Directors have access to independent professional advice where they deem same necessary to discharge their responsibilities as Directors. The Bank also provides the Directors with sufficient resources to enable them execute their oversight responsibilities.

Independent consultants engaged during the review period include:

S/N	Consultant	Brief
1	KPMG Professional Services	Board Ap Services
2	PricewaterhouseCoopers	Human R

Board Performance Appraisal:

The Board, recognizing the need to maintain an energized, proactive and effective Board, adopted a formal Board and Board Committees' Evaluation Policy in April 2012. To give effect to the provisions of the Policy and comply with the Codes, the Board engages an independent consultant to conduct an annual appraisal of the Board's performance and highlight any issues that require remedial action.

The appraisal enables the Board identify future developmental needs, while also benchmarking its performance against global best practices and enhancing board effectiveness.

The appraisal is extensive and covers the Board, Board Committees and individual Directors, focusing on strategy, corporate culture, monitoring, evaluation, performance and stewardship. A governance survey is also occasionally administered on senior management staff of the Bank and the result of the survey is presented to the Board.

Amongst other indices the annual assessment focuses on the Board's role in the following key areas:

- (a) Defining strategy and management of the Board's own activities.
- (b)
- (C) Implementing effective internal control systems.
- (d) the top.

The independent consultant's report on the Board appraisal is presented to Shareholders at the Annual General Meetings and submitted to the Central Bank of Nigeria. The Board appointed KPMG Advisory Services to carry out the Board appraisal and governance evaluation exercise for 2021 financial year. The Consultant's report will be presented at the 34th Annual General Meeting.

opraisal; Corporate Strategy; Board Consultancy

Resource Services

Monitoring Management and evaluating its performance against defined objectives.

Communicating standards of ethical organizational behaviour by setting the tone at

fidelitybank.ng

For The Year Ended 31 December 2021

Board Meetings:

To ensure its effectiveness throughout the year, the Board develops an Annual Agenda Cycle, Annual Goals and Calendar of Board activities at the beginning of each year. These not only focus the activities of the Board, but also establish benchmarks against which its performance can be evaluated at the end of the year.

While a detailed forward agenda is available, it is periodically updated to reflect contemporary issues that may arise, which may be of interest to the Bank, the financial services industry or national/global economies. The Board meets quarterly or as the need arises.

B. Board Committees

The responsibilities of the Board are also accomplished through six (6) standing committees, which work closely with the Board to achieve the Bank's strategic objectives. The Board Committees are listed below:

- (i) Board Credit Committee.
- (ii) Board Risk Committee.
- (iii) Board Audit Committee.
- (iv) Board Corporate Governance Committee.
- (v) Board Finance and General Purpose Committee.
- (vi) Board Information Technology Committee.

The Board Information Technology Committee was established with effect from January 1, 2022.

To enable the Committees execute their oversight responsibilities, each Committee has a formal Charter, which defines its objectives and operating structure including composition, functions, and scope of authority. At the beginning of the year, each Committee develops its Annual Agenda Cycle, Annual Goals, and meeting calendar, to guide its activities during the year.

Complex and specialized matters are effectively dealt with through the Committees, which also make recommendations to the Board on various matters. The Committees present periodic reports to the Board on the issues considered by them.

The composition of Board Committees as at December 31, 2021 is as follows:

S/N	Committee	Membership	Designation
		Mr. Chidi Agbapu	Chairman, Non-Executive Director
	Decid Finance & Concerd	Engr. Henry Obih	Independent Non-Executive Director
1	Board Finance & General Purpose Committee	Chief Nelson C. Nweke	Non-Executive Director
	(FGPC)	Mrs. Amaka Onwughalu	Non-Executive Director
		Mr. Chinedu Okeke	Non-Executive Director
		Engr. Henry Obih	Chairman, Independent Non- Executive Director
	Board Corporate	Mr.Chidi Agbapu	Non-Executive Director
2	Governance Committee (BCGC)	Alhaji Isa Inuwa	Independent Non-Executive Director
		Mrs. Amaka Onwughalu	Non-Executive Director
		Chief Nelson C. Nweke	Non-Executive Director
		Mrs. Amaka Onwughalu	Chairman, Non-Executive Director
		Alhaji Isa Inuwa	Independent Non-Executive Directo
3	Board Risk Committee	Engr. Henry Obih	Independent Non-Executive Directo
5	(BRC)	Pst. Kings Akuma	Non-Executive Director
		Mr. Chinedu Okeke	Non-Executive Director
		Mrs. Nneka Onyeali-Ikpe	Managing Director/CEO
		Alhaji Isa Inuwa	Chairman, Independent Non Executi Director
	Desud Audit Committee	Pst. Kings Akuma	Non-Executive Director
4	Board Audit Committee (BAC)	Chief Nelson C. Nweke	Non-Executive Director
		Mr. Chidi Agbpau	Non-Executive Director
		Mr. Chinedu Okeke	Non-Executive Director
		Pst. Kings Akuma	Chairman, Non-Executive Director
		Alhaji Isa Inuwa	Independent Non-Executive Directo
		Mr. Chidi Agbapu	Non-Executive-Director
5	Board Credit Committee (BCC)	Engr. Henry Obih	Independent Non-Executive Directo
		Mrs. Amaka Onwughalu	Non-Executive Director
		Mr. Chinedu Okeke	Non-Executive Director
		Mrs. Nneka Onyeali-Ikpe	Managing Director/CEO

fidelitybank.ng

67

For The Year Ended 31 December 2021

The composition of Board Committees with effect from January 1, 2022, is as follows:

S/N	Committee	Membership	Designation
		Mr. Chidi Agbapu	Chairman, Non-Executive Director
		Engr. Henry Obih	Independent Non-Executive Director
	Board Finance & General	Chief Nelson C. Nweke	Non-Executive Director
1	Purpose Committee (FGPC)	Mrs. Amaka Onwughalu	Non-Executive Director
		Mr. Chinedu Okeke	Non-Executive Director
		Mrs. Morohunke Bammeke	Independent Non-Executive Director
		Engr. Henry Obih	Chairman, Independent Non-Executive Director
	Board Corporate	Mr.Chidi Agbapu	Non-Executive Director
2	Governance Committee (BCGC)	Alhaji Isa Inuwa	Independent Non-Executive Director
	(BCGC)	Mrs. Amaka Onwughalu	Non-Executive Director
		Chief Nelson C. Nweke	Non-Executive Director
		Mrs. Amaka Onwughalu	Chairman, Non-Executive Director
		Alhaji Isa Inuwa	Independent Non-Executive Director
		Engr. Henry Obih	Independent Non-Executive Director
3	Board Risk Committee (BRC)	Pst. Kings Akuma	Non-Executive Director
		Mr. Chinedu Okeke	Non-Executive Director
		Mrs. Morohunke Bammeke	Independent Non-Executive Director
		Mrs. Nneka Onyeali-Ikpe	Managing Director/CEO
		Alhaji Isa Inuwa	Chairman, Independent Non-Executive Director
		Pst. Kings Akuma	Non-Executive Director
4	Board Audit Committee	Chief Nelson C. Nweke	Non-Executive Director
	(BAC)	Mr. Chidi Agbpau	Non-Executive Director
		Mr. Chinedu Okeke	Non-Executive Director
		Mrs. Morohunke Bammeke	Independent Non-Executive Director
		Pst. Kings Akuma	Chairman, Non-Executive Director
		Alhaji Isa Inuwa	Independent Non-Executive Director
		Mr. Chidi Agbapu	Non-Executive Director
5	Board Credit Committee (BCC)	Engr. Henry Obih	Independent Non-Executive Director
		Mrs. Amaka Onwughalu	Non-Executive Director
		Mr. Chinedu Okeke	Non-Executive Director
		Mrs. Nneka Onyeali-Ikpe	Managing Director/CEO
		Mrs. Morohunke Bammeke	Chairman, Independent Non-Executive Director
	Board Information	Mrs. Amaka Onwughalu	Non-Executive Director
6.	Technology Committee (BITC)	Alhaji Isa Inuwa	Independent Non-Executive Director
	(BITC)	Engr. Henry Obih	Independent Non-Executive Director
		Lingi. Herity Obili	Independent Non Executive Director

i. Board Credit Committee:

This Committee functions as a Standing Committee of the Board with responsibility for Credit Management. The primary purpose of the Committee is to advise the Board on its oversight responsibilities in relation to the Bank's credit exposures and lending practices. The Committee comprises a minimum of four (4) Non-Executive Directors (including an Independent Director) and the MD/CEO. The Committee meets monthly or as the need arises. Its terms of reference include:

- (a) Exercising all Board assigned responsibilities on credit related issues.
- (b) Review and recommend credit policy changes to the full Board.
- (c) Ensure compliance with regulatory requirements on credits.
- (d) Approving credits above the Management's credit approval limit.
- (e) Tracking the quality of the Bank's loan portfolio through quarterly review of risk assets.
- (f) Measurement Committee on matters relating to Credit Management.
- (g) Consider and recommend for full Board approval, any Director, Shareholder and Insider-Related credits.
- (h) Consider exceptions to rules or policies and counsel on unusual credit transactions.

ii. Board Risk Committee:

This Committee functions as a Standing Committee of the Board with responsibility for the enterprise risk management activities of the Bank, approving appropriate risk management procedures, and measurement methodologies, as well as identification and management of strategic business risks of the Bank. It consists of a minimum of four (4) Non-Executive Directors one of whom is an Independent Director and the Managing Director/CEO.

Its terms of reference include:

- (a) Establishing the Bank's risk appetite;
- (c) Establishing and communicating the Bank's risk management framework including responsibilities, authorities and control;
- (d) Establishing the process for identifying and analyzing business level risks;
- (e) Agreeing and implementing risk measurement and reporting standards and methodologies;
- (f) Establishing key control processes and practices, including limits, structures, impairments, allowance criteria and reporting requirements;
- (g) Monitoring the operation of the controls and adherence to risk direction and limits;
- (h) Ensuring that the risk management practices and conditions are appropriate for the business environment.

The Committee meets guarterly or as the need arises. Occasionally, a joint meeting is held between the Board Credit Committee and the Board Risk Committee to review credit risk related issues.

Receive and consider recommendations from the Management Credit Committee (MCC), Asset & Liability Committee (ALCO), and Operational Risk & Service

(b) Ensuring that business profiles and plans are consistent with the Bank's risk appetite;

For The Year Ended 31 December 2021

iii. Board Audit Committee:

The Committee functions as a Standing Committee of the Board with responsibility for internal control over financial reporting, including internal and external audit. The Committee is composed of a minimum of four (4) Non-Executive Directors (including an Independent Director who chairs the Committee in line with the Central Bank's guidelines on composition of the Board Audit Committee). The Committee meets guarterly or as the need arises.

Its terms of reference include:

- (a) Ensuring the integrity of the Bank's financial reporting system.
- (b) Ensuring the existence of independent internal and external audit functions.
- (C) Ensuring the effectiveness of the internal control system, prudence and accountability in significant contracts and compliance with regulatory requirements.
- (d) Effectiveness of accounting and operating procedures, and
- Ensuring compliance with legal and regulatory requirements. (e)

iv. Board Corporate Governance Committee:

The Board Corporate Governance Committee comprises a minimum of four (4) Non-Executive Directors (including an Independent Director who chairs the Committee). The Managing Director (and in her absence, an Executive Director nominated by her) is required to attend the Committee's meetings. The Committee has oversight responsibility for issues relating to the Bank's Corporate Governance Framework. The Committee meets quarterly or as the need arises. Its terms of reference include.

- Review and make recommendations for improvements to the Bank's Corporate (a) Governance Framework.
- (b) Recommend membership criteria for the Board and its Committees.
- (C) Review and make recommendations on the Bank's key human capital policies.
- Review and make recommendations on Key Performance Indicators for the Managing (d) Director and Executive Directors.
- (e) Ensure that an independent Board evaluation exercise is undertaken annually.
- Provide oversight on Directors' orientation and continuing education programmes. (f)
- Ensure proper reporting and disclosure of the Bank's corporate governance (g) procedures to stakeholders.
- (h) Ensure proper succession planning for the Bank.

v. Board Finance & General Purpose Committee:

The Board Finance & General Purpose Committee has oversight responsibility for issues relating to the Bank's budgetary process, procurements and strategic planning. The Committee is composed of a minimum of four (4) Non-Executive Directors (including an Independent Director). The Committee meets guarterly or as the need arises.

Its terms of reference include:

(a) Review major expense lines periodically and approve expenditure within the approval limit of the Committee as documented in the financial manual of authorities;

- (b) Participate in and lead an annual strategy retreat for the Board.
- (c) Review annually, the Bank's financial projections, as well as capital and operating initiatives, including actual financial results against targets and projections.
- guidelines and the performance of the Bank's investment portfolios.
- (e) Ensure a transparent and competitive tendering process on major contracts to guarantee the best value for the Bank.
- (f) policy of the Bank.
- of the contract agreement.
- (h)
- (i) matters and ensure compliance with same.

vi. Board Information Technology Committee

The Board Information Technology Committee ("the Committee") has oversight responsibility for all issues relating to the Bank's Information Technology (IT) and digitalisation strategies, investments and risks. The Committee is also responsible for matters relating to IT governance, Cybersecurity and IT risk. The Committee is composed of a minimum of four (4) Non-Executive Directors including an Independent Director. The Chairman of the Committee is an Independent Non-Executive Director. The Committee meets guarterly or as the need arises.

Its terms of reference include:

- Digitalisation.
- (b) Provide advice on strategic direction on IT related issues.
- (c) Review IT related investments and expenditure.
- (d) Bank's digital strategy.
- (e) Review the effectiveness of the Bank's IT and cybersecurity risk identification and remediation practices, policies, controls and procedures.
- (f) and the type of customer experience delivered.
- (g) Ensure the Bank's compliance with applicable IT related laws and regulations.

The Committee was established with effect from January 1, 2022.

budgets and review on a quarterly basis with Management, the progress of key

(d) Make recommendations to the Board regarding the Bank's investment strategy, policy and guidelines, its implementation and compliance with those policies and

Review and recommend to the Board for approval, the procurement strategy and

(g) Ensure that all major contracts are carried out according to the terms and conditions

Other finance matters including recommending for Board approval, the Bank's dividend policy, including amount, nature and timing and other corporate actions.

Recommend a comprehensive framework for delegation of authority on financial

(a) Execution of the Board's strategy in relation to Information Technology and

Review IT-related innovation as well as existing and future trends that may affect the

Review the effectiveness of the Bank's overall IT enterprise architecture including the stability and reliability of the digital eco-system, the quality of IT services provided

For The Year Ended 31 December 2021

Attendance at Board and Board Committee Meetings

Records of the Directors' attendance at meetings during Year ended 31 December 2021 are provided below:

S/N	Name	Full Board	Board Credit Committee (BCC)	Board Audit Committee (BAC)	Board Risk Committee (BRC)	Board Corporate Governance Committee (BCGC)	Board Finance And General Purpose Committee (BF&GPC)
Total Number Of Meetings		9	18	7	4	12	8
1	Mr. Mustafa Chike- Obi	9	N/A	N/A	N/A	N/A	N/A
2	Pst. Kings Akuma	9	18	7	4	N/A	N/A
3	Mr. Chidi Agbapu	9	18	7	N/A	12	8
4	Alhaji Isa Inuwa	9	17	7	4	12	N/A
5	Engr. Henry Obih	9	18	N/A	4	12	8
6	Mrs. Amaka Onwughalu	9	18	N/A	4	12	8
7	Chief Nelson C. Nweke	9	N/A	7	N/A	12	8
8	Mr. Chinedu Okeke	9	18	7	4	N/A	8
9	Mrs. Morohunke Bammeke (A1)	3	N/A	N/A	N/A	N/A	N/A
10	Mrs. Nneka Onyeali- Ikpe	9	18	N/A	4	N/A	N/A
11	Mr. Gbolahan Joshua (B1)	3	N/A	N/A	N/A	N/A	N/A
12	Mr. Obaro Odeghe (B2)	6	N/A	N/A	N/A	N/A	N/A
13	Mr. Hassan Imam	9	N/A	N/A	N/A	N/A	N/A
14	Mr. Kevin Ugwuoke	9	N/A	N/A	N/A	N/A	N/A
15	Dr. Kenneth Opara	9	N/A	N/A	N/A	N/A	N/A

Notes:

Attendance records are reflective of meetings held within the Directors' appointment/retirement dates.

N/A - Not Applicable.

A1- Mrs. Morohunke Bammeke was appointed on November 18, 2021.

B1- Mr. Gbolahan Joshua retired on June 11, 2021.

B2- Mr. Obaro Odeghe retired on December 21, 2021.

Board (9)	Board Risk Committee (4)	Board Audit Committee (7)	Board Finance & General Purpose Committee (8)	Board Credit Committee (21)	Board Corporate Governance Committee (12)
28-Jan-2021	18-Jan-2021	21-Jan-2021	19-Jan-2021	20-Jan-2021	22-Jan-2021
15-Mar-2021	12-Apr-2021	15-Mar-2021	15-Mar-2021	26-Jan-2021	26-Jan-2021
26-Apr-2021	28-July-2021	13-Apr-2021	19-Apr-2021	24-Feb-2021	10-Feb-2021
31-July-2021	13-Oct-2021	30-Jun-2021	30-Jun-2021	25-Feb-2021	21-Apr-2021
5-Aug-2021		27-Jul-2021	3-Aug-2021	24-Mar-2021	31-May-2021
28-Oct-2021		4-Aug-2021	4-Aug-2021	29-Mar-2021	15-Jul-2021
24-Nov-2021		7-Oct-2021	15-Oct-2021	20-Apr-2021	23-Jul-2021
25-Nov-2021			17-Dec-2021	25-May-2021	25-Oct-2021
20-Dec-2021				16-Jun-2021	26-Oct-2021
				18-Jun-2021	7-Dec-2021
				13-Jul-2021	17-Dec-2021
				26-Jul-2021	21-Dec-2021
				25-Aug-2021	
				17-Sept-2021	
				24-Sept-2021	
				25-Aug-2021	
				17-Sept-2021	
				24-Sept-2021	
				14-Oct-2021	
				10-Dec-2021 16-Dec-2021	

Notes:

Except for the Board Credit Committee, which meets monthly or as the need arises, all other Board and Board Committee meetings are held quarterly or as the need arises. The Board Chairman is not a member of any Board Committee. Each Board Committee Chairman presents a formal report on the Committee's deliberations at subsequent Board meetings.

C. Statutory Audit Committee

The Statutory Audit Committee was established in compliance with Section 404(3) of the Companies and Allied Matters Act, 2020. The Committee has five (5) members comprising of two (2) members of the Board and three (3) members nominated by Shareholders at the 33rd Annual General Meeting. The composition remained unchanged in the 2021 Financial Year.

The Committee's primary responsibilities include:

- (i) Review the External Auditor's proposed audit scope and approach.
- (ii) Monitor the activities and performance of External Auditors.
- (iii) Review with the External Auditors any difficulties encountered in the course of the audit.
- and the External Auditors.
- General Meeting.

(iv) Review results of the half year and annual audits and discuss same with Management

(v) Present the report of the Statutory Audit Committee to Shareholders at the Annual

дu fidelitybank.

For The Year Ended 31 December 2021

Membership and attendance at Statutory Audit Committee meetings during the year ended 31 December 2021 is indicated below:

s/n	Name	Designation	Mar 15	Mar 31	Apr 19	Jul 6	Aug 4	Oct 21	Number Of Meetings	Number Attended
1	Chief Frank Onwu	Chairman/ Shareholder Representative	\checkmark	\checkmark	\checkmark	\checkmark	\checkmark	\checkmark	6	6
2	Dr. Christian Nwinia	Shareholder Representative	\checkmark	\checkmark	\checkmark	\checkmark	\checkmark	\checkmark	6	6
3	Mr. Innocent Mmuoh	Shareholder Representative	\checkmark	\checkmark	\checkmark	\checkmark	\checkmark	\checkmark	6	6
4	Pst. Kings C. Akuma	Non-Executive Director	\checkmark	\checkmark	\checkmark	\checkmark	\checkmark	\checkmark	6	6
5	Chief Nelson Nweke	Non-Executive Director	\checkmark	\checkmark	\checkmark	\checkmark	\checkmark	\checkmark	6	6

In line with best practice, the Committee meets at least once a year with the External Auditors without the presence of Management.

Members of the Statutory Audit Committee participated in the following training programme in 2021 financial year:

Statutory Audit Committee								
Improving the Performance of the Audit Committee	DCSL Corporate Services	July 29,	July 30,	1. Mr. Innocent Mmuoh				
	Limited	2021	2021	2. Chief Frank Onwu				

D. General Meetings

Fidelity Bank recognizes that its shareholders are major stakeholders in the enterprise and that General Meetings are the primary avenue for interaction between the shareholders, Management and the Board. Since shareholders collectively constitute the highest decision making organ in the Company, the Bank complies strictly with regulatory requirements and convenes at least one General Meeting (the Annual General Meeting) in each financial year, to give all shareholders the opportunity to participate in governance.

The Annual General Meetings are convened and conducted in a transparent manner and attended by representatives of the Central Bank of Nigeria, Securities & Exchange Commission, Nigerian Exchange Group, Corporate Affairs Commission, Nigeria Deposit Insurance Corporation, various Shareholders' Associations and other stakeholders.

The Board takes a keen interest in its responsibility to ensure that material developments (financial and non-financial) are promptly communicated to shareholders. The Board is also conscious of regulatory reporting requirements and routinely discloses material information to all stakeholders. To achieve this, the Bank has developed formal structures for information dissemination via direct communication to all interested parties using electronic and print media as well as its website, www.fidelitybank.ng

The Bank's Company Secretariat is well equipped to handle enquiries from shareholders in a timely manner. The Company Secretary also ensures that any concerns expressed by investors, are communicated to Management and the Board as appropriate.

E. Management Committees

In addition to the Board, Board Committees, Statutory Audit Committee and the Shareholders in General Meeting, the Bank's governance objectives are also met through the Management Committees. Each Management Committee has a formal Charter, which guides its purpose, composition, responsibilities and similar matters. Additional information on the terms of reference of management committees, is provided below:

i. Executive Committee:

The Executive Committee (EXCO) is charged with overseeing the business of the Bank within agreed financial and other limits set by the Board from time to time. This Committee is comprised of the Managing Director and the Executive Directors of the Bank. The Committee meets monthly or as required and has the following key objectives:

- (a) Ensure implementation of the Bank's Business Plan and Strategy upon approval of same by the Board;
- (b) Review budget presentations for each financial year ahead of presentation to the Board:
- (C)
- (d) Review the Bank's Budget performance at quarterly intervals and update the Board on same at bi-annual intervals;
- (e) Review the Bank's Quarterly, Half-Yearly and Full Year financial statements ahead of presentation to the Board and the Regulators;
- (f) approval limit;
- (g) Make recommendations to the Board on dividend and/or corporate actions for each financial year; and
- (h) Any other matter as the Board may direct.

ii. Asset & Liability Committee:

Membership of the Asset & Liability Committee is derived mainly from the asset and liability generation divisions of the Bank. The Committee meets fortnightly or as required and has the following key objectives:

- (a) Review the economic outlook and its impact on the Bank's strategy.
- (b) Ensure adequate liquidity.
- (c) Ensure that interest rate risks are within acceptable parameters.
- (d) Maintain and enhance the capital position of the Bank.
- (e) Maximize risk adjusted returns to stakeholders over the long term.

iii. Management Credit Committee:

The primary purpose of the Committee is to advise the Board of Directors on its oversight responsibilities in relation to the Bank's credit exposures and lending practices. The Committee also provides guidance on development of the Bank's credit and lending objectives. The Committee meets once a week or as necessary and its key responsibilities include the following:

- (a) Establishing the Minimum Lending Rate and Prime Lending Rate (PLR).
- (b) (RAAC).

Evaluate the Bank's strategy at quarterly intervals and update the Board on same;

Review and approve proposals for capital expenditure and acquisitions within its

Recommending Target Market Definition (TMD) and Risk Assets Acceptance Criteria

For The Year Ended 31 December 2021

- Pre-approval of Platform Credits (Product Papers). (C)
- Recommend Inter-Bank and Discount House Placement Limits. (d)
- Review the policies and the methodologies for assessing the Bank's credit risks and (e) recommend appropriate exposure limits.
- (f) Approve credit facilities within the Committee's approval limits and recommend for approval as appropriate, credit facilities above its approval limit.
- Review and recommend the Bank's loan portfolio limits and classifications. (g)
- Review and recommend changes to credit policy guidelines for Board approval. (h)

iv. Criticized Assets Committee:

The Criticized Assets Committee is responsible for the review and coverage of the Bank's total risk assets portfolio for quality. It also ensures that approved facilities are operated in accordance with approved terms and conditions and accelerates collection/recovery of nonperforming loans. This Committee is comprised of the Managing Director, all the Executive Directors of the Bank and key management personnel including the Chief Risk Officer. The Committee meets monthly or as required and has the following key objectives:

- (a) Review of individual credit facilities based on their risk rating and exceptions.
- Review of the loan portfolio of Business Divisions/Groups/Units bank-wide. (b)
- Review the activities and oversee the effectiveness of the Regional Criticized Assets (C) Committees.
- (d) Review of collateral documentation to ensure compliance with approvals.
- Approval of portfolio classification/reclassification and levels of provisioning. (e)
- Approval of loan transfers to any committee or persons for recovery action. (f)
- Continuously review and evaluate recovery strategies on each account, and (g) recommend alternative strategies on an account-by-account basis.
- (h) Review the performance of loan recovery agents, and other third party agents assigned recovery briefs with the objective of delisting non-performers.
- Consider and recommend collateral realization on defaulting accounts. (i)
- Recommend for EXCO or Board approval, waivers and concessions and propose (j) amounts to be paid as full and final settlement by defaulting borrowers.
- Recommend interest suspension for non-performing accounts on a case-by-case (k) basis.

v. Monthly Performance Review Committee:

The Committee meets monthly or as necessary and has the following key objectives:

- (a) Review the Bank's monthly performance.
- Monitor budget achievement. (b)
- (C) Assess the efficiency of resource deployment in the Bank.
- (d) Review products' performance.
- Reappraise cost management initiatives. (e)
- Develop and implement a framework for measuring performance in the Bank. (f)
- Develop Key Performance Indicators (KPI) for business and support units. (g)
- Determine the basis for rewards and consequence management. (h)

vi. Quarterly Business Review Committee:

This Committee meets quarterly or as necessary and has the following key objectives: (a) Review the Bank's guarterly performance.

- Monitor budget achievement. (b)
- (C) Assess efficiency of resource deployment in the Bank.
- Review product performance. (d)
- (e) Reappraise cost management initiatives.
- (f) Develop and implement a framework for measuring performance in the Bank.
- Develop Key Performance Indicators (KPI) for business and support units in the Bank. Determine the basis for rewards and consequence management.
- (g) (h)

vii. Operational Risk & Service Measurement Committee:

The Operational Risk & Service Measurement Committee meets monthly or as necessary and oversees all matters related to operational risk and service delivery in the Bank.

The Committee is charged with the following key responsibilities:

- (a) Ensuring full implementation of the risk management framework approved by the Board of Directors.
- (b) Monitoring the implementation of policies, processes and procedures for managing operational risk in all of the Bank's material products, activities, processes and systems.
- (c) Ensuring that clear roles and responsibilities are defined for the management of operational risks throughout all levels of the Bank, including all Business and Support Units.
- (d) Providing support to the Chief Risk Officer and Chief Compliance Officer to ensure that a culture of compliance is entrenched throughout the Bank.

viii. Sustainable Banking Governance Committee:

implementation of the Sustainable Banking Policies and Guidance Notes.

The Committee is responsible for the following:

- Oversee the implementation of the Environmental and Social Management Systems. (a)
- Oversee the implementation and management of the Bank's environmental and (b) social footprint as it concerns:
- (i) Energy and water conservation.
- Waste management. (ii)
- Sustainable procurement. (iii)
- Stakeholder engagement. (iv)
- (C)
- (i) Promotion of equality of opportunity and diversity.
- Occupational health and safety. (iii)
- Grievance mechanism and related issues. (iii)

fidelitybank

The Sustainable Banking Governance Committee meets every two months and oversees

Oversee the implementation of other sustainability issues in the Bank as it relates to:

For The Year Ended 31 December 2021

- (iv) Financial inclusion and literacy.
- Corporate Social Responsibility. (V)
- (vi) Collaborative partnership.
- (vii) Capacity building.
- Review the Bank's environmental and social performance and progress. (d)
- To review and advise the Board on the Bank's Sustainability progress. (e)

ix. Information Technology (IT) Steering Committee

The Committee advises Management on the technology trends in the banking industry and ensures that IT initiatives and proposed projects help in achieving the strategic goals and objectives of the Bank. The Committee also provides leadership in information security and protection of the Bank's Information assets. The Committee members advise and prioritize the development of information security and Information Technology (IT) initiatives, programmes, projects and policies.

The Committee is comprised of the Executive Director, Chief Operations and Information Officer (who serves as the Chairman), the Chief Compliance Officer, Chief Technology Officer, Divisional Head, Operations, Chief Human Resources Officer and the Chief Information Security Officer (CISO). Other Committee members include key Divisional and Unit Heads.

The responsibilities of the Committee include the following:

- (a) Steer the Bank's business to profitability through technology;
- (b) Reviews, monitors and enforces implementation of the Bank's IT strategy;
- Reviews short to mid-term trends and makes recommendations (C)
- Harmonizes all IT related budget entries from other Departments with the provisions (d) in the IT budget;
- (e) Serves as support and advisory to the Executive Committee on IT and Information Security matters:
- Assesses the criticality of IT spend; (f)
- Reviews and monitors IT budget implementation; (g)
- Serves as a governing council/steering committee for Information Security (h) Management System:
- Resolves issues or conflicts that, if unresolved, would jeopardize the successful (i) completion of approved IT initiatives and programmes;
- Makes recommendations on resources required to implement proposed IT initiatives (i) and programmes;
- Reviews the performance and effectiveness of IT activities; and (k)
- (l) Ensures IT leadership meets on a quarterly basis with the Bank's user groups to further align IT initiatives with business needs.

x. Information Security Steering Committee

The Central Bank of Nigeria (CBN) through its issuance of the Risk-Based Cyber Security Framework mandated Deposit Money Banks (DMBs) to establish cyber security governance and ensure it becomes an integral part of the organization's Corporate Governance.

The Information Security Steering Committee (ISSC) is a key instrument of this governance function. The existence of a strategic governing body is important in ensuring the alignment of cyber security investments and initiatives with business strategy and technology requirements.

The Information Security Steering Committee is chaired by the Managing Director/CEO and the Committee members include the Executive Director - Chief Operations and Information Officer, Chief Compliance Officer, Chief Risk Officer, Chief Technology Officer, Chief Financial Officer, and Chief Information Security Officer, who acts as the Secretary to the Committee. Other members include Divisional Heads of key divisions and Heads of various IT units.

The role of the Committee includes the following:

- (a) Provide strategic direction and governance on cybersecurity to the Bank by ensuring that effective cyber security policies, procedures and initiatives are established and updated in line with the changing risk landscape.
- (b) Ensure alignment of cyber security projects with technology and corporate strategy.
- (c) Resolve strategic level issues and risks in relation to cyber security which may arise from existing or new/proposed business initiatives.
- (d) Evaluate, approve, and sponsor institution-wide security investments; Review the justifications and business cases for security investments and ensure that proposed security projects are aligned with the Bank's strategic direction.
- (e) Ensure adequate investment prioritization and cyber risk management.
- (f) In consultation with senior management, oversee regulatory compliance with respect to cyber security, to ensure that the Bank complies with all extant regulations to avoid the risk of non-compliance.
- (g) Approve or reject changes to projects with high impact on timelines and budget.
- (h) Assess the progress on projects and provide relevant reports on same to executive management.
- Advise and provide guidance on issues relating to cyber security projects. (i)
- Review and approve final project deliverables. (j)
- (k) Manage the relationship between the cyber security function and respective business units.

Note:

Management Committee Meetings are held weekly, fortnightly, monthly or quarterly per the terms of reference of each Committee or as the need arises. The Bank diligently submits its financial reports quarterly, half yearly and annually to the Securities & Exchange Commission and Nigerian Exchange Group for publication following approval by the Central Bank of Nigeria as appropriate.

For The Year Ended 31 December 2021

(F) Governance And Management

Fidelity has adopted various policies which define acceptable standards of behavior in the organization.

These include the following:

- (a) Code of Business Conduct and Ethics Policy.
- (b) Directors Code of Conduct Policy.
- Insider Trading Policy. (C)
- (d) Whistle-blowing Policy.
- (e) Remuneration Policy.
- Shareholders Complaints Management Policy. (f)

(a) Code of Business Conduct and Ethics Policy

The Code of Business Conduct and Ethics ("the Code") is an expression of the Bank's core values and represents a framework for guidance in decision-making. The main objectives of the Policy are to:

- Demonstrate the Bank's commitment to the highest standards of ethics and business (i) conduct: and
- (ii) Govern the Bank's relationship with its stakeholders including employees, customers, suppliers, Shareholders, competitors, the communities in which it operates and the relationship with each other as employees.

The Code requires all Directors, significant Shareholders, officers and employees of the Bank to avoid taking actions or placing themselves in positions that create or could create the appearance of conflict of interest, corruption or impropriety. The Bank must also protect the privacy of its customers' financial and other personal information. The Code provides basic guidelines of business practice, professional and personal conduct that the Bank expects all employees to adopt and uphold as members of Team Fidelity. Employees are also expected to comply with other policies referred to in the Code, additional policies that apply to their specific job functions, and the spirit and letter of all laws and regulations.

At the beginning of each year and upon resumption, all employees are required to formally disclose that they have no material or any other conflicting interest as well as declare their interest in any account, customer, transaction or person who is a party to a contract or proposed contract with the Bank.

The Chief Audit Executive has the primary responsibility of enforcing the Code subject to the supervision of the Ethics Committee and the Board Audit Committee. The execution of disciplinary actions and sanctions for infringement of the Code are guided by the Bank's disciplinary procedures as documented in the Staff Handbook.

(b) Directors' Code of Conduct Policy

At the Board level, the Board of Directors adopted the Directors' Code of Conduct Policy, which sets out the ethical standards that all Directors are expected to comply with. Directors have a duty to oversee the management of the business and affairs of the Bank. In carrying out this duty, Directors are required to act honestly, in good faith and in the best interest of the Bank at all times. All Directors are expected to execute an annual attestation to adhere strictly to the Code and formally declare their interest, if any, in any contract or transaction to which the Bank is a party.

(c) Insider Trading Policy (Dealing in the Company's Securities)

The Bank has a formal Insider Trading Policy that prohibits all "Insiders" and their "Connected Persons" (as defined in the Policy) from dealing in the Company's securities at certain times. The provisions of the Policy are based on terms no less exacting than the standards defined in the Listing Rules of the Nigerian Stock Exchange. The objectives of the Policy include the following:

- (i) Promote compliance with the provisions of the Investments and Securities Act (ISA) and the Listing Rules of the Nigerian Stock Exchange;
- (ii) Ensure that all persons to whom the policy applies (affected persons), who possess material non-public information do not engage in insider trading or tipping.
- (iii) Ensure that all the Bank's employees and Directors comply with utmost secrecy and Bank; and
- (iv) Protect the Bank and its staff from reputational damage and penalties that may management of insider trading activities.

The Policy has been communicated to all persons to whom it is applicable including Employees, Directors and members of the Statutory Audit Committee. The Company Secretary periodically notifies affected persons of when trading in the Bank's securities is permitted (Open Periods) or prohibited (Blackout Periods).

The Bank has established a mechanism for monitoring compliance with the Policy and affected persons are required to notify the Company Secretary of transactions undertaken on their accounts in the Bank's securities.

Enquiries are also made to confirm the Directors compliance with the Policy and in event of non-compliance, the reasons for same and the remedial steps taken. In addition to being hosted on the Bank's website and SharePoint Portal (an internal web-based application), the Policy is circulated to all affected persons on a regular basis.

(d) Whistle-blowing Policy

Fidelity Bank Plc requires all Employees, Directors, Vendors and other Stakeholders to conduct themselves with the utmost fidelity and good faith in their dealings with the Bank and its stakeholders at all times. The Bank's Whistle-Blowing Policy and Procedures therefore aim to strengthen its corporate governance and risk management architecture whilst enhancing value for all stakeholders.

To this end, internal and external stakeholders are encouraged to report their concerns about any ostensibly unethical behaviour to enable the Bank investigate and address same appropriately.

The Bank recognizes the need for protection of whistle-blowers and takes all reasonable steps to protect their identity. The Bank also appreciates the importance of utmost confidentiality in these situations and has developed various anonymous channels for reporting unethical behaviour.

The Bank has provided the following reporting channels to ensure that all ethical issues can be reported to the Ethics Committee directly or anonymously, through the following media:

2007, the Securities and Exchange Commission's Code of Corporate Governance

confidentiality on all information which they receive as a result of their position in the

be imposed by regulators as a result of improper identification, disclosure and

For The Year Ended 31 December 2021

- Email to ethicscommittee@fidelitybank.ng i.
- ii. Visit www.fidelitybank.ng/whistle-blowing
- iii. Call 0700-3433-5489 (Fidelity True Serve)

A policy statement on whistle-blowing is available on the Bank's website along with a whistle-blowing form, to ease the reporting process. These can be accessed at: https://www.fidelitybank.ng/whistle-blowing

The Board is responsible for implementation of the Policy and communication of same to stakeholders. To facilitate implementation of the Policy, the Bank has established an Ethics Committee comprised of staff drawn from key areas of the Bank including Operations, Legal, and Human Resources.

The Ethics Committee is responsible for receiving and evaluating whistle-blowing reports, deciding the nature of the action to be taken, reviewing the report of any enquiry arising from a whistle-blowing report, providing feedback on the outcome of investigations to the whistle-blower (where the whistle-blower has provided a means of communicating with him/her).

The Ethics Committee also provides updates on whistle-blowing incidents to the Board Audit Committee on a guarterly basis, through the Chief Audit Executive. In addition, the Chief Compliance Officer renders periodic returns on whistle-blowing incidents to the Central Bank of Nigeria and Nigeria Deposit Insurance Corporation as appropriate.

(e) Staff Remuneration Policy

The Bank's remuneration policy is designed to establish a framework that is consistent with the Bank's scale and scope of operations and is aligned with leading corporate governance practices. The policy reflects the desire to sustain long-term value creation for shareholders and focuses on ensuring sound corporate governance.

The policy aims to motivate the workforce and enable the Bank attract and retain employees with integrity, ability, experience and skills to deliver the Bank's strategy; Promote compliance with global regulatory trends and governance requirements, with emphasis on long-term sustainability; Align individual rewards with the Bank's performance, the interests of its shareholders, and a prudent approach to risk management, whilst ensuring that remuneration arrangements are equitable, transparent, well communicated, easily understood, aligned with the interest of shareholders and adequately disclosed.

The guiding principles that underpin the Staff Remuneration Policy include the following:

- Remuneration and reward strategies are set at levels that enable the Bank attract, (i) motivate and retain employees with the skills required to efficiently manage the operations and growth of the business;
- Performance goals are aligned to shareholders' interests and ensures that the Board (ii) makes prudent decisions in deploying the Bank's resources to generate sustainable growth:
- (iii) The Bank's performance-based incentive programs are aligned to individual performance and the overall performance of the Bank. This approach drives a high performance culture that rewards individual contributions and the achievement of business results that enhance shareholder value.

The Bank is in compliance with the provisions of the Pension Reform Act, 2014 (the Act) and continues to meet its statutory obligations to all employees as provided in the Act.

(f) Shareholders' Complaints Management Policy

The objectives of the Policy include:

- (ii) Handle complaints by Shareholders, Stakeholders, and Customers in relation to Fidelity Bank's shares.
- (iii) Provide an avenue for Shareholder communication and feedback.
- (iv) Recognize, promote and protect Shareholders' rights, including the right to comment and provide feedback on service.
- (v) Provide an efficient, fair and accessible framework for resolving Shareholder complaints and feedback to improve service delivery.
- (vi) Inform Shareholders on the Shareholder feedback handling processes.
- (vii) Establish a framework to guard against trade manipulation, accounting frauds, Ponzi
- (viii) Establish and maintain an electronic complaints register and provide information on a quarterly basis to the NSE in line with regulations.
- (ix) Protect the Bank from sanctions from regulatory bodies and ensure strict compliance by the responsible parties.

(g) Gender Diversity

Fidelity Bank is an equal opportunity employer and is committed to promoting gender diversity in the work place. The Bank recognizes that women have different skill sets, viewpoints, ideas and insights which will enable the Bank serve a diverse customer base more effectively.

(h) Fraud & Forgeries

In accordance with the CBN Code of Corporate Governance, frauds and forgeries recorded in 2021 were as follows:

Fraud and Forgeries Summary								
Fraud and Forgeries	2021	2020						
Number of Fraud Incidents	3,005	1,025						
Amount Involved (Naira)	650,877,925	135,081,915						
Amount Involved (US Dollars)	30,000	248						
Actual/Expected Loss (Naira)	40,508,962	22,248,260						
Actual/Expected Loss (US Dollars)	30,000	-						

Ensure compliance with the provisions of the SEC Rules relating to Complaints Management Framework, the Rules and Regulations made pursuant to the ISA, the rules and regulations of Securities Exchanges and guidelines of public companies/ recognized trade associations as well as other applicable regulatory requirements.

schemes and such other complaints as may be determined by SEC from time to time.

For The Year Ended 31 December 2021

(i) Governance And Compliance

The Chief Compliance Officer of the Bank is charged with the responsibility of monitoring the Bank's compliance with all applicable legislation including the Code of Corporate Governance issued by the Central Bank of Nigeria. The Chief Compliance Officer and the Company Secretary submit periodic returns on the various governance Codes to the Central Bank, Nigerian Exchange Group, Securities & Exchange Commission and Nigeria Deposit Insurance Corporation as appropriate.

(j) Clawback Policy

In accordance with the provisions of the Nigeria Code of Corporate Governance issued by the Financial Reporting Council of Nigeria, Fidelity Bank has adopted a formal Clawback Policy which allows the Board to require, in specific situations, the reimbursement of shortterm or long-term variable pay benefits, pay-out or gain received by a Covered Person that is later found to be underserved, excessive or wrongfully paid. The key objectives of the policy include:

- (a) To enable the Bank recover from any current or former Covered Persons, any incentive-based compensation paid or payable, that was determined, in whole or in part, based on any financial or operating results of Fidelity Bank, and which turns out to have been erroneously or excessively awarded to the Covered Persons, due to material noncompliance with any accounting or financial reporting requirement under applicable laws or wrongful act committed.
- (b) Promote compliance with global regulatory trends and corporate governance requirements, with emphasis on long-term sustainability.
- (c) Align Covered Persons' remuneration with the Bank's performance, shareholders' interests, and a prudent approach to risk management, while avoiding any excessive or erroneous pay out.

There was no incident of clawback during the reporting period.

(k) The Company Secretary

The Company Secretary plays a key role in ensuring that Board procedures are complied with and that Board members are aware of and provided with guidance as to their duties and responsibilities. The Company Secretary is responsible for the following:

- Ensuring that the applicable rules and regulations for the conduct of the affairs of (i) the Board are complied with.
- (ii) Provision of facilities associated with maintenance of the Board or otherwise required for its efficient operation.
- (iii) Provide a central source of guidance and advice to the Board on matters of ethics and implementation of the Codes of Corporate Governance, as well as providing administrative support to the Board and Board Committees.

- (iv) Coordinating the orientation, induction and training of new Directors, and the continuous training of existing Directors.
- and administration of other strategic issues at the Board level.
- decisions for implementation.
- (vii) Update the Board and Management on contemporary developments in corporate governance.

The Company Secretary also acts as a liaison between the Shareholders, the Bank's Registrars and the Investor Relations Desk and ensures timely communication with Shareholders in relation to issuance of shares, calls on shares, replacement of share certificates, managing of shareholding accounts, dividend payment, and production and distribution of annual reports amongst others. The Board is responsible for the appointment and disengagement of the Company Secretary.

(v) Assist the Chairman and Managing Director/CEO to formulate the annual Board Plan

(vi) Organize Board/General meetings and properly record and communicate the

Fidelity

For Banking **That Suits** Your Lifestyle, We're Here For You

How large is your appetite for greatness? No matter how big your plans are, we can accommodate your dreams and help bring them to life.

Visit fidelitybank.ng to discover more

We Are Fidelity, We Keep Our Word Contact Us: 0700 3433 5489 true.serve@fidelitybank.ng



Fidelity Bank Plc rottow us 👔 😋 🛅 🙆 🕒 www.fidelitybank.ng



We understand the significant role we play in driving economic growth in Nigeria especially through our lending activities and the likely undesirable impact such investment can present to the environment and our people if not adequately managed.



"

Sustainability Report 2021

Commitment to Environmental Social Governance

Fidelity Bank recognizes that its longevity depends on its tenacity and discipline to conform to sound Environmental Social Governance practices. As a purpose driven institution, we embrace the concept of Sustainable Development while aligning same with the vision to be the number one Bank in every market we serve and every branded product we offer. Fidelity Bank remains committed to delivering value edge products and services with the goal of achieving outstanding business growth, innovation and performance in the most sustainable manner.

We understand the significant role we play in driving economic growth in Nigeria especially through our lending activities and the likely undesirable impact such investment can present to the environment and our people if not adequately managed. We therefore commit to ensuring that our lending decisions meet the tripod objectives of economic viability, environmental responsibility and social relevance. This way, we continue to ensure that the costs of economic development do not fall disproportionately on those who are poor or vulnerable, that the environment is not degraded in the process, and that renewable natural resources are managed sustainably. With this understanding, Fidelity Bank will continue to observe relevant local and international standards such as the Nigerian Sustainable Banking Principles (NSBP), Equator Principles, the International Finance Corporation's (IFC) Performance Standards, World Bank Environment Health Safety Guidelines and other best practice standards in managing environmental and social risks in our operations as well as that of clients we finance.



Managing Environmental and Social (E&S) Risks in Clients' Businesses

At Fidelity Bank, we understand that our clients' projects/operations are exposed to environmental social governance issues hence our lending decisions could, in uncontrolled circumstances, produce negative environmental and social impacts. Consequently, we have developed systems and processes to identify, assess, mitigate, monitor and report such impacts. Our comprehensive E&S Risk Management System which is well entrenched in the Bank's Credit processes, affords the Bank the opportunity to help clients secure longterm sustenance of their businesses. By so doing, we meet our own objective of engaging in responsible banking. In line with the strategic aspiration to become a Tier 1 Bank, the Bank aspires to be a leader in the provision of sustainable financing products by ensuring Environmental Social and Governance criteria remains a major consideration in product development and all client engagements.

Compliance with Equator Principles

Equator Principles (EPs) is a global risk management framework for identifying, assessing and managing environmental and social risks in project finance. The EP framework is the financial sector's leading voluntary standards, which also builds on the International Finance Corporation's (IFC) Performance Standards (PS) and the World Bank Group's Environmental, Health & Safety (EHS) Guidelines.

The EP has been updated over the years thereby enhancing its requirements ensuring its fit for purpose, with increased focus on Sustainable Finance and generally Sustainability. Fidelity Bank joined the Equator Principles community in November 2012 and is committed to implementing the Equator Principles through internal environmental and social risk management policies. The latest version, the EP 4, which came into effect on October 1, 2020 has been adopted by the Bank.

As part of the structure to mainstream E&S issues in our lending processes, our Sustainable Banking Department, which operates out of the Risk Management Directorate reviews project related applications above the threshold of US\$10m as stipulated by the EPs while also reviewing other applications below this threshold in line with other national and international requirements.

Fidelity Bank has continued to strengthen its environmental and social risk management systems. The environmental and social risk assessment procedures form an integral part of the Bank's credit analysis process. Every business-related credit is screened against a set of Environmental and Social Risk criteria and then classified based on category definitions. Measures to mitigate identified risks are presented as part of loan preconditions and covenants. Fidelity Bank has also instituted measures including maintaining a robust database that supports effective monitoring and reporting on credits assessed to E&S requirements. Although physical monitoring activities were impaired by the COVID-19 pandemic in 2020 and most part of 2021, physical monitoring to project sites resumed later in the year while still relying on monitoring through the receipt of regular reports from customers and supported by virtual meetings (where required). When engaging with our customers, we endeavor to provide education on approaches to achieving long-term sustainability through identification and management of Environmental Social Governance risks and opportunities.

As part of its routine roles, the Sustainable Banking Department organizes capacity building programs across the Bank covering the Board, Management and other employees. The Department circulates quarterly bank-wide internal communication to promote sound environmental and social risk management culture and awareness among staff.

The Department also delivers Environmental and Social Risk Management training modules at all staff induction programs, the Bank's Thursday lecture series and E-Learning portal assignments and quizzes for all staff.

As a financial institution adopting the EPs, Fidelity Bank undertakes not to support projects where the borrower will not, or is unable to, comply with the environmental and social requirements arising from the application of the EPs. As part of our E&S assessment procedures, we classify projects in line with the International Finance Corporation's Performance Standards for project categorization as follows:

- Category A: Projects with potential significant adverse social or environmental impacts that are diverse, irreversible or unprecedented.
- Category B: Projects with potential limited adverse social or environmental impacts that are few, generally site-specific, largely reversible and readily addressed through mitigation measures; and
- Category C: Projects with minimal or no social or environmental impacts.

Below, we report our project finance activity, in line with Equator Principle IV requirements for the period, January 1 to December 31, 2021. During the review period, Fidelity Bank did not participate in any project-related refinance and project-related acquisition finance, project finance related advisory services, project-related corporate loans and bridge financing, as defined in the Equator Principles:

Project Finance - Regional Reporting

0

2

0

2

Project Finance - Independent Review

E&S Risk

Categories

R

0

0

0

0

С

0

0

0

0

Project Finance - Sector Reporting

Sector		E&S Ris ategori	Region	
	Α	В	С	
Mining	0	0	0	Americas
Infrastructure	0	0	0	Europe, Middle
Oil and Gas	0	0	0	East and Africa
Power	0	0	0	Asia and
Others	2	0	0	Oceania
Total	2	0	0	Total

Project Finance - Country Designation

Designation	E&S Risk Categories				E&S Risk Categories			
	Α	В	С		Α	В	С	
Designated Countries	0	0	0	Yes	2	0	0	
Non-Designated Countries	2	0	0	No	0	0	0	
Total	2	0	0	Total	2	0	0	

Managed SME Scheme As A Vehicle For Poverty Reduction

For us at Fidelity, we see MSMEs as vehicles for economic development both at local and global levels and this has continued to drive our commitment towards ensuring that we support Nigerian MSMEs to grow and transform their businesses for phenomenal success. Indeed, in Nigeria, MSMEs are vehicles for poverty reduction because they employ 60-80% of the workforce, diversify the revenue base of the economy, increase foreign exchange earnings, and provide inputs for large companies on a sustainable basis.

It is based on the foregoing that we have continued to strengthen the key pillars of our SME banking business to help us drive our objective of positioning Nigerian MSMEs for sustained business growth. Our suit of offerings for them has continued to make us the bank of choice for Nigerian MSMEs. These offerings entail:

- MSMEs.
- that provide funding to MSMEs at very low interest rates.
- Nigeria.

Overall, our focus is to support MSMEs to build and transform their businesses for phenomenal success and in doing this we contribute significantly to poverty reduction in our beloved country.

Contributing To Greenhouse Emissions Reduction

Fidelity Bank in its commitment to pursue greenhouse gas emission reduction continues the adoption of Sustainable Power Solution with the installation of solar hybrid power in part of the Head Office and some Lagos Branches. To fulfil the requirements of our environmental strategy, which is geared towards the adoption of cleaner energy and efficient resource use, electronic equipment such as air conditioners are being replaced with low energy consuming variants while we continued in the use of LED lighting across the Bank. Again, the Bank continued its strict implementation of the early closure policy, which mandates Branch Management to shut down power by 6pm at the Branch Offices, and thus reduce power consumption from fossil fuels and associated carbon emissions.

Capacity Building - this is perhaps the most important panacea to the problem of MSMEs in Nigeria. We ensure that they are well equipped with the relevant business management skills and understand how to take their businesses to the next level. To this extent, we have in place a well-rounded MSME academy that is manned and supported by experienced business management experts and consultants who provide support to

Access to Finance - we understand that funding is the oxygen any business requires to survive. MSMEs are peculiar because they typically have low capital and limited access to funding. Indeed, most MSMEs are cost sensitive. Given our deep understanding of these needs, we have continued to develop a suit of low-cost risk asset and liability products that enables SMES save cost, access funding, and ultimately become profitable. For instance, we have a range of collateral free lending products we have developed to enable MSMEs access funding. These loans come at very low rates and require no collateral. We also have strategic partnerships with Development Finance Institutions

Access to Market - we support MSMEs' access to markets to sell their products and services. In this vein, we on a regular basis organize business matchmaking events to enable them network and strike business partnerships. We also organize, in partnership with bilateral chambers of commerce, incoming and outgoing trade missions where MSMEs are given the opportunity to access export markets outside the shores of

The employee split-work policy resulting from the pandemic, which continued to mid-2021 reduced home-to-work commuting in the first half of the year. Fidelity Bank while observing all social distancing rules and safety practices continued to maintain its fleet of staff buses, which offers well over 600 members of staff free home-to-work commuting services every workday minimizing the number of vehicles driven by staff and the associated GHG emissions. While this gesture serves to promote employee welfare, it also contributes to the Bank's overall greenhouse emission reduction.

Guided By The International Bill On Human Rights

Fidelity Bank is committed to upholding Human Rights and has continued to identify with the International Bill on Human Rights in line with the conventions of the International Labour Organization.

Our Human Rights Policy defines the Bank's commitment to upholding human rights standards and includes a non-discrimination policy, which prohibits the use of child labour, forced labour and discrimination on grounds of religion, gender, race, tribe, age, physical challenge, or economic background. To demonstrate this resolve, the Bank in dealing with employees, suppliers and third-party contractors, ensures fair treatment without any form of discrimination or disregard for human rights.

Our Diversity Policy articulates a corporate culture which not only supports workplace diversity and inclusiveness but also recognizes that employees at all levels of the Bank have a role and responsibility for fulfilling this objective.

The representation of employees per employee category in each of the following diversity groups as at December 31st, 2021 are as summarized below:

Gender Distribution of Employees		Age Group Distribution				
Gender	Percentage Representation (%)	Age	(%) Representation			
Female	46%	21 - 25	5.9%			
Male	54%	26 - 30	23.3%			
Total	100%	31 - 35	11%			
Board Seat - Ge	nder Composition	36 - 40	26%			
Gender	Percentage Representation (%)	41 - 45	22.6%			
Female	23%	46 - 50	8.8%			
Male	77%	51 - Above	2.4%			
Total	100%	Total	100%			

Fidelity Bank is committed to the development of an engaging and inclusive work environment with the objective of ensuring employability, skill development and fair remuneration. Our training institute, Fidelity Crest Academy, organizes different capacity training programs for employees.

Below is the average hours of training per annum per employee by employee category:

Level	Number of Hours
ET - MGR:	84hrs
SM - GM:	198hrs
ED	254hrs

In her continued bid to support employee welfare, Fidelity Bank has a number of compensation benefits accessible to all employees irrespective of gender. The benefits include Share of Profit and/or Dividend, yearly provision of Essential Commodities (Essenco), Status Car, Study Leave, HMO, Reimbursement of Certification Courses Exam Fees, Burial Support, Wedding Grant, Professional & Club Membership, Offshore Trainings, Personal Loans, Maternity Leave, annual medical check-up, COVID19 patients special medical support and arrangement for immunization of staff.

Fidelity Bank maintains effective Whistle Blowing policies, and grievance mechanism policies for prompt identification and remediation of grievances. Again, our HR Clinic initiative has continued to provide an interactive one-on-one meeting between the HR team and employees bank-wide. This initiative creates opportunity for feedback on HR processes, counselling to staff (including stress management) and promotes freedom of expression.

Fidelity Bank also ensures that human rights considerations are given due attention during lending decisions and same standards are embedded in contract agreements including the service level agreements of vendors.

Health Policies

The Bank, in its commitment to supporting good health and wellbeing of staff, considers her workforce as a critical and strategic asset that is pivotal to providing the needed competitive advantage for sustainable business success. This commitment to drive high standards in health and safety management led to the upgrade of the Bank's certification from the British Standard OHSAS 18001 on Occupational Health and Safety Management Systems to ISO45001 and annual re-certification in 2021.

Fidelity Bank's Corporate Membership of the British Safety Council, an Occupational Health and Safety Standards organization based in the UK provides the necessary benchmark to keeping staff healthy and safe at work. To drive compliance and guidance, the Bank has institutionalized the functions of a robust Occupational Health and Safety Management Systems and has bank-wide, health & safety champions as well as fire wardens responsible for the day-to-day management of diverse Health and Safety concerns in the Bank. The Health & Safety champions and fire wardens are made to undergo regular training in order to update their skills, and have been certified by the World Safety Organization to enable broad application of compliance measures and adherence to global best practices in Occupational Health and Safety(OHS).

Awareness is cardinal to sustainable Health and Safety practices in the Bank. In alignment with best practices, awareness materials on Health and Safety issues are communicated to all employees regularly, while formal trainings are conducted during the Bank's Thursday Lecture series. Further training is also conducted through E-learning platforms, and this offers participation to all employees, with immense benefit to the Bank. During the year 2021, there was no recorded case of occupational related fatality or injury in the Bank.

A. HIV/AIDS

The Bank has continued to enforce its policy of non-discrimination against any employee or customer based on their HIV/AIDS status. Employees living with HIV/AIDS have the right to confidentiality and privacy concerning their HIV status. Except where required by law to disclose to specific people or with the express consent of the employee, all medical information regarding employees with HIV/AIDS are kept strictly confidential. However, the Bank's standard incapacity procedures are usually applied in the event of a noticeable deterioration in the health of an employee living with HIV/AIDS matched by a decisive impact on the employee's work ability.

B. COVID-19

Fidelity Bank continued its efforts toward the preservation of the health and wellness of its staff and customers in 2021. As the COVID -19 pandemic lingered into 2021, the Bank sustained compliance with the safety guidelines and protocols from the Government. Facemasks and hand sanitizers were made available to all staff. Surfaces were disinfected regularly, thermometers used and sanitizers made available for all visitors to the Bank and the required social distancing requirement complied with in our Banking Halls and at all our facilities. The ongoing split-work practices from 2020 allowing only 30 percent and later 50 percent of its workforce onsite was maintained till half year 2021. However with increased economic activities as well as wide coverage of vaccination by staff, the Bank resorted to full capacity onsite for the rest of 2021.

Fidelity Bank continued to sponsor the PCR test for staff who were exposed to the virus. Staff that are positive are availed a palliative to get treatment/medication and any staff with life threatening symptoms are referred to one of the specialized hospitals recommended by Government for treatment at the bank's cost.

Empowering And Creating Opportunities For Women

Fidelity Bank recognizes that women are often prevented from realizing their economic potentials because of gender inequity. The Bank is therefore committed to creating opportunities for them in its employment as well as through lending and advisory activities. The Bank's gender diversity policy framework provides the structural entrenchment of gender diversity within the Bank to actively facilitate a more diverse and representative workforce.

In fulfilment of the requirement of Fidelity Bank's Women Economic Empowerment Policy and the Central Bank of Nigeria's requirements, Fidelity Bank ensures adequate female representation in its workforce. The appointment of its first female MD/CEO effective January 01, 2021 is one of the Bank's several decisions to support the empowerment of its female employees. As at December 31st, 2021, Fidelity Bank had 46% female representation in its total workforce. The Bank at the end of 2021 also had 23% women representation on the full Board and 25% of all executive directors being women. Also given the Bank's commitment to ensure equity in employee development, 51.9% of total expenditure on capacity building was spent on female employees. In addition, female employees are given adequate access to the staff health care program as well as financing schemes available in the Bank.

Fidelity Bank entered strategic partnership with ImpactHER – an NGO focused on supporting female entrepreneurs in Nigerian and the West African Region. Our partnership with ImpactHER is in keeping with the Capacity Building pillar of HER-Fidelity – our new proposition for Nigerian women-led MSMEs. Consequently, we organized a digital skills training programme for women-led MSMEs in Nigeria. The first stream of the programme, which was facilitated by subject matter experts from Google was virtual and had several

aspiring and existing women entrepreneurs in attendance. This digital training programme will continue in 2022 and beyond.

Similarly, in 2021, we obtained Management approval to provide loans to women-led MSMEs at discounted interest rates. We have also continued to use our 30-minutes Capacity Building radio program, the Fidelity SME Forum, as a platform for showcasing and encouraging women entrepreneurs. During the period, about 35% of the guest speakers on the show were women.

Timely Reporting And Transparent Disclosures

Relevant statutes and codes guide Fidelity Bank on Corporate Governance including the Company and Allied Matters Act (2020). Fidelity Bank seeks to provide accurate and timely information regarding its lending and advisory activities as well as more general information in accordance with its corporate governance practices.

The Bank recognizes the importance of disclosure of information, for itself and its clients, as a means of managing environmental, social and governance risks. To guard against the risk of financial crime within our business, we focus on training our employees, strengthening our screening systems and ensuring that our policies and procedures are effective and up to date.

Code Of Ethics And Insider Dealing

Fidelity Bank continues to pride itself in its long-standing good professional and ethical reputation sustained through a combination of policies, systems, and cultural practices. The Bank has a Code of Business Conduct and Ethics Policy, which clearly communicates the Bank's zero tolerance to corruption, money laundering, bribery, abuse of office and similar transgressions.

The Bank's Ethics Committee, ensures that the provisions of this Policy are communicated to all staff at the start of each year and periodically during the year, followed by individual staff attestation to comply with the provisions. Trainings on ethics and bribery/anti-corruption are a part of the Bank's induction programme for new staff and periodic lectures on ethics are held to ensure ethical standards are enshrined in staff. Staff members have become increasingly aware of the need to maintain high ethical standards in pursuit of their daily activities and engagement with colleagues, customers, and stakeholders.

The Bank has also adopted integrity test techniques to test how staff will behave in certain circumstances and this is used to appraise the staff compliance to ethical standards. During the year, Fidelity Bank joined the global world in celebrating the Ethics and Compliance Week by marking it with different activities that speaks to its core values and ethical standards.

Fidelity Bank has in place a Whistle Blowing Policy, which encourages internal and external stakeholders to report their concerns about any unethical behavior to enable the Bank investigate and address such promptly. We host our Whistle Blowing Application on our internet webpage and dedicated telephone line and email address available for anonymous reporting to the Bank.

The Bank has zero tolerance for employees trading its securities on the stock exchange to their advantage after having access to confidential information. To guard against the illegal practice, the Bank has a formal Insider Trading Policy that prohibits all "Insiders" and their "Connected Persons" (as defined in the Policy) from dealing in the Company's securities at certain times.

The Policy is communicated to all persons to whom it is applicable and the Company Secretary periodically notifies affected persons of when trading in the Bank's securities is either permitted (Open Periods) or prohibited (Blackout Periods). The Bank has established a mechanism for monitoring compliance with the Policy and affected persons are required to notify the Company Secretary of transactions undertaken on their accounts in the Bank's securities.

Fidelity Bank's Anti-Bribery and Corruption Policies and Procedures are communicated regularly to employees and management in the Bank. At the beginning of each year, all staff mandatorily sign an attestation to have read and understood the provisions of the policy. There were no fines paid by the Bank on account of any of its staff being found wanting on cases of Bribery and Corruption in 2021. The Bank also did not contravene any environmental law or regulation in the year hence no monetary fine was paid. As a responsible Financial Institution, we will continue to embrace adaptation measures that promote sustainable investment.

Fidelity Bank is committed to being responsive to the needs and concerns of customers and ensures that their rights are protected at all times in accordance with consumer protection legislation and contractual requirements. In support of this commitment, the Bank has a Consumer Protection Policy as well as a Complaints Handling Policy. Training and awareness campaigns for all staff on the provisions of the policies are held on a continuous basis. The bank's Customer Contact Centre and Customer Complaints touchpoints are committed to always upholding these standards.

Collaborating With Partners

Fidelity Bank recognizes that it can achieve greater results with combined efforts rather than acting alone. The Bank therefore endeavors to collaborate with clients who identify and manage environmental and social risks and who pursue environmental and social opportunities and outcomes in their business activities with a view to continually improving sustainability performance. Fidelity Bank participates actively in sector-wide efforts and in international initiatives to promote sustainable development. Fidelity Bank is a signatory to the United Nations Environmental Program-Finance Initiative (UNEP-FI), United Nations Global Compact, and Equator Principles. The Bank actively participates at the Sustainable Banking Champions Industry meetings and is a member of the National Financial Inclusion Technical Committee representing the Bankers' Committee. Fidelity Bank also collaborates with the Nigerian Conservation Foundation (NCF) on environmental advocacy initiatives.

Leading By Example In E&S Footprints Management

Fidelity Bank continuously strives to lead by example in the management of environmental and social management practices. We work to manage the E&S concerns associated with our internal operations and undertakings by making sustainability considerations a fundamental part of everyday decision making in our offices wherever located. The Bank continues to maintain its hybrid sustainable power solution in some locations in the Bank including part of the Head Office in furtherance of its commitment and drive towards clean and environmentally friendly energy.

Fidelity Bank through its Sustainable Procurement Policy commits to lower environmental and social impact in its procurement and vendor onboarding and management processes. The Policy provides in clear terms specifications of green equipment/electronics acceptable to the Bank and adopted across the Bank. The Bank has continued to replace basic air-conditioning units, lightning and other equipment with the greener and more sustainable options. Fidelity Bank has sustained the 6pm mandatory early operational closure policy at all its Branches thereby impacting overall power use and carbon emissions.

Fidelity Bank understands that water scarcity remains a serious global social challenge and with this realization is committed to ensuring that it manages the use of water resource efficiently. To this end, the Bank carried out aggressive sensitization on resource efficiency, which included water resource management, across the Bank in 2021.

In furtherance of achieving resource efficiency in paper use across the Bank, we commenced the onboarding of a Document Management System (DMS) in the fourth quarter of 2021. This will provide e-storage for documents with ease of accessibility whenever required. The solution will also aid speedy automation of paper dependent processes.

Through the Fidelity Bank Waste and Pollution Management Policy, the Bank commits to increasingly promote good waste management practices in line with local regulation and best practice. Subsequent to the implementation of waste segregation and recycling at the Head Office facilities, our bank in 2021 completed audit of over 70 branches in Lagos with a view to adding these locations in the programme.

The Sustainable Banking Management Systems portal remains a key system used in gathering Sustainability data across the branches and facilities for effective monitoring as well as support internal and regulatory reporting.

Fidelity Bank has continued through its Corporate Social Responsibility activities to strive for positive social contributions in communities to reduce poverty, support education, improve health, provide basic needs and increase long-term employment through the Bank's central CSR platform, sponsorships as well as through a platform known as the Fidelity Helping Hands Program (FHHP). The FHHP is an employee volunteer program, which allows employees contribute towards community projects, while the Bank supports with a matching fund and allows execution in paid time. Regions, Branches, Divisions or Departments are involved in identifying the pressing needs of their immediate communities, ascertain the cost and make personal voluntary financial contributions towards execution. They work in collaboration with the Corporate Social Responsibility (CSR) team for the matching fund, execution and commissioning of each project. The Bank ensures that the desired outcomes from the investments align with the objectives of the Sustainable Development Goals (SDGs).

In 2021, the Bank focused its overall CSR activities on Health, Education, Youth Empowerment, the Environment and Social Welfare with the highest contribution going to Environment and Social Welfare (49%), followed by Health (34%) with Education and Youth Empowerment (17%) representing the total investment by the Bank.

In the course of the year, the Bank sustained its drive to achieve its environmental sustainability objective by collaborating with some States and Local Governments to create and maintain green parks in key locations across Nigeria and by actively participating in advocacy programs in partnership with the Nigerian Conservation Foundation (NCF) of which the Bank is a Gold Member.

Deepening Economic Development Through Financial Inclusion

Fidelity Bank is deliberately addressing financial inclusion challenges by focusing on the five demographic segments emphasized by CBN on the revised National Financial Inclusion Strategy documents. These include Youths, Women, Northern Region, MSME and rural areas across the country. The Bank is committed to helping these disadvantaged groups move from inactivity in financial services to various economic opportunities by providing access to formal financial services. This is shown in the various empowerment and capacity building initiatives in our SME and Youth Empowerment programs, Account Opening Projects in many unbanked areas, development of Women Economic Empowerment Policy

and Committee, compelling Women Proposition, Partnerships with agent aggregators and clusters to bring our services closer to the women and other vulnerable groups in the North. The Bank embarked on a financial literacy programme in Abraka, Delta State in 2021 and the event had well over 2,000 participants while 1,086 accounts were recruited instantly.

Deployment of a new Agency Banking Solution (CEVA) to deepen financial access to agents to drive financial inclusion

In 2021, Fidelity Bank launched a new agency banking solution called CEVA, a more robust solution to drive financial access to the unbanked especially where the Bank does not have brick and mortar branches.

This solution has assisted the underbanked to have access to basic financial services such as cash-in, cash-out, bills payments, BVN enrolment and account opening. The essence is to contribute to economic growth through value creation of small businesses with positive spillover effects on human development indicators such as health, education and reduction of inequality and poverty.

Fidelity Bank has over 20,000 agents and is currently acquiring more agents in rural areas to scale-up agent activities and reach the unserved. The new platform allows the bank to be flexible in pricing to appeal to low income earners, facilitates quick resolution of users' complaints and addresses the financial literacy need of the marginalized.

Partnership with Aggregators to deepen Financial Inclusion

To bring financial services to the lower end of the pyramid, the Bank engaged the services of three agent cluster managers to assist it mobilize more agents to deepen financial inclusion in areas where bank does not have brick and mortar branches. Over 250 agents were acquired through this partnership.

Participation In CBN Account Opening Week to deepen Financial Inclusion

Fidelity Bank participated in the CBN Digital Financial Inclusion Week for women and youth in four States (Gombe, Jigawa, Bayelsa, and Ebonyi States) and acquired over 8,500 new accounts from unbanked women and youths.

Special Public Works Project

The Bank participated in the Special Public Works project in 2021 where youths across the six geographical regions were engaged in various jobs to earn monthly stipends. Over 80,000 new accounts were opened during the programme.

Nigeria For Women Project

Fidelity Bank recognizes the role of women in the society and the significant contributions they make to the economic development of any society.

We partnered with Kebbi State Government in the Nigeria for Women Project where 2,000 accounts were open for women in three LGAs - Maiyama, Argungun and Ndaski in 2021. The Nigeria for Women Project is a World Bank initiated project in conjunction with the Ministry of Women Affairs with the mandate of ensuring economic opportunities for women in selected communities of the country towards addressing gender inequality especially in the areas of livelihood support and contributing to other family outcomes of education, health, and nutrition among others.

Creating Sustainable Solutions For Our Communities

At Fidelity Bank, we are committed to creating sustainable solutions for our communities through the environment, education, health, economic empowerment and youth development.



Awards & Recognitions



Call 0700 3433 5489 true.serve@fidelitybank.ng Orien C ATM C Contine C Instant Earding Pos C TrueServe





Fidelity Bank Plc FOLLOW US: 👔 🕥 🧰 💿 🕒 www.fidelitybank.ng

Corporate Social Responsibility

As a reputable financial institution, we are convinced that people, organisations and communities are in a symbiotic relationship.

Consequently, our Corporate Social Responsibility (CSR) is exemplified by the commitment by all our stakeholders to always and in the best way we can, make positive social impact in societies where we find ourselves whilst creating enduring partnerships for sustainable development.

Our CSR areas of focus are; Environment, Education, Health and Social Welfare and Youth Empowerment.

Through these CSR pillars, we strongly believe that interventions in these areas will help build stable and prosperous communities that will shape the future.

As a bank, we implement our CSR initiatives through the following platforms:

- 1. The Fidelity Helping Hands Programme (FHHP) The staff volunteer programme supports communities where we live and do business.
- 2. The Fidelity Youth Empowerment Academy (YEA) A bi-annual skills acquisition programme that teaches students to become entrepreneurs whilst still at school.
- 3. Sponsorships of other impactful CSR projects that is funded centrally.
- 4. Collaboration with partners (both local and international) that drive CSR in line with SDGs.

The Bank through the above mentioned platforms, allocates a significant part of its annual earnings towards supporting structures, initiatives and life-transforming projects in these focus areas. Specifically, the choice of the initiatives is driven by the following factors;

- Reinforcing strong and healthy Community Relations by identifying and executing strategic projects in host communities.
- Maintaining high standards of integrity in our engagements with the Government and Community.
- Playing lead roles by ascertaining and seeking solutions to societal problems, especially those in our immediate operating environments.



Staff actively participated in The Walk For Nature Campaign

The Environment

On Environment, the Bank supports efforts aimed at identifying and promoting the preservation, protection and beautification of the environment. As a bank, we execute our projects on two fronts:

Environmental Beautification:

Working in collaboration with public institutions - State and Local Governments, we create and maintain green parks in chosen locations. The Falomo Roundabout in Lagos State, in partnership with the Lagos State Government, is a good example of what the Bank seeks to achieve in this area. Other locations across the country inlude - Lagos State (Onikan, Eko Court, Apapa and, BBA); Enugu; Krika Sama Roundabout, Kano, Maiduguri; and Ibadan; amongst others.

Environmental Protection and Renewal:

The Bank collaborates with the Nigerian Conservation Foundation (NCF) on an annual basis and actively participates in its event tagged "Walk for Nature", an advocacy programme organized to create awareness on nature conservation and good environmental practices. Other green initiatives includes use of bio-degradable materials and recycling.



Garden Beautification at Falomo and Akin Adesola Roundabouts



Education

Education is critical to societal development and in realization of this, Fidelity Bank supports efforts to encourage education at all levels through several projects nationwide. In 2021, the Bank provided educational materials including, laptops, desktops to five schools across the country. We also actively participated in Financial Literacy and public enlightenment programmes.



Laptop Donation to LAUTECH

Desktop Donation to St James CAC Secondary School Ilorin

Youth Empowerment

As a bank, we recognize that to reduce and eventually eradicate poverty in the face of limited job opportunities, it becomes critical that youths acquire the necessary skills for self employment as an alternative in order to thrive and eventually contribute to the development of the economy.

This thought gave birth to the Fidelity Youth Empowerment Academy (YEA), which has so far empowered a significant number of undergraduates of tertiary institutions with necessary skills and training to become financially independent.



Cross section of the participants in training at the Fidelity Youth Empowerment Academy held at Sokoto State University, Sokoto State. Training includes: Fashion Designing, Make-up Artistry, Phone Repairs/Engineering, Cocktails and Fruit Art.

Health/Social Welfare

The Bank remains committed to improving the health and social welfare of the less-privileged and most vulnerable members of the society.

In 2021, a significant part of the Bank's social interventions went to health with particular attention to maternal health/ wellbeing and cancer related care. As a long-standing tradition, the Bank reached out to orphanages and IDPs with food and other essential materials across the country.



Internal Control Division renovates the Therapy room of the Modupe Payment of Medical Bill For Indigent Patients of Lagos Island Cole Home. Maternity by the Xavier Class of inductees.



Gombe Branch donates Maternity kits to expectant mothers in the State and Cross section of Beneficiaries



A cross section of beneficiaries and Fidelity Bank staff at the Jalingo presentation of gift items

102



Fidelity Helping Hands Programme (FHHP)

One of the major platforms through which the Bank carries out its CSR activities is the staff volunteer programme, called the **Fidelity Helping Hands Programme (FHHP)**. Under the FHHP, we challenge staff of every location where we do business to identify and support a project that is relevant to their community.

By doing this, we are building a generation of Corporate Leaders, who recognize and value the importance of community service. Almost every employee is a **Fidelity Helping Hands Ambassador** as this has become a corporate culture.

Below are some of the projects executed through the **FHHP** in 2021:

- 1. The renovation and furnishing of Ugwuike Health and Maternity Centre, Iwollo, Enugu State by staff of the Risk Management Directorate.
- 2. Donation of food items and essential materials to seven IDPs in Taraba State by staff of Jalingo Branch.
- 3. The renovation and furnishing of the maternity ward at Onikan Health Centre, Lagos by Staff of Treasury Division.
- 4. Donation of food items and essential materials to Heritage Home Orphanage, Anthony Village, Lagos by Class Estanders Inductees .
- 5. Renovation of Rooms and Provision of Home Appliances for Children at Modupe Cole Orphanage, Yaba, Lagos by staff of Internal Control Division.
- 6. Payment of Medical Bill For Indigent Patient at Island Maternity Hospital, Lagos by Class Xavier Inductees.
- 7. Donation of 1000 Ante-Natal Kits to Expectant Mothers across Gombe State by Staff of Gombe Branch.
- 8. Installation of 20KVA Inverter and Donation of 5 Laptops by Staff of Gombe Branch.
- 9. Donation of 1000 Ante-Natal Kits to Expectant Mothers across Bauchi State by Staff of Bauchi Branch.
- 10. Medical Outreach for 3,995 women and girls in Takum Local Government Area of Taraba State by Staff of Bauchi Branch.
- 11. Provision of 1000 Delivery Kits to Expecting Mothers in Different LGAs in Yola by Staff of Yola Branch.
- 12. Donation of Food Items to IDP camps and Deprived Local Communities in Gombe State by Staff of Gombe Branch.
- 13. Donation of Text Books to the Kuramo Junior Secondary School Library, Lekki by Class Polymath Inductees.

Our CSR is not only externally driven; we are committed also to a number of internal initiatives that have helped create an engaging workforce.



The happy children pose with team Fidelity Bank Internal Control Team, Th



Cross sectiopn of participants and beneficiaries during the donation of 250 Ante-natal kits donated to Catholic Hospital, Oluyoro, Ibadan, Oyo state.



Donation of a Newly renovated hostel with mattresses and mats to the Juvenile Correctional Centre, Ibadan.



The renovation and furnishing of the maternity ward at Onikan Health Centre by the Treasury Division

Team, There after the Gift Donations



Fidelity Helping Hands Programme (FHHP) activities in pictures





The Risk Management Team, led by their Executive Director, Mr. Kevin Ugwuoke, at the commissioning of the Ugwuike Health and Maternity Centre which was renovated and furnished by the team.



Fidelity Bank Inductees Donate Essential Items to Heritage Orphange and The RedCross



The First lady of Taraba State (Centre) gives thumbs up to Fidelity Bank



Fidelity Bank Inductees Provide Sanitary and Food Items At Modupe Cole Memorial Child Care and Treatment Home, Yaba, Lagos.



Full view of the items donated in Taraba State

Fidelity Bank Organises A Two-Day Medical Outreach







A Head For Business And A Heart For People.

We are building global partnerships that support investment in the nation's economy. Let's talk today for tomorrow's business solutions.



Banking For Corporates & Large Businesses

We Are Fidelity. We Keep Our Word Call 0700 3433 5489

true.serve@fidelitybank.ng



Fidelity Bank Plc FOLLOW US: 👔 🈏 🧰 🙆 🕒 www.fidelitybank.ng



"

Fidelity Bank Plc complies with domestic and international laws, regulations and regulatory directives, and actively prevents any transaction that otherwise facilitates criminal activities, money laundering or terrorism and proliferation financing. As such, Fidelity Bank Plc does not engage in any business relationship with any sanctioned individual or entity. Pursuant to this, Fidelity Bank.

"



Compliance Report

Compliance Management Philosophy and Culture

Fidelity Bank Plc strives to formulate, design, build and sustain a philosophy and culture of compliance in the bank based on best practices. The following philosophy governs the compliance management function in Fidelity Bank Plc:

- The Board, supported by the Management, sets the right 'tone-at-the-top' by creating an enabling environment where regulatory compliance thrives and is embedded into the overall corporate and strategic imperatives as well as operations.
- Compliance is a collective responsibility in the Bank therefore, every staff member has a role to play.

Regulatory Pressure

With the CBN Anti-Money Laundering (AML/CFT) Sanctions regime, regulators across jurisdictions are sending a clear message of zero tolerance for Money Laundering, Terrorist Financing & Proliferation infractions, thereby demanding proactive management of compliance risks.

This has continued to place more pressure on financial institutions, not only to put in place structures to identify, assess and understand the Money Laundering, Terrorist Financing & Proliferation risks they face and adopt measures that are commensurate with the identified risks but also to ensure that the compliance programs are adequate and robust enough to ensure compliance with all applicable laws and regulations, so as to mitigate all forms of compliance risks.

In response to these increasing and tightening regulatory obligations, the Bank regurlarly looks inwards with a view to revalidating the compliance risk management processes and procedures to withstand the emerging pressures and is committed to continuously educate its employees, including the Board, on regulatory changes and their attendant implications on the business and our customers.

The Compliance Framework

The bank has a Compliance Division that is bestowed with the responsibility of management of compliance and related regulatory risks. The Division is responsible for promoting compliance with statutory and regulatory requirements and the Anti-Money Laundering (AML), Combating Financing of Terrorism & Proliferation (CFT&P), Know Your Customer (KYC) and other related programmes of the Bank. The Bank leverages relevant technologies to enable it cope with the ever evolving regulatory compliance environment and requirements that ensures that we deliver excellent services to our customers.

In order to strengthen Corporate Governance and achieve associated compliance management expectations, the Bank has a Compliance Risk Management Framework, an integral part of its Enterprise Risk Management Framework, which assists the Bank in the management of regulatory compliance risks.

Within this framework, the Board of Directors of the Bank has put the following in place:

- An independent Compliance Division with a Chief Compliance Officer (CCO) at senior management level and an Executive Compliance Officer (ECO) at Board level to oversee the compliance function, and report to the Board. The Bank provides sufficient human and material resources to the Compliance Division to ensure its effective management.
- An Enterprise Risk Management framework, which provides a larger frame for Compliance • Risk Management incorporating AML/CFT & P risk management.

- · Adequate allocation of Compliance Officers in Head Office, Regional Offices and risks.
- Board approves the Bank's financial crime risk appetite.
- · Well-defined compliance communication channels and feedback mechanisms for efficiently taken.
- Annual attestation by all staff to have read and understood the Bank's Code of Business Claw Back Policy with commitment to comply.

Anti-Money Laundering and Combating the Financing of Terrorism (AML/CFT) Framework

Fidelity Bank has an Anti-Money Laundering and Combating the Financing of Terrorism & Proliferation Financing(AML/CFT&P) Framework that is constantly being reviewed to ensure compliance with the provisions of the Money Laundering (Prohibition) Act 2011 (as amended), the Terrorism (Prevention) (Amendment) Act 2013, the Central Bank of Nigeria AML/CFT Regulations 2013 (as amended), the Terrorism Prevention Regulations 2013, CBN AML/CFT Administrative Sanctions Regulation 2018, the Financial Action Task Force (FATF) recommendations and other relevant local and international principles and regulations guiding AML/CFT & P. Our AML/CFT & P framework is designed such that we have adequate systems and processes in place and our people are adequately trained to prevent, promptly detect and report suspicious money laundering and terrorism financing and proliferation activities.

We have implemented an AML solution that enables us conduct risk rating of our customers both at the point of on-boarding and continuously during the lifetime of the relationship, carry out continuous monitoring of transactions and render all the relevant regulatory and supervisory reports. We also have an automated sanction screening process that screened customers at on-boarding and on an ongoing basis as well as all transactions (local and wire transfers) against all the major sanctions lists.

We have a properly documented Operations Policy and Procedural Manual (OPPM), Compliance Operations Manual, Internal Control Process Manual, Code of Business Conduct and Ethics Policy and Know Your Customer (KYC) Policy Manual among other documents that guide our AML/CFT &P activities. These documents cover the following:

- Scope of the AML/CFT&P framework.
- . Board and Management roles and responsibilities.
- Reports to Board and Senior Management. •
- Customer Due Diligence (CDD)/Know Your Customer (KYC) and Risk Categorization. •
- Transaction Monitoring.
- Statutory and Regulatory Reports. •
- Politically Exposed Persons (PEPs).
- watch list).
- Employee training.
- Correspondent Banks.

Branches of the Bank through a cluster arrangement to effectively cover all identified

Profiling of customers, geographies, delivery channels and products & services for exposure to financial crime risks and controls. Based on the outcome of the profiling the

identified compliance risks to ensure corrective actions are promptly, effectively and

An effective and robust whistle-blowing framework, which encourages concerned persons to report genuine matters confidentially through active and dedicated media.

Conduct and Ethics Policy, Anti Bribery and Corruption Policy, AML/CFT&P Policy and

Sanctions Compliance Management (Sanctions screening and filtering of sanction list/



- Agency Banking
- Customer records.
- Testing adequacy of the framework through independent review by Internal and External Auditors.
- Cooperation with Regulators and Law Enforcement Agencies.

Board and Management Responsibilities

The Board of Directors has oversight and overall responsibility for managing compliance in the Bank. However, the Board has delegated this function to the Board Audit Committee (BAC), which is a standing committee of the Board. The BAC provides supporting oversight on the management of compliance within the Bank. The Committee has the responsibility of ensuring the implementation of the approved compliance risk policies, procedures, processes and tool-sets including annual compliance plan. The Committee receives guarterly AML/ CFT&P reports and reviews same to ensure compliance with all statutory, regulatory and internal procedures of the Bank. The Committee in turn, submits a guarterly report to the full Board on the foregoing to give assurance.

The management of the Bank is committed to the AML/CFT&P framework, by ensuringg that the AML/CFT&P framework is properly documented and approved. It also ensures constant review of the framework to incorporate new laws and guidelines. Management ensures the provision of all resources needed for implementation of the AML/CFT&P framework, which clearly states the roles of all employees in Customer Due Diligence, Know Your Customer, and suspicious transactions monitoring. Reporting mechanisms are also outlined with appropriate sanctions for violation.

Reports to Board and Senior Management

The following AML/CFT&P reports are submitted to the Board and Management:

- Monthly report on AML/CFT&P and other compliance related issues are presented at the Executive Committee.
- Quarterly AML/CFT&P report submitted to the Board Audit Committee for consideration at its meeting.
- Routine reports to the Managing Director/Chief Executive and other Executive Committee members on contemporary AML/CFT&P issues or regulations, Guidelines and Circulars as may be released from time to time.

Customer Due Diligence (CDD)/Know Your Customer (KYC)

Fidelity Bank continually conducts appropriate and detailed due diligence on new and existing relationships by monitoring the operation of all accounts to ensure that their activities comply with the laws and regulations which govern their operation and that no account is being used as a conduit for illicit funds . Our AML/CFT&P/KYC policy stipulates that an effective procedure is put in place to identify customers, screen customers against sanction lists, decline and promptly report suspicious activities or transactions to Financial

Intelligence agencies and cooperate with law enforcement agencies.

In addition, the policy ensures that:

- Due diligence and KYC requirements are carried out on all new relationships (natural • and legal persons) before on-boarding them. These include obtaining proof of identity, verification of the identity using reliable independent sources and address visitation using independent accredited third party vendors.
- The Bank does not keep anonymous accounts or banking relationships in obviously fictitious names. Relationships are not maintained with "Shell Banks" or with correspondent foreign financial institutions that permit their accounts to be used by Shell Banks.

(Prohibition) Act 2011 (as amended).

Transaction Monitoring

The Bank does not only establish the identity of its customers, but also monitors account activity to determine the transactions that do not conform with the normal or expected transactions for the customer or the type of account.

The Wolfsberg Group of financial institutions (the "Wolfsberg Group") emphasized the need for appropriate and continuous monitoring of transactions and customers to identify potentially unusual or suspicious activities and transactions, and for reporting such to relevant regulatory authorities. Fidelity Bank Plc continues to carry out online real-time screening or filtering of account opening, transactions processing, and payment instructions, inclusive of wire or funds transfers, prior to their execution in order to ensure funds are not made available in breach of sanctions, embargoes and other prohibitive measures.

Apart from proactive screening, the Bank also carries out retroactive searches through the system to identify specific past transactions as well as existing and closed accounts in order to take timely decisions on further investigation and reporting where necessary.

Basic Statutory Reports

The Nigerian Financial Intelligence Unit (NFIU), the regulatory body in charge of collating financial intelligence requires that all financial institutions render routine reports in a specified format to it. In compliance with this requirement and in accordance with the relevant provisions of Sections 2, 6 and 10 of the Money Laundering Act 2011 (as amended), the Bank renders the following reports respectively to the NFIU.

- A report of all international transfer of funds and securities exceeding ten thousand dollars (\$10,000) or its equivalent in other foreign currencies.
- A report on all unusual or suspicious transactions within 48hours of the transactions.
- Section 10 of the Act requires all financial institutions to submit a report of all lodgments above for corporate customers.

Politically Exposed Persons (PEPs)

Before the bank enters into or where the Bank is in a business relationship with a PEP, it is required to conduct enhanced due diligence to ascertain the source of wealth, source of fund and the Ultimate Beneficial Owner (UBO) and continuously monitor the relationship to avoid being used for fraudulent activities, money laundering and financing of terrorism and proliferation.

Before the account of a Politically Exposed Person (PEP) is opened, senior management approval is obtained in line with the regulatory requirement. The Bank also maintains a comprehensive list of all PEPs and continuously updates the list. We adopt an appropriate risk-based identification of PEPs based on the FATF recommendation that defines a PEP to include current and past political office holders and all those in some form of relationship with them either by virtue of being family members or associates.

Fidelity Bank renders monthly returns on the transactions of PEPs to both the Central Bank of Nigeria and the Nigerian Financial Intelligence Unit (NFIU).

The Bank takes requisite measures as required by law during on-boarding of Designated Non-Financial Businesses and Professionals (DNBP). Beneficial-owners of pooledaccounts held by Designated Non-Financial Businesses and Professionals (DNFBPs) are scrutinized to ensure they are consistent with the provisions of the Money Laundering

or transfer of funds in excess of N5 million for individual customers and N10 million and

Sanctions Compliance Management (Sanctions Screening and Assets Freeze)

Fidelity Bank Plc complies with domestic and international laws, regulations and regulatory directives, and actively prevents any transaction that otherwise facilitates criminal activities, money laundering or terrorism and proliferation financing. As such, Fidelity Bank Plc does not engage in any business relationship with any sanctioned individual or entity. Pursuant to this, Fidelity Bank:

- i. Formulates and implements internal controls and other procedures on sanctioned individuals and entities.
- ii. Ensures efficient implementation of the Bank's Sanction Framework.
- iii. Does not in any way inhibit the implementation of the provisions of all regulations on sanctioned individuals and entities, and cooperates with regulators and other relevant agencies within and outside Nigeria.
- iv. Complies promptly with regulatory requests, and requests by other competent authorities on sanctioned individuals and entities.
- Renders statutory reports to appropriate authorities required by law on sanctioned V. individuals and entities.
- vi. Promptly discontinues business relationship with an existing customer upon identification of the customer as a sanctioned individual or entity.
- vii. Does not enter into a business relationship with any prospective customer, or partner, who is a sanctioned individual or entity.

Apart from keeping and regularly updating the list of watchlisted persons and entities, the Bank subscribed to the use of international screening systems like The SWIFT Sanctions Screening for screening of inbound and outbound wire transfers and Acuity (by World Compliance a LexisNexis company) for screening of customers against all lists including private and public lists from recognized third party list providers and PEPs list.

Sanction Lists

Fidelity Bank's watchlist includes the following:

- US Treasury Office of Foreign Assets OFAC-SDN (Specially Designated Nationals) and FSE (Foreign Asset Evaders) - The main sanction list for the U.S. Government.
- International United Nations Consolidated List The main sanction list issued by the United Nations.
- FATF Black-List/NCCT List The FATF (Financial Action Task Force) blacklist is also • referred to as the list of "Non-Cooperative Countries or Territories" (NCCTs). This is a list of countries, which are perceived to be non-cooperative in the global fight against Money Laundering (ML) and Terrorist Financing (TF). The list is modified from time to time by either adding or deleting, based on current status of the countries.
- Her Majesty's Treasury (United Kingdom).
- European Union (EU).
- · Canada Office of Superintendent of Financial Institutions OSFI-UN.
- Australia Department of Foreign Affairs and Trade DFTA.
- The Ministry of Economy, Finance and Industry (France).
- The Nigerian List.

AML/CFT&P Training

Fidelity Bank conducts regular and continuous AML/CFT&P training for staff, management and the Board. Apart from being a regulatory requirement, the Bank also does this to ensure that every member of staff has a good understanding of the AML/CFT&P and KYC requirements and also understand their roles and responsibilities as well as sanctions/penalties attached to violations and failure to comply.

Due to the COVID -19 pandemic, our entire training program is now conducted virtually and via our online learning platform. We also ensure that new intakes and experienced hirers are trained on AML/CFT during their induction.

The basic elements of the employee training program are expected to include:

- AML/CFT&P regulations and offences.
- The nature of money laundering
- Terrorism Financing and Proliferation red flags
- laundering typologies.
- Reporting requirements.
- Customer due diligence and Know Your Customer (KYC) principles
- Risk-based approach to AML/CFT&P. •
- Record keeping and retention policy

Correspondent Banks - AML/CFT&P Due Diligence

Fidelity Bank ensures that it enters into and maintains correspondent banking relationships with institutions that show evidence of robust AML/CFT&P programs and have implemented policies and procedures that ensures that they have adequately mitigated all their AML/ CFT&P risks.

We regularly administer questionnaires on these institutions to assess the adequacy of their AML/CFT&P program.

The Bank does not deal with shell companies and also obtains information on the beneficial owner(s) of all transactions.

Customer records

In accordance with the Statutes of Limitation and Money Laundering Prohibition Act 2011 (as amended) which stipulate 6 and 5 years respectively for retention of records, Fidelity Bank keeps and retains customer identification documents, account opening records and business correspondence of all customers and related documents for at least a period of five (5) years after closure of the account or severance of the relationship with the customer.

Individual financial transaction records are kept for at least five (5) years after the transaction has taken place.

Testing adequacy of the AML/CFT&P framework through independent review by Internal and External Auditors

In accordance with the Money Laundering Prohibition (MLP) Act and in line with best practice, the AML/CFT&P process and function is subjected to a semi-annual review by the Internal Audit Department of the Bank. Their report of findings is sent to the Board Audit Committee to ensure action on the report. The objective of the audit is to independently review the adequacy of the framework to mitigate the AML/CFT&P risks the bank is exposed to.

Money laundering 'red flags' and suspicious transactions, including trade-based money



The AML/CFT&P framework is also reviewed by the external auditors of the bank as well as regulators during their routine examination of the bank. The Bank also at least once every three years engages an external consultant to review and test the maturity level of its compliance function and AML/CFT &P programs. The outcome of the review helps to strengthen our processes.

Cooperation with Regulators and Law Enforcement Agencies.

The Bank continues to cooperate with law enforcement agencies and regulators by making records and documents available to aid their investigation at all times. All employees of the Bank are required to cooperate fully with regulators and law enforcement agencies and make available required records or documents based on the powers conferred on the agencies by their respective Acts as well as the Money Laundering (Prohibition) Act 2011 (as amended).

Foreign Account Tax Compliance Act (FATCA)

The Foreign Account Tax Compliance Act provisions (generally referred to as "FATCA") were included in the Hiring Incentives to Restore Employment ('HIRE") Act, which was passed in March 2010. The objective of FATCA is to facilitate disclosure of assets and income of U.S taxpayers held with foreign financial institutions.

The Act requires a Foreign Financial Institution (FFI) to enter into an agreement with the Inland Revenue Services (IRS) or face a 30% withholding tax on 'withholdable payments'.

Under the agreement, the FFI is required to:

- Obtain information on account holders that is necessary to determine if their accounts are U.S. Accounts.
- Comply with any required due diligence/verification procedures and certify completion of such procedures.
- Report information on U.S. Accounts.
- Deduct and withhold 30% tax on any qualifying U.S. source income to any account holders who do not supply the required information.
- Comply with IRS information requests.

The effective date for FATCA was 1st, July 2014.

Before the effective date. Fidelity Bank registered and entered into an agreement with the IRS as a Participating Foreign Financial Institution in compliance with the requirements of FATCA and was issued a Global Intermediary Identification Number (GIIN). The Bank immediately put in place mechanisms for collection of requisite information from all new and existing customers in accordance with the requirements of the Act and commenced rendering reports of U.S. Accounts from 2015 as required.

Covid-19 ML/TF Risks

Covid-19 presented new ML/TF risks, such as increasing Business Email Compromise (BEC) and ransomware attacks; increasing misuse of online financial services to move and conceal illicit funds; Diversion or misuse of payment of FGN relief package and State COVID-19 relief packages; and increase in phishing attacks. The bank's response was to further strengthen its defense mechanism by introducing specific controls that include:

1. Sending notifications to customers on potential fraud via the electronic channels. These were targeted at customers that newly enrolled on the on-line channel as a result of COVID-19 pandemic.

- 2. Transactions alerts focused on transactions in government accounts to enable our monitoring team carry out further due diligence on suspicious transactions.
- 3. Strengthening the transaction monitoring desk by deploying additional personnel to the Foreign Trade Desk.
- 4. Continuous sensitization of staff on Business Email Compromise and other cyber-threats.
- 5. Monthly phishing simulation test on staff as it relates to teleworking and COVID-19 were profiled for further engagement and remedial actions where necessary.
- 6. Periodic modification of alert rules to monitor and flag phishing attempts.
- 7. Implementation of cyber threat intelligence solution that provide intelligence on phishing attacks and business email compromise
- 8. Implementation of Microsoft Windows Defender Advance Threat Protection that provides endpoints
- 9. Monthly cyber security tips to staff on common phishing and general cyber-attack techniques
- 10. Measures to ensure full compliance with all relevant protocols advised by the Federal (WHO) and other statutory agencies
- 11. Suspicious Transaction Reports were submitted to the Nigeria Financial Intelligence Unit (NFIU) on suspicious transactions pertaining to the COVID-19 pandemic.

Risks Associated with Emerging Technologies.

Fidelity Bank adopts new technologies with clear vision and supported by its robust IT governance process. Accordingly, these new technologies come with associated risks including risk of missed objectives, non-compliance with changing and new regulations. compromised data quality and security and more importantly, the risk of potential abuse for money laundering, terrorism and proliferation financing.

To contain these risks, the Bank adopts a robust Financial Crime Risk management framework within its broad enterprise risk management framework, powered by cutting edge technologies. There is a strong change management process, which ensures that every new technology or change in existing technology is subjected to rigorous scrutiny to among other things, identify the inherent risks and implement mitigation controls to address them.

The Bank also performs enhanced on-boarding and on-going due diligence on its FINTECH partners to ascertain their regulatory status, AML/CFT framework, and the sanction status of their beneficial owners and controllers. The FINTECHs also provide an attestation to Fidelity Bank to confirm that they will abide with all AML/CFT regulations and laws.

CBN Cryptocurrency Directive.

The Bank, in compliance with CBN directive has closed all accounts of cryptocurrency traders. The Bank continues to sensitize all customers and staff of this directive and the need to comply with same while continuously monitoring transactions for signs of cryptocurrency trading

phishing techniques of cybercriminals. Staff who failed the continuous phishing test

protection against malware and ransomware on the mobile devices of staff and other

Government, Nigerian Center for Disease Control (NCDC), the World Health Organization



Internal Control System

Fidelity Bank's internal control system encompasses the operating framework, practices, processes, philosophy and culture, code of conduct, disciplinary processes and actions that ensure:

- Business objectives are met.
- Effectiveness and efficiency of operations.
- Safeguard of assets.
- Reliability of financial reporting and compliance with general accounting principles.
- Compliance with applicable laws and regulations.

Our internal control framework is patterned after the Committee of Sponsoring Organization's (COSO) standards. The standard defines internal control as a 'process effected by an entity's board of directors, management, and other personnel, designed to provide reasonable assurance regarding the achievement of objectives. The Framework provides for three categories of objectives:

- 1. Operations Objectives which pertain to effectiveness and efficiency of operations, including operational and financial performance goals, and safeguarding assets against loss.
- 2. Reporting Objectives which pertain to internal and external financial and non-financial reporting and may encompass reliability, timeliness, transparency, or other terms as set forth by regulators, recognized standard setters, or the entity's policies.
- 3. Compliance Objectives which pertain to adherence to laws and regulations to which the entity is subject.

We have adopted the COSO framework for our control practices and also apply the five integrated components identified by the framework as our guide. The components include:

Control Environment

The control environment is the set of standards, processes, and structures that provide the basis for carrying out internal control across the organization. Management reinforces expectations at various levels in the organization.

The control environment comprises the integrity and ethical values of the organization; the parameters enabling the board of directors to carry out its governance oversight responsibilities; the organizational structure and assignment of authority and responsibility; the process for attracting, developing, and retaining competent individuals; and the rigor around performance measures, incentives, and rewards to drive accountability for performance. The resulting control environment has a pervasive impact on the overall system of internal control.

Our Board and Executive Management sets the right tone from the top and ensures the right messages are passed across. The Board Audit Committee oversees the activities of the control function. During its guarterly meetings, it obtains reports that enable it review and assess the adequacy of the Bank's internal controls. In addition, the management Operational Risk and Service Measurement Committee meets monthly to review the adequacy of internal control processes and make recommendations for improvements. They also receive and review reports of the external auditors and regulators on the adequacy of the internal control system.

Risk Assessment

Risk assessment involves a dynamic and interactive process for identifying and assessing risks for the achievement of objectives. Risks to the achievement of these objectives from across the entity are considered relative to established risk tolerances. Thus, risk assessment forms the basis for determining how risks will be managed.

The Board and Senior Management regularly assess the risks the Bank is exposed to including credit, legal, compliance, liquidity and reputational risks and consider if the existing controls are sufficient to mitigate or reduce identified risks.

Control Activities

Control activities are performed at all levels of the Bank, at various stages within its business processes, and over the technology environment. These are preventive or detective in nature and encompass a range of manual and automated activities such as authorizations and approvals, verifications, reconciliations, and business performance reviews. Segregation of duties is typically built into the selection and development of these control activities. Where segregation of duties is not practical, Management selects and develops alternative control activities.

In Fidelity Bank, staff members in business units and support functions are the first line of defense for the Bank because they assume primary responsibility for ensuring that the controls around their process/products are adequate and consistently applied.

Information and Communication

Information is necessary for the Bank to carry out internal control responsibilities to support the achievement of its objectives.

The Operational Risk and Service Measurement Committee meets monthly to review reports of activities from various control areas, based on which decisions are taken and communicated to all relevant stakeholders. This is a feedback session that ensures information is properly communicated for effectiveness of the internal control processes.

Monitoring Activities

The Bank uses a combination of ongoing evaluation and separate/independent evaluations to ascertain whether each of the five components of internal control, including controls to effect the principles within each component, are present and functioning.

The Bank deploys Control Officers to conduct on-going and continuous monitoring of processes and products including our information technology infrastructure to ensure that controls are not only adequate but effective and efficient.

Our internal and external auditors also conduct routine reviews of our internal control process for adequacy and submit their report of findings to the Board and management, which helps to improve our processes.

Fraud and Forgeries

The Bank implemented different mitigating measures to reduce/eliminate fraud and forgeries in 2021. These include:

- 1 sessions.
- 2. Hedging against internal/external fraud with adequate insurance cover for cash in
- promptly dealt with.

Effective Fraud Risk Assessment programme that ensures fraud risks are adequately managed and mitigated including bankwide anti-fraud training and awareness

premises/transit and the Fidelity Guarantee insurance that covers staff related fraud.

3. A robust disciplinary process that ensures that employees' disciplinary issues are

fidelitybank



- 4. Implementation of an effective and efficient internal control that ensures minimal losses from fraud and armed robberv.
- Zero tolerance on fraudsters by ensuring proper follow up with Law Enforcement 5. Agencies for recovery and prosecution to serve as deterrent.
- 6. Robust and active whistle blowing process that empowers staff to anonymously report suspicious activities and transactions.
- Annual attestation by all staff members on the Code of Business Conduct and Ethics 7. Policy to ensure adequate understanding and compliance.

Other measures implemented to mitigate the upsurge in electronic fraud are:

- Implementation of mandatory Personal Identification Number requirements for all (i) POS transactions for debit cards except for hotels and web.
- (ii) Implementation of One Time Password (OTP)/second factor authentication for web and Online Banking transactions.
- (iii) Acquisition of Enterprise Fraud Risk Management solution that when implemented has capacity to build behaviour-based rules as well as monitor and block suspicious electronic transactions. This is currently being implemented.
- (iv) Establishment of 24/7 Electronic Anti-Fraud Unit that monitor, and take immediate action on suspicious transaction patterns and also resolve customer complaints.
- (v) Relocation of the Electronic Anti-Fraud Unit to the Security Operation Centre to increase synergy among the Cybersecurity Group.

Cybersecurity

As the bank's business process continues to depend on technology, the associated cyber threat continues to increase in volume, frequency and sophistication as a result of risks through exposure from inaction, employee activated cyberattacks, maintaining a static cybersecurity defense, failing to map data vulnerability, inability to respond to security incidents, etc.

Cybersecurity therefore becomes a business critical concern with an offshoot of CBN mandatory directives. As a result, the bank embarked on a massive investment in futureproof cybersecurity framework that is comprehensive, proactive, resilient, ingrained and evolving. This is targeted at driving an assurance of confidentiality, integrity and availability of the bank's digital space. In recognizing the need for cyber intelligence and in compliance with CBN Risk-Based Cyber Security Framework, the Bank has established a functional Security Operations Centre (SOC). The cyber operations have commenced and are growing to the target maturity level. The implementation is placing the Bank to effectively counter the emerging cyber threats.

The bank has also put adequate structures and systems in place that enables it manage, detect, analyze and respond to cyber incidences. Appropriate lessons and reports are also the outcomes of each situation. We have continued to build capacity among our team and also invested in relevant technologies and specialized security training that will enable us achieve safety. In all, the bank has continued to maintain the digital speed and pace while balancing security and providing assurance to stakeholders.

Customer complaints and feedback

At Fidelity Bank, all relationships are invaluable and the Bank considers customers' complaints a gift. This is because customer complaints are seen as an opportunity for improved services to a dissatisfied customer who could have walked away to competition. Customer complaints can arise from people issues, system/process failures, product complexity and other factors. Fidelity Bank therefore appreciates such feedback or complaints from customers and ensures timely resolution and process/product improvement.

Complaints Channels

To ensure a seamless complaint and feedback process, the Bank has provided various communication channels for customers. These include:

- Contact through the Bank's website.
- Customer service desks in all the branches nationwide. •
- chat or SMS.
- Correspondence from customers.

Complaints Handling

We handle all complaints professionally taking due cognizance of the rights of our customers. The overriding target is to ensure that each complaint is resolved to the satisfaction of the customer without infringing the policies of the Bank or any regulation. Effort is made to resolve complaints at first level before escalation. All complaints are logged with tracking numbers and monitored for prompt resolution.

Customer Complaints and Protection Department

The Bank has a full-fledged department whose core mandate is to promptly resolve all customer complaints. The department is headed by a senior management staff and interfaces with the CBN and other regulators on all issues related to customer complaints and consumer protection. The department also renders support services to other departments of the Bank and branches, to ensure speedy resolution of customer complaints.

Complaints tracking and reporting

Customer complaints are carefully tracked, monitored and resolved and also used as a tool for improvement of our processes, products and services.

Independent reviews are conducted to identify the underlying causes of all customers' complaints and the learning points extracted to guard against reoccurrence in future. Updates and customer complaints reports are presented to Executive Management through the Operational Risk and Service Measurement Committee.

Reports on customer complaints are also sent to the Central Bank of Nigeria as required.

A break-down of complaints received and resolved by the bank from January 1 to December 31, 2021 are provided in the schedule below:

S/N	Description	Number of Complaints		Amount Claimed		Amount Refunded	
		2021	2020	2021	2020	2021	2020
				Million	Million	Million	Million
1	Pending complaints b/f	60	79	2,002	19,964	N/A	N/A
2	Received complaints	907,715	1,217	40,812	8,454	N/A	N/A
3	Resolved complaints	852,866	1,233	41,272	26,340	1,718	595
4	Unresolved complaints escalated to CBN	2	3	91	76	N/A	N/A
5	Unresolved complaints pending with the Bank c/f	54,909	60	1,542	2,002	N/A	N/A

24-hour Contact Centre (Trueserve) with feedback through emails, telephone, online



Report Of The Independent Consultant On The Appraisal Of The Board Of Directors Of Fidelity Bank Plc

For the year ended 31 December 2021

In compliance with the guidelines of Sections 2.8.3 of the Central Bank of Nigeria (CBN) Revised Code of Corporate Governance for Banks in Nigeria Post Consolidation ("the CBN Code") and Section 14.1 of the Nigerian Code of Corporate Governance 2018 ("the NCCG Code"), ("the Codes"), Fidelity Bank Plc. ("Fidelity Bank" or "the Bank") engaged KPMG Advisory Services to carry out an appraisal of the Board of Directors ("the Board") for the year ended 31 December 2021. The CBN Code mandates an annual appraisal of the Board with specific focus on the Board's structure and composition, responsibilities, processes and relationships, individual Director competencies and respective roles in the performance of the Board.

We have performed the procedures agreed with Fidelity Bank in respect of the appraisal of the Board in accordance with the provisions of the Codes. These procedures, which are limited in scope but sufficient for the Board's objectives in line with the Codes, are different in scope from an external audit. Consequently, no opinion is expressed by us on the activities reported upon.

Our approach to the appraisal of the Board involved a review of the Bank's board papers and minutes, key corporate governance structures, policies and practices as well as compliance with applicable codes of corporate governance. This included the review of the corporate governance framework and representations obtained from guestionnaires, one-on-one interviews with the members of the Board and senior management.

Based on our review, except as noted below, the Bank's corporate governance practices are largely in compliance with the key provisions of the Codes. Specific recommendations for further improving the Bank's governance practices are included in our detailed report to the Board. These include recommendations in the following key areas: duration of Board Committee meetings as well as the succession planning process.

Olumide Olayinka Partner, KPMG Advisory Services FRC/2013/ICAN/0000000427 1 April, 2022

Statement Of Corporate Responsibility For The Financial Statements

For the year ended 31 December 2021

In line with the provision of S. 405 of CAMA 2020, the Chief Executive Officer and Chief Financial officer of Fidelity Bank Plc have reviewed the Financial Statement of the bank for the financial year ended December 31, 2021 and accept responsibility for the financial and other information within the annual report based on the following:

- i. The audited financial statement do not contain any untrue statement of material fact or omit to state a material fact, which would make the statement misleading.
- ii. The audited financial statement and all other financial information included in the operation of the bank as of and for the period ended December 31, 2021.
- iii. The bank's internal controls are designed to ensure that all material information relating to the bank was provided to the Auditors in the course of the Audit.
- iv. The bank's internal controls were evaluated within 90 days of the financial reporting date and are effective as of 31 December 2021.
- v. That we have disclosed to the bank's Auditors and the Audit Committee that there are
- vi. There are no significant changes in internal controls or in other factors that could

17 March, 2021.

Victor Abejegah Chief Financial Officer FRC/2013/ICAN/0000001733

statements fairly present, in all material respects the financial condition and result of

no significant deficiencies in the design or operation of the bank's internal controls which could adversely affect the bank's ability to record, process, summaries and report financial data, and have discussed with the auditor's any weaknesses in internal controls observed in the cause of the Audit ; And that there is no fraud involving management or other employees which could have any significant impact in the bank's internal control.

significantly affect internal controls subsequent to the date of this audit, including any corrective actions with regard to any observed deficiencies and material weaknesses.

Nneka Onyeali-Ikpe Managing Director/Chief Executive Officer FRC/2013/NBA/00000016998





Statement Of Directors' Resposibilities In Relation To The Preparation Of The Financial Statements

For the year ended 31 December 2021

In accordance with the provisions of Sections 334 and 335 of the Companies and Allied Matters Act (CAMA), 2020, Sections 24 and 28 of the Banks and Other Financial Institutions Act (BOFIA), 2020, and the Financial Reporting Council Act No. 6, 2011, the Directors are responsible for the preparation of financial statements which give a true and fair view of the state of affairs of the Bank, and of the financial performance for the year. The responsibilities include ensuring that:

- (a) Appropriate internal controls are established to safeguard the assets of the Bank and to prevent and detect fraud and other irregularities.
- (b) The Bank keeps accounting records which disclose with reasonable accuracy the financial position of the Bank and which ensure that the financial statements comply with requirements of International Financial Reporting Standards as issued by the International Accounting Standards Board (IASB) and the Companies and Allied Matters Act (CAMA), 2020, Banks and other Financial Institutions Act (BOFIA), 2020, the Financial Reporting Council Act No. 6, 2011, Revised Prudential Guidelines and relevant circulars issued by the Central Bank of Nigeria.
- (c) The Bank has used appropriate accounting policies, consistently applied and supported by reasonable and prudent judgments and estimates, and that all applicable accounting standards have been followed; and
- (d) It is appropriate for the financial statements to be prepared on a going concern basis unless it is presumed that the Bank will not continue in business.

The Directors accept responsibility for the financial statements, which have been prepared using appropriate accounting policies supported by reasonable and prudent judgments and estimates in conformity with International Financial Reporting Standards as issued by the International Accounting Standards Board (IASB), the requirements of the Companies and Allied Matters Act (CAMA), 2020, Banks and other Financial Institutions Act (BOFIA), 2020, the Financial Reporting Council Act No. 6, 2011, Revised Prudential Guidelines, and relevant circulars issued by the Central Bank of Nigeria.

The Directors are of the opinion that the financial statements give a true and fair view of the state of the financial affairs of the Bank and its financial performance for the period.

The Directors further accept responsibility for the maintenance of accounting records that may be relied upon in the preparation of the financial statements, as well as adequate systems of financial control.

Nothing has come to the attention of the Directors to indicate that the Bank will not remain a going concern for at least twelve months from the date of this statement.

Signed on behalf of the Directors by: March 17, 2021

Kevin Ugwuoke Executive Director FRC/2020/003/0000022290 March 17, 2021

Nneka Onyeali-Ikpe Managing Director/ Chief Executive Officer FRC/2013/NBA/00000016998 March 17, 2021



Independent Auditor's Report To The Members Of Fidelity Bank Plc

The key audit matters below relate to the audit of the financial statements:

Key Audit Matter

Opinion

We have audited the financial statements of Fidelity Bank Plc set out on pages 133 to 279 which comprise the statements of financial position as at 31 December 2021, the profit or loss and other comprehensive income, statements of changes in equity, statements of cash flows for the year then ended and the notes to the financial statements including a summary of significant accounting policies.

In our opinion, the financial statements give a true and fair view of the financial position of the Bank as at 31 December 2021 and its financial performance and cash flows for the year then ended in accordance with International Financial Reporting Standards, the requirements of the Companies and Allied Matters Act 2020, Banks and Other Financial Institutions Act 2020 and the Financial Reporting Council of Nigeria Act No 6, 2011 and relevant Central Bank of Nigeria Guidelines and Circulars.

Basis for Opinion

We conducted our audit in accordance with International Standards on Auditing (ISAs). Our responsibilities under those standards are further described in the Auditor's Responsibilities for the Audit of the Financial Statements section of our report. We are independent of the Bank in accordance with the requirements of the International Ethics Standards Board for Accountants' (IESBA) International Code of Ethics for Professional Accountants (including International Independence Standards) (IESBA code) and other independence requirements applicable to performing audits of financial statements in Nigeria. We have fulfilled our other ethical responsibilities in accordance with the IESBA code and other ethical requirements that are relevant to our audit of financial statements in Nigeria.

We believe that the audit evidence we have obtained is sufficient and appropriate to provide a basis for our opinion.

Key Audit Matters

Key audit matters are those matters that, in our professional judgment, were of most significance in our audit of the financial statements of the current year. This matter was addressed in the context of our audit of the financial statements as a whole and in forming our opinion thereon and we do not provide a separate opinion on this matter.

Impairment of Loans and advances

Loans and advances make up a significant portion of the total assets of the bank. As at 31 December 2021, gross loans and advances were N1.73trillion (2020: N1.39trillion) comprising local and foreign denominated loans against which total loan impairment of N74.1billion (2020: N67.5 billion) was recorded, resulting in a net loan balance of N1.66 trillion (2020: N1.33 trillion). This value represents 50% (2020: 48%) of the total assets as at the reporting date.

The basis of the impairment on loans and advances is summarized in the accounting policies to the audited financial statements. The Directors have assessed the bank's loan loss impairment using the expected credit loss (ECL) model, in accordance with the provisions of IFRS 9 - Financial Instruments.

The Directors exercised significant judgement and assumptions in the process of determining the value recorded as loan and advance impairment. Some of these iudgements and assumptions include:

- (i). Segmentation of loans and advances into portfolios with similar characteristics
- (ii). Using a combination of payment history, credit ratings and prudential classification used to determine whether a significant increase in credit risk (SICR) occurred since origination that requires migration from stage 1 to stage 2 and default that require movement to stage 3.
- (iii). Estimation of probability of default (PD), loss given default (LGD) (including realization of the collateral) exposure at default (EAD).

Deloitte

How the matter was addressed in the audit

We focused our testing of the impairment on loans and advances to customers on the key assumptions and inputs made by Directors. Specifically, with the assistance of our technology and credit specialists, our audit procedures included the following:

(a). Through discussion and inspection we established an understanding of the processes, systems, models, data and assumptions used, and the governance of all these during the origination and collection of loans and advances, and the subsequent impairment thereof as required by IFRS when there is a SICR.

(b). Our IT specialists tested the design and operating effectiveness of the key General and IT Controls (GITC) on the loan impairment system, automated controls around the timely identification and determination of the impairment of loans and advances, including data inputs, and the interfaces between the core banking system and the loan impairment system.

(c). We tested a sample of loans and advances (including loans that had not been identified by management as potentially impaired) to form our own assessment as to whether impairment events had occurred and had been identified in a timely manner. We challenged management's judgements on loans that were not reported as being impaired in sectors that are currently experiencing difficult economic and market conditions, such as the oil and gas and power sectors.

(d). With the help of our credit risk specialists, E28 we tested whether the loans and advances, undrawn facilities and historical payment data used in the models were accurate and assessed and challenged whether the modelling assumptions applied by management in their models



Key Audit Matter

How the matter was addressed in the audit

(iv). Assumptions and weightings applied to the macro-economic variables used as part of the forward-looking information.

(v). The credit conversion factor (CCF) used when determining the required impairment on off-balance sheet exposures such as undrawn facilities and guarantees.

(vi). The accounting treatment applied when loan terms are modified.

In view of the above areas where significant estimates and judgements were made and in view of the size of loans and advances portfolio, the audit of loan impairment is considered a key audit matter.

Valuation of unquoted investments

The Bank's investment securities at 31 December 2021 include unquoted equity investments of N26.21 billion (N2020 – N17.69) billion for which there are no liquid markets.

As contained in note 24, the assets are carried at fair value through Other Comprehensive Income in line with the requirements of IFRS 9, Financial Instruments. (such as portfolio segmentation, PD, LGD, EAD, SICR, CCR, default, write off, recovery, cure, ratings, collateral value and timing, the effective interest rate, modifications, and the multiple economic scenarios and probability weights used for the forwardlooking assumptions) were reasonable in light of the requirements of the applicable financial reporting standards, the bank's own historical experience, the economic climate, the current operational processes as well as our own knowledge of practices used by other similar banks.

(e). We extracted the required data from the bank's modelling system, determined our own assumptions, and recalculated the impairment for all portfolios using our own model. We compared our results with those of management, to assess whether there was any indication of error or management bias. Where a significant difference occurred, management revisited their own models and assumptions or appropriately challenged ours.

(f). We selected a sample of the individually significant loans, established the loan, collateral and payment terms and actual performance for each of these and assessed whether the rating and the impairment applied was reasonable.

(g). We reviewed the disclosures in the financial statements for reasonableness and compliance with the requirements of IFRS 7.

We focused our attention on auditing the valuation of unquoted investment securities by looking specifically into the valuation model, inputs and key assumptions made by directors.

Our audit procedures included:

• Evaluating the design and implementation of relevant controls over generation of key inputs that went into the valuation model.

Key Audit Matter

Given the non-availability of market prices for these securities, determination of their fair valuation by management involves exercise of significant assumptions and judgments regarding the cash flow forecasts, growth rate and discount rate utilised in the valuation model. This is why it is considered a key audit matter.

The Directors have done a valuation to determine the fair value of the unquoted investment securities and details of the valuation work, including all relevant assumptions used, key inputs and data that go into the estimate of the fair value of the unquoted investments was made available for our review.

The financial statements of the Bank for the year ended 31 December 2020 were audited by another auditor who expressed an unmodified opinion on those statements on 26 March 2021.

Other Information

The Directors are responsible for the other information. The other information comprises the Report of the Directors, Statement of Corporate Responsibility for the Financial Statements, Statement of Directors' Responsibilities in relation to the preparation of the financial statements, Report of Statutory Audit Committee, Corporate Governance Report, Value added statement and Five-year financial summary, which we obtained prior to the date of this report. The other information does not include the financial statements and our auditors' report thereon. Our opinion on the financial statements does not cover the other information and we do not express an audit opinion or any form of assurance conclusion thereon.

In connection with our audit of the financial statements, our responsibility is to read the other information and, in doing so, consider whether the other information is materially inconsistent with the financial statements or our knowledge obtained in the audit, or otherwise appears to be materially misstated.

In connection with our audit of the financial statements, our responsibility is to read the other information and, in doing so, consider whether the other information is materially inconsistent with the financial statements or our knowledge obtained in the audit, or otherwise appears to be materially misstated. If, based on the work we have performed on the other information obtained prior to the date of this auditor's report, we conclude that there is a material misstatement of this other information, we are required to report that fact. We have nothing to report in this regard.

Deloitte.

How the matter was addressed in the audit

• Obtaining direct confirmation of the existence and units of the different holdings with the investees' registrars and/or secretariats.

We engaged our valuation specialist who performed the procedures below:

- Critically evaluating whether the models used by management to calculate the fair values of the unquoted securities comply with the requirements of IFRS 9- Financial Instruments and IFRS 13-Fair value Measurements.
- Validating the assumptions used to calculate the discount rates used and recalculated these rates.
- Checking the mathematical accuracy of the valuation calculations.
- Subjecting the key assumptions within the model to sensitivity analysis.



If, based on the work we have performed, we conclude that there is a material misstatement of this other information, we are required to report that fact. We have nothing to report in this regard.

Responsibilities of the Directors for the Financial Statements

The directors are responsible for the preparation of the financial statements that give a true and fair view in accordance with International Financial Reporting Standards and the requirements of the Companies and Allied Matters Act 2020, Banks and Other Financial Institutions Act 2020, Financial Reporting Council Act, 2011 and for such internal control as the directors determine is necessary to enable the preparation of financial statements that are free from material misstatement, whether due to fraud or error.

In preparing the financial statements, the directors are responsible for assessing the Bank's ability to continue as a going concern, disclosing, as applicable, matters related to going concern and using the going concern basis of accounting unless the directors either intend to liquidate the Bank or to cease operations, or have no realistic alternative but to do so..

Auditor's Responsibilities for the Audit of the Financial Statements

Our objectives are to obtain reasonable assurance about whether the financial statements as a whole are free from material misstatement, whether due to fraud or error and to issue an auditor's report that includes our opinion. Reasonable assurance is a high level of assurance but is not a guarantee that an audit conducted in accordance with ISAs will always detect a material misstatement when it exists.

Misstatements can arise from fraud or error and are considered material if, individually or in the aggregate, they could reasonably be expected to influence the economic decisions of users taken on the basis of these financial statements.

As part of an audit in accordance with ISAs, we exercise professional judgment and maintain professional skepticism throughout the audit. We also:

- Identify and assess the risks of material misstatement of the financial statements, whether due to fraud or error, design and perform audit procedures responsive to those risks, and obtain audit evidence that is sufficient and appropriate to provide a basis for our opinion. The risk of not detecting a material misstatement resulting from fraud is higher than for one resulting from error, as fraud may involve collusion, forgery, intentional omissions, misrepresentations, or the override of internal control.
- Obtain an understanding of internal control relevant to the audit in order to design • audit procedures that are appropriate in the circumstances, but not for the purpose of expressing an opinion on the effectiveness of the Bank's internal control.
- Evaluate the appropriateness of accounting policies used and the reasonableness of accounting estimates and related disclosures made by the Directors.
- Conclude on the appropriateness of the Directors' use of the going concern basis of accounting and based on the audit evidence obtained, whether a material uncertainty exists related to events or conditions that may cast significant doubt on the Bank's ability to continue as a going concern. If we conclude that a material uncertainty exists, we are required to draw attention in our auditor's report to the related disclosures in the financial statements or, if such disclosures are inadequate, to modify our opinion. Our conclusions are based on the audit evidence obtained up to the date of our auditor's report. However, future events or conditions may cause the Bank to cease to continue as a going concern.

• Evaluate the overall presentation, structure and content of the financial statements, transactions and events in a manner that achieves fair presentation.

We communicate with the Directors regarding, among other matters, the planned scope and timing of the audit and significant audit findings, including any significant deficiencies in internal control that we identify during our audit. We also provide the Audit Committee and Directors with a statement that we have complied with relevant ethical requirements regarding independence and to communicate with them all relationships and other matters that may reasonably be thought to bear on our independence and where applicable actions taken to eliminate threats or safeguards applied.

From the matters communicated with the Audit Committee and the Directors, we determine the matter that was of most significance in the audit of the financial statements of the current year and is therefore the key audit matter. We describe this matter in our auditor's report unless law or regulation precludes public disclosure about the matter or when, in extremely rare circumstances, we determine that a matter should not be communicated in our report because the adverse consequences of doing so would reasonably be expected to outweigh the benefits derivable from such communication.

Report on Other Legal and Regulatory Requirements

In accordance with the fifth Schedule of Companies and Allied Matters Act 2020 we expressly state that:

- i. knowledge and belief were necessary for the purpose of our audit.
- ii. those books.
- iii. The Bank's financial position and its statement of profit or loss and other comprehensive income agree with the books of account and returns.

Details of insider-related credits are disclosed in note 38 to the annual financial statements in accordance with Central Bank of Nigeria circular BSD/1/2004. Contraventions of the Banks and Other Financial Institutions (BOFIA) Act 2020 and Central Bank of Nigeria circulars and the related penalties are disclosed in note 41.1 to the annual financial statements in accordance with Central Bank of Nigeria circulars and guidelines.

lodetay

Signed: Yetunde Odetayo FRC/2013/ICAN/000000823 For: Deloitte & Touche (Chartered Accountants) Lagos, Nigeria. 31 March 2022



including the disclosures, and whether the financial statements represent the underlying

We have obtained all the information and explanation which to the best of our

The Bank has kept proper books of account, so far as appears from our examination of





For Transactions On The Go **Use Fidelity Online Banking**

Download the new and upgraded Fidelity Online Banking App.







Call 0700 3433 5489 true.serve@fidelitybank.ng



Fidelity Bank Plc FOLLOW US: 👔 🈏 🧰 🙆 🕒 www.fidelitybank.ng



The Bank's financial statements for the year ended 31 December 2021 have been prepared in accordance with International Financial Reporting Standards ("IFRS") as issued by the International Accounting Standards Board ("IASB") and in the manner required by the Companies and Allied Matters Act of Nigeria , the Financial Reporting Council of Nigeria Act, the Banks and other Financial Institutions Act of Nigeria, and relevant Central Bank of Nigeria circulars.



"

"

For The Year Ended 31 December 2021 Attributable to equity holders

Statement Of Profit Or Loss And Other Comprehensive Income

for the year ended 31 December 2021

-	Neter	2021	2020
	Notes	N'million	N'million
Gross Earnings		250,774	206,204
Interest revenue calculated using the effective interest rate method	6	186,783	168,551
Other interest and similar income	12.1	16,781	8,202
Interest expense calculated using the effective interest rate method	7	(108,687)	(72,630)
Net interest income		94,877	104,123
Credit loss expense	8	(7,035)	(16,858)
Net interest income after credit loss expense		87,842	87,265
Fee and commission income	9	29,406	19,853
Fee and commission expense	9	(8,624)	(6,144)
Net losses on derecognition of financial assets measured at amortised cost	10	-	-
Other operating income	11	17,803	9,598
Net loss/gains from financial assets at fair value through profit or loss	12	(4,904)	1,115
Net operating income		121,524	111,68
Personnel expenses	13	(23,470)	(25,367)
Depreciation and amortisation	14	(7,174)	(6,207)
Other operating expenses	15	(52,814)	(52,059)
Total operating expenses	15	(83,458)	(83,633)
Profit before income tax expense		38,066	28,054
Income tax expense	16	(2,487)	(1,404)
Profit For The Year		35,579	26,650
Other comprehensive income:			
Items that will not be reclassified subsequently to profit or loss			
Fair value gains on equity instruments at fair value through other comprehensive income**	24.3.1	7,917	3,149
Total items that will not be reclassified to profit or loss in subsequent period		7,917	3,149
Items that will be reclassified subsequently to profit or loss			
Debt instruments at fair value through other comprehensive income**:			
- Net change in fair value during the year		(6,777)	19,338
- Changes in allowance for expected credit losses		(617)	2
- Reclassification adjustments to profit or loss	17	(5,494)	(3,843)
Net (losses)/gains on debt instruments at fair value through other comprehensive income		(12,888)	15,497
Total items that will be reclassified to profit or loss		(12,888)	15,497
Other comprehensive income for the year, net of tax		(4,971)	18,646
Total comprehensive income for the year, net of tax		30,608	45,296
Earnings per share			
Basic and diluted (in kobo)	18	123	92

2021 2020

** Income from these instruments is exempted from tax

The accompanying notes to the financial statements are an integral part of these financial statements.

Statement Of Financial Position

as at 31 December 2021

Chairman

	Notes	2021	2020
	Notes	N'million	N'million
ASSETS			
Cash and Cash equivalents	19	219,253	328,493
Restricted balances with central bank	20	686,097	540,129
Loans and advances to customers	22	1,658,412	1,326,106
Derivative financial assets	23	49,574	7,072
Investment securities:			
Financial assets at fair value through profit or loss (FVTPL)	24.1	5,207	47,118
Debt instruments at fair value through other comprehensive income (FVOCI)	24.2	100,009	265,980
Equity instruments at fair value through other comprehensive income (FVOCI)	24.3	26,207	17,685
Debt instrument at amortised cost	24.4	441,452	137,804
Other assets	29	58,383	44,380
Right-of-use assets	26	1,477	1,652
Property, plant and equipment	25	39,440	38,446
Intangible assets	27	3,968	3,283
Total Assets		3,289,479	2,758,148
Liabilities			
Deposits from customers	30	2,024,806	1,699,026
Derivative financial liabilities	23	425	1,143
Current income tax payable	16	3,899	2,307
Other liabilities	31	490,755	517,093
Provisions	32	3,413	4,075
Debts issued and other borrowed funds	33	468,413	260,971
TOTAL LIABILITIES		2,991,710	2,484,615
EQUITY			
Share capital	34	14,481	14,481
Share premium	35	101,272	101,272
Retained earnings	35	67,716	66,700
Other equity reserves:			
Statutory reserve	35	44,343	39,006
Small scale investment reserve (SSI)	35	764	764
Non-distributable regulatory risk reserve	35	27,440	6,365
Fair value reserve	35	34,644	39,615
AGSMEIS reserve	35	7,109	5,330
Total equity		297,769	273,533
TOTAL LIABILITIES AND EQUITY		3,289,479	2,758,148

The accompanying notes to the financial statements are an integral part of these financial statements. The financial statements were approved by the Board of Directors on 17 March 2022 and signed on its behalf by:



FRC/2013/IODN/0000004048

134

Nneka Onyeali-Ikpe Managing Director/ Chief Executive Officer FRC/2013/NBA/00000016998



_

135

136

For The Year Ended 31 December 2021 Attributable to equity holders

Statement Of Changes In Equity

for the year ended 31 December 2021

	Share capital	Share premium	Retained earnings	Statutory reserve	Small scale investment reserve	Non- distributable regulatory risk reserve	Fair value reserve	AGSMEIS reserve	Total equity
	N'million	N'million	N'million	N'million	N'million	N'million	N'million	N'million	N'million
As at 1 January 2021	14,481	101,272	66,700	39,006	764	6,365	39,615	5,330	273,533
Profit for the year		ı	35,579	ı	ı	ı	ı	,	35,579
Other comprehensive income		ı	ı	ı		ı			ı
Net change in fair value of debt instrument at FVOCI						ı	(6,777)	ı	(6,777)
Net change in fair value of equity instrument at FVOCI	ı	,		ı	ı	ı	7,917	,	7,917
Changes in allowance for expected credit losses	ı	,		·	ı	ı	(617)		(617)
Reclassification adjustment for realised net gains	·				ı	ı	(5494)		(5494)
Total comprehensive income for the year	ı	ı	35,579	ı		6,365	(4,971)		30,608
Dividends	ı	ı	(6,372)	ı	ı	ı	,		(6,372)
Transfers between reserves (Note 43)	,	ı	(28,191)	5,337		21,075	,	1,779	ı
At 31 December 2021	14,481	101,272	67,716	44,343	764	27,440	34,644	7,109	297,769
Statement of changes in equity for the year ended 31 December 2020	r ended 31 [Jecember 2	020						
As at 1 January 2020	14,481	101,272	43,642	35,008	764	13,897	20,969	3,997	234,030
Profit for the year	ı	ı	26,650	ı		ı	ı		26,650
Other comprehensive income:									
Net change in fair value of debt instruments at FVOCI	·	ı		·		ı	19,338		19,338
Net change in fair value of equity instruments at FVOCI	ı	ı		·	ı	ı	3,149		3,149
Changes in allowance for expected credit losses	·	ı			ı	·	7	ı	2
Reclassification adjustment for realised net gains	·	ı				ı	(3,843)		(3,843)
Total comprehensive income for the year	,	ı	26,650	ı		ı	18,646	,	45,296
Dividends		ı	(5,793)	·					(5,793)
Transfers between reserves (Note 43)			2,201	3,998		(7,532)		1,333	ı
At 31 December 2020	14,481	101,272	66,700	39,006	764	6,365	39,615	5,330	273,533

The accompanying notes to the financial statements are an integral part of these financial statements.

Statement Of Cash Flows

for the year ended 31 December 2021

Operating Activities	
----------------------	--

Cash flows (used in)/from operations

Interest received

Interest paid

Income tax paid

Net cash flows (used in) operating activities

Investing activities

Purchase of property, plant and equipment Proceeds from sale of property, plant and equi Purchase of intangible assets Purchase of debt instruments at FVOCI Purchase of debt instruments at amortised cos Redemption of financial assets at amortised co Redemption of debt financial assets at FVOCI Purchase of equity instruments at FVOCI Dividend received Net cash flows (used in)/from investing activi

Financing activities

Dividends paid

Lease payment

Proceeds of debts issued and other borrowed

Payment of interest portion of debts issued an borrowed funds

Repayment of principal portion of debts issued other borrowed funds

Net cash flows (used in)/from financing activit

Net increase in cash and cash equivalents

Net foreign exchange difference on cash and c equivalents

Cash and cash equivalents at 1 January

Cash and cash equivalents at 31 December

The accompanying notes to the financial statements are an integral part of these financial statements.



		2021	2020
	Notes	N'million	N'million
	36	(211,704)	143,867
		179,317	150,922
		(84,032)	(50,734)
	16c	(581)	(1,436)
		(117,000)	242,619
	25	(4,352)	(3,366)
ipment		145	74
	26	(578)	(3,994)
	24.6.1	(82,947)	(227,986)
st		(357,286)	(86,485)
ost	24.6.2	65,812	70,325
	24.6.1	214,502	118,111
	24.3	(622)	-
	10	817	855
rities		(164,511)	(132,466)
		(6.770)	(5,793)
	26	(6,372) (676)	(796)
funds	33	226,657	36,832
nd other			
	33	(29,299)	(24,903)
d and	33	(29,601)	(50,904)
ties		160,709	(45,564)
		100,700	(10,004)
		(120,802)	64,589
cash	11	11,562	3,989
	19	328,493	259,915
	19	219,253	328,493



Notes To The Financial Statements

1. Corporate Information

These financial statements are for Fidelity Bank Plc (the "Bank"), a company incorporated in Nigeria on 19 November 1987. The registered office address of the Bank is at Fidelity Place, 2, Kofo Abayomi Street, Victoria Island, Lagos, Nigeria.

The principal activity of the Bank is the provision of banking and other financial services to corporate and individual customers. Fidelity Bank Plc provides a full range of financial services including investment, commercial and retail banking.

2. Summary Of Significant Accounting Policies

2.1 Introduction to Summary of Significant Accounting Policies

The principal accounting policies adopted in the preparation of these financial statements are set out below. These policies have been consistently applied to the period presented, unless otherwise stated.

2.1.1 Basis of Preparation

The Bank's financial statements for the year ended **31 December 2021** have been prepared in accordance with International Financial Reporting Standards ("IFRS") as issued by the International Accounting Standards Board ("IASB") and in the manner required by the Companies and Allied Matters Act of Nigeria , the Financial Reporting Council of Nigeria Act, the Banks and other Financial Institutions Act of Nigeria, and relevant Central Bank of Nigeria circulars.

The financial statements comprise the statement of profit or loss and other comprehensive income, the statement of financial position, the statement of changes in equity, statement of cashflows, significant accounting policies and the notes to the financial statements.

The financial statements have been prepared in accordance with the going concern principle under the historical cost convention, except for financial assets and financial liabilities measured at fair value.

The financial statements are presented in Naira, which is the Bank's presentation currency. The figures shown in the financial statements are stated in Naira millions.

2.1.2 Changes on Accounting Policies and Disclosures

New and amended standards and interpretations

The Company applied for the first time, certain standards and amendments, which are effective for annual periods beginning on or after 1 January 2021. Their adoption has not had any material impact on the disclosures or on the amounts reported in these financial statements.

The Company has not early adopted any other standard, interpretation or amendment that has been issued but not yet effective.

a. Interest Rate Benchmark Reform - Phase 2 - Amendments to IFRS 9, IAS 39, IFRS 7, IFRS 4 and IFRS 16

In the current year, IASB published the Phase 2 amendments Interest Rate Benchmark Reform-Amendments to IFRS 9, IAS 39, IFRS 7, IFRS 4 and IFRS 16. Adopting these amendments enables the Company to reflect the effects of transitioning from interbank offered rates (IBOR) to alternative benchmark interest rates (also referred to as 'risk free rates' or RFRs) without giving rise to accounting impacts that would not provide useful information to users of financial statements.

The amendments are relevant for the following types of hedging relationships and financial instruments of the Company, all of which extend beyond 2021:

- hedge of fixed rate debt in respect of the GBP LIBOR risk component
- hedge of IBOR-linked bank borrowings.
- interest rate benchmark reform.

This standard does not apply to the Company in the current financial year.

Covid-19-Related Rent Concessions beyond 30 June 2021 Amendments to IFRS 16

In March 2021, the Board amended the conditions of the practical expedient in IFRS 16 that provides relief to lessees from applying the IFRS 16 guidance on lease modifications to rent concessions arising as a direct consequence of the Covid-19 pandemic. As a practical expedient, a lessee may elect not to assess whether a Covid-19 related rent concession from a lessor is a lease modification. A lessee that makes this election accounts for any change in lease payments resulting from the Covid-19 related rent concession the same way it would account for the change under IFRS 16, if the change were not a lease modification.

Following the amendment, the practical expedient now applies to rent concessions for which any reduction in lease payments affects only payments originally due on or before 30 June 2022, provided the other conditions for applying the practical expedient are met. The amendment applies to annual reporting periods beginning on or after 1 April 2021. However, the Company has not received Covid-19-related rent concessions but plans to apply the practical expedient if it becomes applicable within allowed period of application.

New and revised IFRS Standards in issue but not yet effective

A number of standards, interpretations and amendments thereto, had been issued by the IASB which are effective but do not impact on these financial statements as summarized in the table below:

• Fair value hedges where LIBOR-linked derivatives are designated as a fair value

• Cash flow hedges where IBOR-linked derivatives are designated as a cash flow

• Bills or exchange and lease liabilities which reference LIBORs and are subject to the





Accounting Policies

Pronouncement	Nature of change
IFRS 17 (including the June 2020 amendments to IFRS 17) insurance contracts	IFRS 17 establishes the principles for the recognition, measurement, presentation and disclosure of insurance contracts and supersedes IFRS 4 Insurance Contracts.
	IFRS 17 outlines a general model, which is modified for insurance contracts with direct participation features, described as the variable fee approach. The general model is simplified if certain criteria are met by measuring the liability for remaining coverage using the premium allocation approach.
	The general model uses current assumptions to estimate the amount, timing and uncertainty of future cash flows and it explicitly measures the cost of that uncertainty. It takes into account market interest rates and the impact of policyholders' options and guarantees.
	IFRS 17 must be applied retrospectively unless impracticable, in which case the modified retrospective approach or the fair value approach is applied. For the purpose of the transition requirements, the date of initial application is the start of the annual reporting period in which the entity first applies the Standard, and the transition date is the beginning of the period immediately preceding the date of initial application.
Amendments to IFRS 10 Consolidated Financial Statements and IAS 28 Investments in Associates and Joint Ventures—Sale or Contribution of Assets between an Investor and its Associate or Joint Venture.	The amendments to IFRS 10 and IAS 28 deal with situations where there is a sale or contribution of assets between an investor and its associate or joint venture. Specifically, the amendments state that gains or losses resulting from the loss of control of a subsidiary that does not contain a business in a transaction with an associate or a joint venture that is accounted for using the equity method, are recognised in the parent's profit or loss only to the extent of the unrelated investors' interests in that associate or joint venture. Similarly, gains and losses resulting from the remeasurement of investments retained in any former subsidiary (that has

Nature of change

become an associate or a joint venture that is accounted for using the equity method) to fair value are recognised in the former parent's profit or loss only to the extent of the unrelated investors' interests in the new associate or joint venture.

The effective date of the amendments has yet to be set by the Board; however, earlier application of the amendments is permitted. The directors of the Company anticipate that the application of these amendments may have an impact on the Group's consolidated financial statements in future periods should such transactions arise.

The Company is not a group company and as such, this standard would not apply.

The amendments to IAS 1 affect only the presentation of liabilities as current or non-current in the statement of financial position and not the amount or timing of recognition of any asset, liability, income or expenses, or the information disclosed about those items.

The amendments clarify that the classification of liabilities as current or non-current is based on rights that are in existence at the end of the reporting period, specify that classification is unaffected by expectations about whether an entity will exercise its right to defer settlement of a liability, explain that rights are in existence if covenants are complied with at the end of the reporting period, and introduce a definition of 'settlement' to make clear that settlement refers to the transfer to the counterparty of cash, equity instruments, other assets or services.

Theamendmentsareappliedretrospectively for annual periods beginning on or after 1 January 2023, with early application permitted.

141

Accounting Policies

Pronouncement	Nature of change	Pro
	become an associate or a joint venture that is accounted for using the equity method) to fair value are recognised in the former parent's profit or loss only to the extent of the unrelated investors' interests in the new associate or joint venture. The effective date of the amendments has yet to be set by the Board; however, earlier application of the amendments is permitted. The directors of the Company anticipate that the application of these amendments may have an impact on the Group's consolidated financial statements in future periods should such transactions arise. The Company is not a group company and	Amendments Combinations—F Framework.
Amendments to IAS 1 Presentation of Financial Statements—Classification of Liabilities as Current or Noncurrent.	as such, this standard would not apply. The amendments to IAS 1 affect only the presentation of liabilities as current or non-current in the statement of financial position and not the amount or timing of recognition of any asset, liability, income or expenses, or the information disclosed about those items. The amendments clarify that the classification of liabilities as current or non-current is based on rights that are in existence at the end of the reporting period,	
	specify that classification is unaffected by expectations about whether an entity will exercise its right to defer settlement of a liability, explain that rights are in existence if covenants are complied with at the end of the reporting period, and introduce a definition of 'settlement' to make clear that settlement refers to the transfer to the counterparty of cash, equity instruments, other assets or services. Theamendmentsare applied retrospectively for annual periods beginning on or after 1 January 2023, with early application permitted.	Amendments to Equipment—Pro

Pronouncement

Amendments to IFRS 3 Business Combinations—Reference to the Conceptual Framework.

Amendments to IAS 16 Property, Plant and Equipment—Proceeds before Intended Use.

Nature of change

The Company would apply the standard retrospectively before its application date.

The amendments updated IFRS 3 so that it refers to the 2018 Conceptual Framework instead of the 1989 Framework.

They also add to IFRS 3 a requirement that, for obligations within the scope of IAS 37, an acquirer applies IAS 37 to determine whether at the acquisition date a present obligation exists as a result of past events. For a levy that would be within the scope of IFRIC 21 Levies, the acquirer applies IFRIC 21 to determine whether the obligating event that gives rise to a liability to pay the levy has occurred by the acquisition date.

Finally, the amendments add an explicit statement that an acquirer does not recognise contingent assets acquired in a business combination.

The amendments are effective for business combinations for which the date of acquisition is on or after the beginning of the first annual period beginning on or after 1 January 2022. Early application is permitted if an entity also applies all other updated references (published together with the updated Conceptual Framework) at the same time or earlier.

The amendments prohibit deducting from the cost of an item of property, plant and equipment any proceeds from selling items produced before that asset is available for use, i.e. proceeds while bringing the asset to the location and condition necessary for it to be capable of operating in the manner intended by management. Consequently, an entity recognises such sales proceeds and related costs in profit or loss. The entity measures the cost of those items in accordance with IAS 2 Inventories.

Pronouncement

Accounting Policies

The amendments also clarify the meaning of 'testing whether an asset is functioning properly'. IAS 16 now specifies this as assessing whether the technical and physical performance of the asset is such that it is capable of being used in the production or supply of goods or services, for rental to others, or for administrative purposes. If not presented separately in the statement of comprehensive income, the financial statements shall disclose the amounts of proceeds and cost included in profit or loss that relate to items produced that are not an output of the entity's ordinary activities, and which line item(s) in the statement of comprehensive income include(s) such proceeds and cost. Theamendmentsareappliedretrospectively, but only to items of property, plant and equipment that are brought to the location and condition necessary for them to be capable of operating in the manner intended by management on or after the beginning of the earliest period presented in the financial statements in which the entity first applies the amendments. The entity shall recognise the cumulative effect of initially applying the amendments as an adjustment to the opening balance of retained earnings (or other component of equity, as appropriate) at the beginning of that earliest period presented. The amendments are effective for annual Amendments to IAS 37 Provisions, periods beginning on or after 1 January Contingent Liabilities and Contingent 2022, with early application permitted. Assets-Onerous Contracts-Cost of Fulfilling a Contract. The amendments specify that the 'cost of fulfilling' a contract comprises the 'costs' that relate directly to the contract'. Costs that relate directly to a contract consist

Nature of change

of both the incremental costs of fulfilling

that contract (examples would be direct

labour or materials) and an allocation of other costs that relate directly to fulfilling Pronouncement

Annual Improvements to IFRS Standards 2018-2020—Amendments to IFRS 1 Firsttime Adoption of International Financial Reporting Standards, IFRS 9 Financial Instruments, IFRS 16 Leases, and IAS 41 Agriculture.

Nature of change

contracts (an example would be the allocation of the depreciation charge for an item of property, plant and equipment used in fulfilling the contract).

The amendments are effective for annual periods beginning on or after 1 January 2022, with early application permitted.

The Annual Improvements include amendments to four Standards:

IFRS 1 First-time Adoption of International Financial Reporting Standards

The amendment provides additional relief to a subsidiary which becomes a first-time adopter later than its parent in respect of accounting for cumulative translation differences. As a result of the amendment, a subsidiary that uses the exemption in IFRS 1:D16(a) can now also elect to measure cumulative translation differences for all foreign operations at the carrying amount that would be included in the parent's consolidated financial statements. based on the parent's date of transition to IFRS Standards, if no adjustments were made for consolidation procedures and for the effects of the business combination in which the parent acquired the subsidiary. A similar election is available to an associate or joint venture that uses the exemption in IFRS 1:D16(a).

IFRS 9 Financial Instruments

The amendment clarifies that in applying the '10 per cent' test to assess whether to derecognise a financial liability, an entity includes only fees paid or received between the entity (the borrower) and the lender, including fees paid or received by either the entity or the lender on the other's behalf. The amendment is applied prospectively to modifications and exchanges that occur on or after the date the entity





Accounting Policies

2.1.3 Significant accounting judgements, estimates and assumptions

The preparation of the Bank's financial statements requires management to make judgements, estimates and assumptions that affect the reported amount of revenues, expenses, assets and liabilities and the accompanying disclosure, as well as the disclosure of contingent liability about these assumptions and estimates that could result in outcomes that require a material adjustment to the carrying amount of assets and liabilities affected in future periods.

Management discusses with the Audit Committee the development, selection and disclosure of the Bank's critical accounting policies and estimates, and the application of these policies and estimates.

Estimates And Assumptions

The key assumption concerning the future and other key sources of estimation uncertainly at the reporting date, that have a significant risk of causing a material adjustment to the carrying amounts of assets and liabilities within the next financial period, are described below. The Bank based its assumption and estimates on parameters available when the financial statements were prepared. Existing circumstances and assumption about future developments, however, may change due to market changes or circumstances beyond the control of the Bank. Such changes are reflected in the assumptions when they occur.

Going Concern

Following the continued spread of the Covid-19 pandemic and increased vaccination to check further spread, the Bank still sees relative uncertainties and further market volatility. Governments intensified measures in curtailing the further spread of the virus. In the event of a further escalation of the pandemic, there may be an effect on the financial performance of the Bank. The Bank has taken measures to ensure that its employees continue to be safe. Measures have been taken to minimise the impact of the pandemic and to continue operations.

Business continues to function well and largely uninterrupted. The Bank continues to provide access to vital materials for modern life. The Bank is showing that this can be done responsibly and efficiently in challenging circumstances.

Given the continued nature of Covid-19, uncertainties will remain with doubts about reasonable estimate of the future impact. However, the financial situation of the Bank is currently healthy and it does not believe that the impact of the Covid-19 pandemic will have a material adverse effect on our financial condition or liquidity. Therefore, based on the Bank's liquidity and expected yearly cash outflow, the Bank expects that it will be able to meet its financial obligations and therefore continues to adopt a going concern assumption as the basis for preparing its financial statements.

Depreciation and carrying value of property, plant and equipment

The estimation of the useful lives of assets is based on management's judgement. Any material adjustment to the estimated useful lives of items of property and equipment will have an impact on the carrying value of these items.

Allowances for credit losses

Measurement of the expected credit loss allowance

The measurement of the expected credit loss allowance for financial assets measured at amortised cost and FVOCI is an area that requires the use of complex models and significant assumptions about future economic conditions and credit behaviour (e.g. the likelihood of customers defaulting and the resulting losses). Explanation of the inputs, assumptions and estimation techniques used in measuring ECL is further detailed in Note 3, which also sets out key sensitivities of the ECL to changes in these elements.

A number of significant judgements are also required in applying the accounting requirements for measuring ECL,

- Determining criteria for significant increase in credit risk;
- Choosing appropriate models and assumptions for the measurement of ECL; •
- each type of product/market and the associated ECL;
- Establishing groups of similar financial assets for the purposes of measuring ECL.

The extended uncertainties caused by Covid-19, and the volatility in macro economic variables have required the Bank to update the inputs and assumptions used for the determination of expected credit losses ("ECLs") as at 31 December 2021.

Determination of collateral Value

Management monitors market value of collateral on a regular basis. Management uses its experienced judgement on independent opinion to adjust the fair value to reflect the current circumstances. The amount and collateral required depend on the assessment of credit risk of the counterpart.

In determining the collateral value, the Bank has considered potential impact of the current economic volatility as a result of Covid-19 variations.

The Directors believe that the underlying assumptions are appropriate and that the Bank's financial statements therefore present the financial position and results fairly. The areas involving a higher degree of judgement or complexity, or areas where assumptions and estimates are significant to the financial statements, are disclosed in the notes..

Fair value measurement of financial instruments

When the fair values of financial assets and financial liabilities recorded in the statement of financial position cannot be measured based on guoted prices in active markets, their fair values are measured using valuation techniques including the discounted cash flow (DCF) model. The inputs to these models are taken from observable markets where possible, but where this is not feasible, a degree of judgement is required in establishing fair values. Judgements include consideration of inputs such as liquidity risk, credit risk, and volatility. Changes in assumptions about these factors could affect the reported fair value of financial instruments. See Note 3.5 for further disclosures.

The Bank has considered potential impact of the current economic volatility in determination of the reported fair value of the financial instruments and these are considered to represent management's best assessment based on observable information. Markets however remain volatile and the recorded amounts remain sensitive to market fluctuations.

Deferred tax

Deferred tax assets are recognised only to the extent that it is probable that future taxable profits will be available against which the asset can be utilised. Deferred tax assets are reviewed at each reporting date and are reduced to the extent that it is no longer probable that the related tax benefit will be realised. the Bank has applied caution by not recognising additional deferred tax assets which is not considered capable of recovery.

Establishing the number and relative weightings of forward-looking scenarios for

Accounting Policies

2.2 Standards Issued But Not Yet Effective

The new and amended standards and interpretations that are issued, but not yet effective, up to the date of issuance of the Bank's financial statements are disclosed below. The Bank intends to adopt these new and amended standards and interpretations, if applicable, when they become effective.

IFRS 17 Insurance Contracts

In May 2017, the IASB issued IFRS 17 Insurance Contracts, a comprehensive new accounting standard for insurance contracts covering recognition and measurement, presentation and disclosure. Once effective, IFRS 17 will replace IFRS 4 Insurance Contracts that was issued in 2005. IFRS 17 applies to all types of insurance contracts (i.e., life, non-life, direct insurance and re-insurance), regardless of the type of entities that issue them, as well as to certain guarantees and financial instruments with discretionary participation features.

A few scope exceptions will apply. The overall objective of IFRS 17 is to provide an accounting model for insurance contracts that is more useful and consistent for insurers. In contrast to the requirements in IFRS 4, which are largely based on grandfathering previous local accounting policies, IFRS 17 provides a comprehensive model for insurance contracts, covering all relevant accounting aspects. The core of IFRS 17 is the general model, supplemented by:

- A specific adaptation for contracts with direct participation features (the variable fee approach)
- A simplified approach (the premium allocation approach) mainly for shortduration contracts

The main features of the new accounting model for insurance contracts are as follows:

- The effect of changes in discount rates will be reported in either profit or loss or other comprehensive income, determined by an accounting policy choice.
- The presentation of insurance revenue and insurance service expenses in the statement of comprehensive income based on the concept of services provided during the period.
- Amounts that are paid to a policyholder in all circumstances, regardless of whether an insured event happens (non-distinct investment components) are not presented in the income statement, but are recognised directly on the balance sheet.
- Insurance services results (earned revenue less incurred claims) are presented separately from the insurance finance income or expense.
- Extensive disclosures to provide information on the recognised amounts from insurance contracts and the nature and extent of risks arising from these contracts

IFRS 17 is effective for reporting periods beginning on or after 1 January 2023, with comparative figures required. Early application is permitted, provided the entity also applies IFRS 9 and IFRS 15 on or before the date it first applies IFRS 17.

IFRS 17 will have no impact on the Bank, as it does not issue insurance contract.

2.2.1 IBOR Transition

InterbankOfferedRates(IBORs)areaverageratesatwhichcertainbanks(ContributorPanel bank) could borrow in the interbank market. The rate range in tenors from overnight to 12 months and includes a spread reflecting the credit risk involved in lending money to banks. These rates have been a major benchmark for financial transactions since the 1980s. As at 2018, USD LIBOR and EURIBOR (types of IBOR) together represent 80% of IBOR referenced transactions (Bloomberg, 2018) worth approximately \$400 trillion (The World Bank, 2021). Examples of such transactions using LIBOR as reference rates are Loans, Deposits, Bonds, Adjustable-rate Mortgages, Over-the-counter Derivatives, Securitised products, Credit Cards, and more.

There are three major administrators of these interest reference rates- Euro Interbank Offered Rate (EURIBOR), London Interbank Offered Rate (LIBOR), and Tokyo Interbank Offered Rate (TIBOR). IBORs are published in different currencies/pairs namely, GBP LIBOR, USD LIBOR, EURIBOR/EURO LIBOR, CHF LIBOR, JPY LIBOR, JPY TIBOR, EUROYENTIBOR, and for overnight (O/N), 1week, 1month, 2months, 3months, 6months, and 12months tenors. Globally, Transactions referencing IBOR are now being transitioned to alternative reference rates (ARR), likewise, new contracts and the alternative reference rates per currency are as follows:

IBORs	GPB LIBOR	USD LIBOR	EURIBOR, Euro LIBOR	CHF LIBOR	JPY LIBOR, JPY TIBOR, EUROYEN TIBOR
ARRs	Reformed Sterling Overnight Index Average (SONIA)	Secured Overnight Financing Rate (SOFR)	Euro Short- term Rate (ESTER)	Swiss Average Rate Overnight (SARON)	Tokyo Overnight Average Rate (TONIA)

Key Timelines

In March 2021, the ICE Benchmark Administration (IBA), the administrator of LIBOR, announced the following cessation dates for USD, GBP, JPY, CHF, and EUR LIBOR.

- All tenors across CHF, and EUR LIBOR, as well as 1week and 2months USD LIBOR ceased from December 31, 2021.
- Overnight, 1week, 2months, 12months GBP, and JPY LIBOR have ceased to be published from December 31, 2021.
- Overnight, 1M, 3M, 6M & 12M tenors for USD LIBOR will cease June 30, 2023. (The Intercontinental Exchange, 2021)

The Effect

Example is a floating rate contract based on LIBOR + 2%, with rates adjustments every 60 days and maturity of June 2022. The norm will be that as the LIBOR rate changes, the interest due on that contract changes in the same direction.

However, in the current event of LIBOR cessation and since the contract exceeds December 2021 cease date for LIBOR 2 months tenor, an alternative rate must be determined and agreed between the parties (Fidelity and Customer).

Similarly, new contracts entered will either utilize a reference rate other than LIBOR or have robust fallback language that includes a clearly defined ARR (Alternative Reference Rates) after LIBOR's discontinuation by June 2023 (for USD LIBOR Tenors other than I week and 2 months).

fidelitybank



Amendments to IFRS 9, IAS 39, IFRS 7, IFRS 4 and IFRS 16 - Interest Rate Benchmark **Reform – Phase 2**

On 27 August 2020, the IASB published Interest Rate Benchmark Reform - Phase 2, Amendments to IFRS 9, IAS 39, IFRS 7, IFRS 4 and IFRS 16. With publication of the phase two amendments, the IASB has completed its work in response to IBOR reform.

Practical expedient for changes in the basis for determining the contractual cash flows as a result of IBOR reform

The amendments include a practical expedient to require contractual changes, or changes to cash flows that are directly required by the reform, to be treated as changes to a floating interest rate, equivalent to a movement in a market rate of interest. Inherent in allowing the use of this practical expedient is the requirement that the transition from an IBOR benchmark rate to a RFR takes place on an economically equivalent basis with no value transfer having occurred.

Any other changes made at the same time, such as a change in the credit spread or maturity date, are assessed. If they are substantial, the instrument is derecognised. If they are not substantial, the updated effective interest rate (EIR) is used to recalculate the carrying amount of the financial instrument, with any modification gain or loss recognised in profit or loss. The practical expedient is required for entities applying IFRS 4 that are using the exemption from IFRS 9 (and, therefore, apply IAS 39) and for IFRS 16 Leases, to lease modifications required by IBOR reform.

Relief from discontinuing hedging relationships

The amendments permit changes required by IBOR reform to be made to hedge designations and hedge documentation without the hedging relationship being discontinued. Permitted changes include redefining the hedged risk to reference an RFR and redefining the description of the hedging instruments and/or the hedged items to reflect the RFR. Entities are allowed until the end of the reporting period, during which a modification required by IBOR reform is made, to complete the changes.

Any gains or losses that could arise on transition are dealt with through the normal requirements of IFRS 9 and IAS 39 to measure and recognise hedge ineffectiveness.

Amounts accumulated in the cash flow hedge reserve are deemed to be based on the RFR. The cash flow hedge reserve is released to profit or loss in the same period or periods in which the hedged cash flows based on the RFR affect profit or loss.

For the IAS 39 assessment of retrospective hedge effectiveness, on transition to an RFR, entities may elect on a hedge-by-hedge basis, to reset the cumulative fair value changes to zero. This relief applies when the exception to the retrospective assessment ends.

The amendments provide relief for items within a designated group of items (such as those forming part of a macro cash flow hedging strategy) that are amended for modifications directly required by IBOR reform. The reliefs allow the hedging strategy to remain and not be discontinued. As items within the hedged group transition at different times from IBORs to RFRs, they will be transferred to sub-groups of instruments that reference RFRs as the hedged risk.

As instruments transition to RFRs, a hedging relationship may need to be modified more than once. The phase two reliefs apply each time a hedging relationship is modified as a direct result of IBOR reform. The phase two reliefs cease to apply once all changes have been made to financial instruments and hedging relationships, as required by IBOR reform.

Separately identifiable risk components

The amendments provide temporary relief to entities from having to meet the separately identifiable requirement when an RFR instrument is designated as a hedge of a risk component. The relief allows entities upon designation of the hedge, to assume that the separately identifiable requirement is met, provided the entity reasonably expects the RFR risk component to become separately identifiable.

Additional Disclosures - Fidelity Bank approach:

The Bank is working with leading experts to assess the impact of IBOR transition on products and financial instruments based on exposure, maturity profile, and product features, as well as the impact on legal contracts to determine the potential need for base rate and fallback language amendment, re-pricing, repapering, and client outreach.

The team has developed a robust communication plan to engage with customers and ensure they understand this transition and its significance to them. Client relationship managers are also prepared to further support our customers on inquiries regarding the LIBOR transition.

Amendments to IFRS 10 and IAS 28: Sale or Contribution of Assets between an Investor and its Associate or Joint Venture

The amendments address the conflict between IFRS 10 and IAS 28 in dealing with the loss of control of a subsidiary that is sold or contributed to an associate or joint venture. The amendments clarify that the gain or loss resulting from the sale or contribution of assets that constitute a business, as defined in IFRS 3, between an investor and its associate or joint venture, is recognised in full. Any gain or loss resulting from the sale or contribution of assets that do not constitute a business, however, is recognised only to the extent of unrelated investors' interests in the associate or joint venture. The IASB has deferred the effective date of these amendments indefinitely, but an entity that early adopts the amendments must apply them prospectively.

These amendments will currently have no impact on the financial statements of the Bank.

Amendments to IAS 1 - Classification of Liabilities as Current or Non-current

In January 2020, the Board issued amendments to paragraphs 69 to 76 of IAS1 to specify the requirements for classifying liabilities as current or non-current. The amendments clarify:

- What is meant by a right to defer settlement
- That a right to defer must exist at the end of the reporting period
- That classification is unaffected by the likelihood that an entity will exercise its deferral right
- That only if an embedded derivative in a convertible liability is itself an equity instrument would the terms of a liability not impact its classification

Right to defer settlement

The Board decided that if an entity's right to defer settlement of a liability is subject to the entity complying with specified conditions, the entity has a right to defer settlement of the liability at the end of the reporting period if it complies with those conditions at that date.



Existence at the end of the reporting period

The amendments also clarify that the requirement for the right to exist at the end of the reporting period applies regardless of whether the lender tests for compliance at that date or at a later date.

Management expectations

IAS 1.75A has been added to clarify that the 'classification of a liability is unaffected by the likelihood that the entity will exercise its right to defer settlement of the liability for at least twelve months after the reporting period'. That is, management's intention to settle in the short run does not impact the classification. This applies even if settlement has occurred when the financial statements are authorised for issuance.

Meaning of the term 'settlement'

The Board added two new paragraphs (paragraphs 76A and 76B) to IAS 1 to clarify what is meant by 'settlement' of a liability. The Board concluded that it was important to link the settlement of the liability with the outflow of resources of the entity.

Settlement by way of an entity's own equity instruments is considered settlement for the purpose of classification of liabilities as current or non-current, with one exception.

In cases where a conversion option is classified as a liability or part of a liability, the transfer of equity instruments would constitute settlement of the liability for the purpose of classifying it as current or non-current. Only if the conversion option itself is classified as an equity instrument would settlement by way of own equity instruments be disregarded when determining whether the liability is current or non-current.

Unchanged from the current standard, a rollover of a borrowing is considered the extension of an existing liability and is therefore not considered to represent 'settlement'.

The impact of this amendment is not known, as it is still being assessed. The effective date of this amendement is 1 January 2023.

Amendments to IFRS 3 - Reference to the Conceptual Framework

In May 2020, the IASB issued Amendments to IFRS 3 Business Combinations - Reference to the Conceptual Framework. The amendments are intended to replace a reference to a previous version of the IASB's Conceptual Framework (the 1989 Framework) with a reference to the current version issued in March 2018 (the Conceptual Framework) without significantly changing its requirements.

The amendments add an exception to the recognition principle of IFRS 3 to avoid the issue of potential 'day 2' gains or losses arising for liabilities and contingent liabilities that would be within the scope of IAS 37 Provisions, Contingent Liabilities and Contingent Assets or IFRIC 21 Levies, if incurred separately. The exception requires entities to apply the criteria in IAS 37 or IFRIC 21, respectively, instead of the Conceptual Framework, to determine whether a present obligation exists at the acquisition date.

At the same time, the amendments add a new paragraph to IFRS 3 to clarify that contingent assets do not qualify for recognition at the acquisition date.

These amendments did not have any impact on the financial statements of the Bank in the period.

Amendments to IAS 16 - Property, Plant and Equipment: Proceeds before Intended Use

The amendment prohibits entities from deducting from the cost of an item of property, plant and equipment (PP&E), any proceeds of the sale of items produced while bringing that asset to the location and condition necessary for it to be capable of operating in the manner intended by management. Instead, an entity recognises the proceeds from selling such items, and the costs of producing those items, in profit or loss.

These amendments did not have any impact on the financial statements of the Bank in the period.

Amendments to IAS 37 - Onerous Contracts - Costs of Fulfilling a Contract

In May 2020, the IASB issued amendments to IAS 37 Provisions, Contingent Liabilities and Contingent Assets to specify which costs an entity needs to include when assessing whether a contract is onerous or loss-making.

The amendments apply a 'directly related cost approach'. The costs that relate directly to a contract to provide goods or services include both incremental costs (e.g., the costs of direct labour and materials) and an allocation of costs directly related to contract activities (e.g., depreciation of equipment used to fulfil the contract as well as costs of contract management and supervision). General and administrative costs do not relate directly to a contract and are excluded unless they are explicitly chargeable to the counterparty under the contract.

These amendments will currently have no impact on the financial statements of the Bank. and its effective annual reporting periods beginning on or after 1 January 2022.

Annual Improvements 2018-2020 cycle (issued in May 2020)

IFRS 1 First-time Adoption of International Financial Reporting Standards - Subsidiary as a first-time adopter

These amendments will currently have no impact on the financial statements of the Bank.

IFRS 9 Financial Instruments - Fees in the '10 per cent' test for derecognition of financial liabilities

- proposed for IAS 39.
- entity first applied the amendment.
- 1 January 2022. Earlier application is permitted.

These amendments will currently have no impact on the financial statements of the Bank.

• The amendment permits a subsidiary that elects to apply paragraph D16(a) of IFRS 1 to measure cumulative translation differences using the amounts reported by the parent, based on the parent's date of transition to IFRS. This amendment is also applied to an associate or joint venture that elects to apply paragraph D16(a) of IFRS 1.

• The amendment clarifies the fees that an entity includes when assessing whether the terms of a new or modified financial liability are substantially different from the terms of the original financial liability. These fees include only those paid or received between the borrower and the lender, including fees paid or received by either the borrower or lender on the other's behalf. There is no similar amendment

 An entity applies the amendment to financial liabilities that are modified or exchanged on or after the beginning of the annual reporting period in which the

An entity applies the amendment for annual reporting periods beginning on or after



IFRS 16 Leases Illustrative Example accompanying - Lease incentives

The amendment removes the illustration of payments from the lessor relating to leasehold improvements in Illustrative Example 13 accompanying IFRS 16. This removes potential confusion regarding the treatment of lease incentives when applying IFRS 16.

IAS 41 Agriculture - Taxation in fair value measurements

- The amendment removes the requirement in paragraph 22 of IAS 41 that entities exclude cash flows for taxation when measuring the fair value of assets within the scope of IAS 41.
- An entity applies the amendment to fair value measurements on or after the beginning of the first annual reporting period beginning on or after 1 January 2022. Earlier application is permitted.

These amendments will currently have no impact on the financial statements of the Bank.

IAS 23 Borrowing Costs

The amendments clarify that an entity treats as part of general borrowings any borrowing originally made to develop a qualifying asset when substantially all of the activities necessary to prepare that asset for its intended use or sale are complete. An entity applies those amendments to borrowing costs incurred on or after the beginning of the annual reporting period in which the entity first applies those amendments. An entity applies those amendments for annual reporting periods beginning on or after 1 January 2019, with early application permitted. Since the Bank's current practice is in line with these amendments, the Bank does not expect any effect on its financial statements.

2.3 Foreign Currency Translation and Transaction

(a) Functional and Presentation Currency

Items included in the financial statements of the Bank are measured using the currency of the primary economic environment in which the entity operates ("the functional currency").

The financial statements are presented in Naira, which is the Bank's presentation currency.

(b) Transactions and Balances

Foreign currency transactions (i.e. transactions denominated, or that require settlement, in a currency other than the functional currency) are translated into the functional currency using the exchange rates prevailing at the dates of the transactions or valuation where items are re-measured.

Monetary items denominated in foreign currency are translated with the closing rate as at the reporting date. Non-monetary items measured at historical cost denominated in a foreign currency are translated with the exchange rate as at the date of initial recognition; non-monetary items in a foreign currency that are measured at fair value are translated using the exchange rates at the date when the fair value was determined. Foreign exchange gains and losses resulting from the settlement of foreign currency transactions and from the translation at period-end exchange rates of monetary assets and liabilities denominated in foreign currencies are recognised in the profit or loss.

In the case of changes in the fair value of monetary assets denominated in foreign currency classified as fair value through other comprehensive income (FVOCI), a distinction is made between translation differences resulting from changes in amortised cost of the security and other changes in the carrying amount of the security. Translation differences related to changes in the amortised cost are recognised in profit or loss, and other changes in the carrying amount, except impairment, are recognised in other comprehensive income.

Translation differences on non-monetary financial instruments, such as equities held at fair value through profit or loss, are reported as part of the fair value gain or loss. Translation differences on non-monetary financial instruments, such as equities classified as FVOCI financial assets, are included in other comprehensive income.

2.4 Financial assets and liabilities (Policy applicable for financial instruments)

2.4.1 Initial Recognition

The Bank initially recognises loans and advances, deposits and debt securities issued on the date on which they are originated. All other financial instruments (including regularway purchases and sales of financial assets) are recognised on the trade date, which is the date on which the Bank becomes a party to the contractual provisions of the instrument.

A financial asset or financial liability is measured initially at fair value plus, (for an item not at fair value through profit or loss), transaction costs that are directly attributable to its acquisition or issue. Transaction costs of financial assets carried at fair value through profit or loss are expensed in profit or loss.

Day 1 Profit or Loss

When the transaction price of the instrument differs from the fair value at origination and the fair value is based on a valuation technique using only inputs observable in market transactions, the Bank recognises the difference between the transaction price and fair value in Net gains/(losses) from financial instruments. In those cases where fair value is based on models for which some of the inputs are not observable, the difference between the transaction price and the fair value is deferred and is only recognised in profit or loss when the inputs become observable, or when the instrument is derecognised.

Amortised Cost and Gross Carrying Amount

The amortised cost of a financial asset or financial liability is the amount at which the financial asset or financial liability is measured on initial recognition minus the principal repayments, plus or minus the cumulative amortisation using the effective interest method of any difference between the initial amount and the maturity amount and, for financial assets, adjusted for any expected credit loss allowance.

The gross carrying amount of a financial asset is the amortised cost of a financial asset before adjusting for any expected credit loss allowance.

Effective Interest Method

The effective interest rate is the rate that exactly discounts estimated future cash payments or receipts through the expected life of the financial asset or financial liability to the gross carrying amount of a financial asset (i.e. its amortised cost before any impairment allowance) or to the amortised cost of a financial liability. The calculation does not consider expected credit losses and includes transaction costs, premiums or discounts and fees and points paid or received that are integral to the effective interest rate, such as origination fees.



For purchased or originated credit-impaired (`POCI') financial assets – assets that are credit-impaired at initial recognition - the Bank calculates the credit-adjusted effective interest rate, which is calculated based on the amortised cost of the financial asset instead of its gross carrying amount and incorporates the impact of expected credit losses in estimated future cash flows.

When the Bank revises the estimates of future cash flows, the carrying amount of the respective financial assets or financial liability is adjusted to reflect the new estimate discounted using the original effective interest rate. Any changes are recognised in profit or loss.

Interest Income

Interest income and expenses are recognised in profit or loss using the effective interest method. The effective interest rate is the rate that exactly discounts estimated future cash payments or receipts through the expected life of the financial instrument to:

- The gross carrying amount of the financial asset; or
- The amortised cost of the financial liability.

When calculating the effective interest rate for financial instruments other than creditimpaired financial assets, the Bank estimates future cash flows considering all contractual terms of the financial instrument, but not expected credit losses. For credit-impaired financial assets, a credit-adjusted effective interest rate is calculated using estimated future cash flows including expected credit losses.

The calculation of the effective interest rate includes transaction costs and fees and points paid or received that are an integral part of the effective interest rate. Transaction costs include incremental costs that are directly attributable to the acquisition or issue of a financial asset or financial liability.

2.4.2 Financial Assets - Subsequent Measurement

(a) Debt Instruments

The classification and subsequent measurement of debt instruments depend on the Bank's business model for managing the financial assets and the contractual terms of the cash flows. Based on these factors, the Bank classifies its debt instruments into one of the following measurement categories:

Amortised Cost: Financial assets that are held within a business model whose objective is collection of contractual cash flows and where such cash flows represent solely payments of principal and interest are measured at amortised cost. A gain or loss due to impairment or upon derecognition of a debt investment that is subsequently measured at amortised cost is recognised in profit or loss. Interest income from these financial assets is included in "Interest and similar income" using the effective interest rate method.

Fair Value Through Other Comprehensive income (FVOCI): Financial assets that are held within a business model whose objective is achieved both by collection of contractual cash flows and by selling the assets, where those cash flows represent solely payments of principal and interest, and are not designated at fair value through profit or loss, are measured at fair value through other comprehensive income. Movements in the carrying amount are taken through OCI, except for recognition of impairment gains and losses, interest revenue and foreign exchange gains and losses on the instrument's amortised cost which are recognised in profit or loss.

When the financial asset is derecognised, the cumulative gain or loss previously recognised in OCI is reclassified from equity to profit or loss and recognised in "Other operating income". Interest income from these financial assets is included in "Interest and similar income" using the effective interest rate method.

Fair Value Through Profit or Loss (FVTPL): Assets that do not meet the criteria for amortised cost or FVOCI are measured at fair value through profit or loss. A gain or loss on a debt investment that is subsequently measured at fair value through profit or loss is recognised in profit or loss and presented in the profit or loss statement within "Net gains/(losses) from financial instruments classified as held for trading" in the period in which it arises. Interest income from these financial assets is included in "Interest and similar income".

Business Model Assessment

The Bank makes an assessment of the objective of a business model in which an asset is held at a portfolio level because this best reflects the way the business is managed and information is provided to management. The information considered includes:

- The stated policies and objectives for the portfolio and the operation of those those assets or realising cash flows through the sale of the assets;
- management:
- held within that business model) and how those risks are managed;
- are realized.

Solely Payments of Principal and interest (SPPI) Assessment

Principal is defined as the fair value of the financial asset on initial recognition. Interest is defined as consideration for the time value of money and for the credit risk associated with the principal amount outstanding during a particular period of time and for other basic lending risks and costs (e.g. liquidity risk and administrative costs), as well as profit margin.

In assessing whether the contractual cash flows are solely payments of principal and interest, the Bank considers the contractual terms of the instrument. This includes assessing whether the financial asset contains a contractual term that could change the timing or amount of contractual cash flows such that it would not meet this condition. In making the assessment, the Bank considers:

- Contingent events that would change the amount and timing of cash flows;
- Leverage features;
- Prepayment and extension terms;

policies in practice. In particular, whether management's strategy focuses on earning contractual interest revenue, maintaining a particular interest rate profile, matching the duration of the financial assets to the duration of the liabilities that are funding

• How the performance of the portfolio is evaluated and reported to the Bank's

• The risks that affect the performance of the business model (and the financial assets

• How managers of the business are compensated - e.g. whether compensation is based on the fair value of the assets managed or the contractual cash flows collected.

• The frequency, volume and timing of sales in prior periods, the reasons for such sales and its expectations about future sales activity. However, information about sales activity is not considered in isolation, but as part of an overall assessment of how the Bank's stated objective for managing financial assets is achieved and how cash flows



- Terms that limit the Bank's claim to cash flows from specified assets (e.g. nonrecourse asset arrangements); and
- Features that modify consideration of the time value of money e.g. periodical rate of interest

Financial assets with embedded derivatives are considered in their entirety when determining whether their cash flows are solely payments of principal and interest.

Reclassifications

The Bank reclassifies debt investments when and only when its business model for managing those assets changes.

Modifications

If the terms of a financial asset are modified, the Bank evaluates whether the cash flows of the modified asset are substantially different. If the cash flows are substantially different, then the contractual rights to cash flows from the original financial asset are deemed to have expired. In this case, the original financial asset is derecognised and a new financial asset is recognised at fair value.

If the cash flows of the modified asset carried at amortised cost are not substantially different, then the modification does not result in derecognition of the financial asset. In this case, the Bank recalculates the gross carrying amount of the financial asset and recognises the amount arising from adjusting the gross carrying amount as a modification gain or loss in profit or loss. If such a modification is carried out because of financial difficulties of the borrower, then the gain or loss is presented together with impairment losses.

The Bank suspended repayments of certain customers for the period of lockdown and the resulting modification loss on these exposures is not considered material for the Bank. In accordance with IASB guidance, the extension of payment relief does not automatically trigger a significant increase in credit risk and a stage migration for the purpose of calculating expected credit losses, as these are measures being made available to assist borrowers affected by Covid-19 outbreak to resume regular payments.

(b) Equity instruments

The Bank subsequently measures all Unquoted and Quoted equity investments at fair value through other comprehensive income. Where the Bank has elected to present fair value gains and losses on equity investments in other comprehensive income, there is no subsequent reclassification of fair value gains and losses to profit or loss. Dividends from such investments continue to be recognised in profit or loss as other income when the right to receive payments is established. These investments are held for strategic purposes rather than for trading purposes.

(c) Derivative financial instruments

Derivatives are initially recognised at fair value on the date on which a derivative contract is entered into and are subsequently remeasured at their fair value.

The Bank uses widely recognised valuation models for determining the fair value of common and simple financial instruments, such as interest rate and currency swaps that use only observable market data and require little management judgement and estimation. Observable prices or model inputs are usually available in the market for listed debt and equity securities, exchange-traded derivatives and simple OTC

derivatives such as interest rate swaps. Availability of observable market prices and model inputs reduces the need for management judgement and estimation and also reduces the uncertainty associated with determining fair values. Availability of observable markets prices and inputs varies depending on the products and markets and is prone to changes based on specific events and general conditions in the financial markets.

2.4.3 Impairment of Financial Assets

Overview of the ECL Principles

The Bank assesses on a forward looking basis the Expected Credit Losses (ECL) associated with its loans and other debt financial assets not held at FVPL, together with loan commitments and financial guarantee contracts, in this section all referred to as 'financial instruments'. The impairment methodology applied depends on whether there has been a significant increase in credit risk since initial recognition.

The measurement of ECL reflects an unbiased and probability-weighted amount that is determined by evaluating a range of possible outcomes, time value of money and reasonable and supportable information that is available without undue cost or effort at the reporting date about past events, current conditions and forecasts of future economic conditions. Equity instruments are not subject to impairment under IFRS 9.

The ECL allowance is based on the credit losses expected to arise over the life of the asset (the lifetime expected credit loss or LTECL), unless there has been no significant increase in credit risk since origination, in which case, the allowance is based on the 12 months' expected credit loss (12mECL). The 12mECL is the portion of LTECLs that represent the ECLs that result from default events on a financial instrument that are possible within the 12 months after the reporting date.

Both LTECLs and 12mECLs are calculated on either an individual basis or a collective basis, depending on the nature of the underlying portfolio of financial instruments.

The Bank has established a policy to perform an assessment, at the end of each reporting year, of whether a financial instrument's credit risk has increased significantly since initial recognition, by considering if it is 30 days past due. Based on the above process, the Bank groups its loans into Stage 1, Stage 2 and Stage 3, as described below:

- has been reclassified from Stage 3.
- allowance for the LTECLs.

POCI: Purchased or Originated Credit Impaired (POCI) assets are financial assets that are credit impaired on initial recognition. POCI assets are recorded at fair value at original recognition and interest income is subsequently recognised based on a credit-adjusted EIR. ECLs are only recognised or released to the extent that there is a subsequent change in the expected credit losses.

• Stage 1: When loans are first recognised, the Bank recognises an allowance based on 12 months expected credit losses (12mECLs). Stage 1 loans also include facilities where the credit risk has improved and the loan has been reclassified from Stage 2.

• Stage 2: When a loan has shown a significant increase in credit risk since origination, the Bank records an allowance for the lifetime expected credit losses (LTECLs). Stage 2 loans also include facilities, where the credit risk has improved and the loan

Stage 3: These are loans considered as credit-impaired. The Bank records an



The Calculation of ECLs

The Bank calculates ECLs based on a multiple scenario to measure the expected cash shortfalls, discounted at an approximation to the EIR. A cash shortfall is the difference between the cash flows that are due to an entity in accordance with the contract and the cash flows that the entity expects to receive.

The mechanics of the ECL calculations are outlined below and the key elements are, as follows:

PD: The Probability of Default is an estimate of the likelihood of default over a given time horizon. A default may only happen at a certain time over the assessed period, if the facility has not been previously derecognised and is still in the portfolio. The concept of PDs is further explained in Note 3.2.4.

EAD: The Exposure at Default is an estimate of the exposure at a future default date, taking into account expected changes in the exposure after the reporting date, including repayments of principal and interest, whether scheduled by contract or otherwise, expected drawdowns on committed facilities, and accrued interest from missed payments. The EAD is further explained in Note 3.2.4(c).

LGD: The Loss Given Default is an estimate of the loss arising in the case where a default occurs at a given time. It is based on the difference between the contractual cash flows due and those that the lender would expect to receive, including from the realisation of any collateral. It is usually expressed as a percentage of the EAD. The LGD is further explained in Note 3.2.4 (c).

The maximum period for which the credit losses are determined is the contractual life of a financial instrument unless the Bank has the legal right to call it earlier, with the exception of revolving facilities which could extend beyond the contractual life.

Provisions for ECLs for undrawn loan commitments are assessed as set out in Note 2.20. The calculation of ECLs (including the ECLs related to the undrawn element) for revolving facilities is explained in Note 3.2.4 (c).

The mechanics of the ECL method are summarised below:

Stage 1

- The 12mECL is calculated as the portion of LTECLs that represent the ECLs that result from default events on a financial instrument that are possible within the 12 months after the reporting date. The Bank calculates the 12mECL allowance based on the expectation of a default occurring in the 12 months following the reporting date.
- These expected 12-month default probabilities are applied to a forecast EAD and multiplied by the expected LGD and discounted by an approximation to the original EIR.

Stage 2

When a financial instruments has shown a significant increase in credit risk since origination, the Bank records an allowance for the LTECLs. The mechanics are similar to those explained above but PDs and LGDs are estimated over the lifetime of the instrument. The expected cash shortfalls are discounted by an approximation to the original EIR.

Stage 3

For financial instruments considered credit-impaired (as defined in Note 3), the Bank recognises the lifetime expected credit losses for these loans. The method is similar to that for Stage 2 assets, with the PD set at 100%.

POCI

POCI assets are financial assets that are credit impaired on initial recognition. The Bank only recognises the cumulative changes in lifetime ECLs since initial recognition, discounted by the credit-adjusted EIR.

Loan Commitments and Letters of Credit

- approximation to the expected EIR on the loan.
- letters of credit, the ECL is recognised within Provisions.

Financial Guarantee Contracts

Provisions.

Bank Overdraft and Other Revolving Facilities

The Bank's product offering includes a variety of corporate and retail overdraft and credit cards facilities, in which the Bank has the right to cancel and/or reduce the facilities with one day's notice. The Bank does not limit its exposure to credit losses to the contractual notice period, but, instead calculates ECL over a period that reflects the Bank's expectations of the customer behaviour, its likelihood of default and the Bank's future risk mitigation procedures, which could include reducing or cancelling the facilities.

Restructured Financial Assets

If the terms of a financial asset are renegotiated or modified or an existing financial asset is replaced with a new one due to financial difficulties of the borrower, then an assessment is made of whether the financial asset should be derecognised and ECL is measured as follows:

- in calculating cash shortfalls from the existing asset.
- effective interest rate of the existing financial asset.

Credit-Impaired Financial Assets

At each reporting date, the Bank assesses whether financial assets carried at amortised cost and debt instruments carried at FVOCI are credit-impaired. Financial assets are credit-impaired when one or more events that have a detrimental impact on the estimated future cash flows of the financial asset have occurred.

· When estimating LTECLs for undrawn loan commitments, the Bank estimates the expected portion of the loan commitment that will be drawn down over its expected life. The ECL is then based on the present value of the expected shortfalls in cash flows if the loan is drawn down. The expected cash shortfalls are discounted at an

 For revolving facilities that include both a loan and an undrawn commitment. ECLs are calculated and presented together with the loan. For loan commitments and

• The Bank's liability under each guarantee is measured at the higher of the amount initially recognised less cumulative amortisation recognised in the profit or loss, and the ECL provision. For this purpose, the Bank estimates ECLs based on the present value of the expected payments to reimburse the holder for a credit loss that it incurs. The shortfalls are discounted by the risk-adjusted interest rate relevant to the exposure. The ECLs related to financial guarantee contracts are recognised within

• If the expected restructuring will not result in derecognition of the existing asset, then the expected cash flows arising from the modified financial asset are included

• If the expected restructuring will result in derecognition of the existing asset, then the expected fair value of the new asset is treated as the final cash flow from the existing financial asset at the time of its derecognition. This amount is included in calculating the cash shortfalls from the existing financial asset that are discounted from the expected date of derecognition to the reporting date using the original

Evidence that a financial asset is credit-impaired includes the following:

- There is significant financial difficulty of a customer/issuer/obligor (potential bad debt indicator);
- There is a breach of contract, such as a default or delinguency in interest or principal payments;
- The Bank, for economic or legal reasons relating to the borrower's financial difficulty, granting to the borrower a concession that the Bank would not otherwise consider.
- It becomes probable that a counterparty/borrower may enter bankruptcy or other financial reorganisation;
- There is the disappearance of an active market for a financial asset because of financial difficulties; or
- Observable data indicates that there is a measurable decrease in the estimated future cash flows from a group of financial assets.
- The financial asset is 90 days past due.

A loan that has been renegotiated due to a deterioration in the borrower's financial condition is usually considered to be credit-impaired unless there is evidence that the risk of not receiving contractual cash flows has reduced significantly and there are no other indicators of impairment. In addition, a loan that is overdue for 90 days or more is considered impaired.

Collateral Valuation

To mitigate its credit risks on financial assets, the Bank seeks to use collateral, where possible. The collateral comes in various forms, such as cash, securities, letters of credit/ guarantees, real estate, receivables, inventories, other non-financial assets and credit enhancements such as netting agreements. The Bank's accounting policy for collateral assigned to it through its lending arrangements under IFRS 9 is the same is it was under IAS 39. Collateral, unless repossessed, is not recorded on the Bank's statement of financial position. However, the fair value of collateral affects the calculation of ECLs. It is generally assessed, at a minimum, at inception and re-assessed on a quarterly basis. However, some collateral, for example, cash or securities relating to margining requirements, is valued daily. Details of the impact of the Bank's various credit enhancements are disclosed in Note 3.

To the extent possible, the Bank uses active market data for valuing financial assets held as collateral. Other financial assets which do not have readily determinable market values are valued using models. Non-financial collateral, such as real estate, is valued based on data provided by third parties such as mortgage brokers, or based on housing price indices.

Collateral Repossessed

The Bank's accounting policy under IFRS 9 remains the same as it was under IAS 39. The Bank's policy is to determine whether a repossessed asset can be best used for its internal operations or should be sold. Assets determined to be useful for the internal operations are transferred to their relevant asset category at the lower of their repossessed value or the carrying value of the original secured asset. Assets for which selling is determined to be a better option are transferred to assets held for sale at their fair value (if financial assets) and fair value less cost to sell for non-financial assets at the repossession date in, line with the Bank's policy.

In its normal course of business, the Bank does not physically repossess properties or other assets in its retail portfolio, but engages external agents to recover funds, generally at auction, to settle outstanding debt. Any surplus funds are returned to the customers/ obligors. As a result of this practice, the residential properties under legal repossession processes are not recorded on the statement of financial position.

2.4.4 Presentation of Allowance for ECL

Loan allowances for ECL are presented in the statement of financial position as follows:

- amount of the assets:
- recognised as a provision;
- reserve.

Write-Off

The Bank writes off financial assets, in whole or part, when it has exhausted all practical recovery efforts and has concluded there is no reasonable expectation of recovery. Indicators that there is no reasonable expectation of recovery include ceasing enforcement activity and where the Bank's recovery method is foreclosing on collateral and the value of the collateral is such that there is no reasonable expectation of recovering in full.

The Bank may write-off financial assets that are still subject to enforcement activity.

2.4.5 Financial liabilities

Initial and Subsequent Measurement

Financial liabilities are initially measured at their fair value, except in the case of financial liabilities recorded at FVPL, transaction costs are added to, or subtracted from, this amount. Financial liabilities, other than loan commitments and financial guarantees, are measured at amortised cost or at FVPL when they are held for trading and derivative instruments or the fair value designation is applied.

After initial measurement, debt issued and other borrowed funds are subsequently measured at amortised cost. Amortised cost is calculated by taking into account any discount or premium on issue funds, and costs that are an integral part of the EIR. The Bank classifies financial liabilities as held for trading when they have been purchased or issued primarily for short-term profit making through trading activities or form part of a portfolio of financial instruments that are managed together, for which there is evidence of a recent pattern of short-term profit taking. Held-for-trading liabilities are recorded and measured in the statement of financial position at fair value.

In both the current and prior period, all financial liabilities are classified and subsequently measured at amortised cost.

Derecognition

Financial liabilities are derecognised when they are extinguished (i.e. when the obligation specified in the contract is discharged, cancelled or expires). The exchange between the Bank and its original lenders of debt instruments with substantially different terms, as

• Financial assets measured at amortised cost: as a deduction from the gross carrying

· Loan commitments and financial guarantee contracts: the loss allowance is

• Where a financial instrument includes both a drawn and an undrawn component, and the Bank cannot identify the ECL on the loan commitment component separately from those on the drawn component: the Bank presents a combined loss allowance for both components. The combined amount is presented as a deduction from the gross carrying amount of the drawn component. Any excess of the loss allowance over the gross amount of the drawn component is presented as a provision; and

• Debt instruments measured at FVOCI: no loss allowance is recognised in the statement of financial position because the carrying amount of these assets is their fair value. However, the loss allowance is disclosed and is recognised in the fair value



well as substantial modifications of the terms of existing financial liabilities, is accounted for as an extinguishment of the original financial liability and the recognition of a new financial liability. The terms are substantially different if the discounted present value of the cash flows under the new terms, including any fees paid net of any fees received and discounted using the original effective interest rate, is at least 10% different from the discounted present value of the remaining cash flows of the original financial liability. In addition, other qualitative factors, such as the currency that the instrument is denominated in, changes in the type of interest rate, new conversion features attached to the instrument and change in covenants are also taken into consideration.

If an exchange of debt instruments or modification of terms is accounted for as an extinguishment, any costs or fees incurred are recognised as part of the gain or loss on the extinguishment. If the exchange or modification is not accounted for as an extinguishment, any costs or fees incurred adjust the carrying amount of the liability and are amortised over the remaining term of the modified liability.

Financial Guarantee Contracts and Loan Commitments

Financial guarantees contracts are contracts that require the Bank to make specified payments to reimburse the holder for a loss that it incurs because a specified debtor fails to make payment when it is due in accordance with the terms of the debt instrument. Such financial guarantees are given to banks, financial institutions and others on behalf of customers to secure loans, overdrafts and other banking facilities. Loan commitments are firm commitments to provide credit under pre-specified terms and conditions.

Financial guarantees issued or commitments to provide a loan at below-market interest rate are initially measured at fair value and the initial fair value is amortised over the life of the guarantee or the commitment. Subsequently, they are measured at the higher of the amount of loss allowance and the premium received on initial recognition less income recognised in accordance with the principles of IFRS 15.

For loan commitments and financial guarantee contracts, the loss allowance is recognised as a provision. However, for contracts that include both a loan and an undrawn commitment and the Bank cannot separately identify the expected credit losses on the undrawn commitment component from those on the loan component, the expected credit losses on the undrawn commitment are recognised together with the loss allowance for the loan. To the extent that the combined expected credit losses exceed the gross carrying amount of the loan, the expected credit losses are recognised as a provision.

2.5 Revenue Recognition

Interest income and expense

Interest income and expense for all interest-bearing financial instruments are recognised within 'Interest income' and 'Interest expense' in the Statement of profit or loss and other comprehensive income using the effective interest method.

Fees and Commission Income

Fees and commissions are generally recognised on an accrual basis when the service has been provided in line with the requirement of IFRS 15 - Revenue from Contracts with Customers. Loan commitment fees for loans that are likely to be drawn down are deferred (together with related direct costs) and recognised as an adjustment to the effective interest rate on the loan. Loan syndication fees are recognised as revenue when the syndication has been completed and the Bank has retained no part of the loan package for itself or has retained a part at the same effective interest rate as the other participants. Commission and fees arising from negotiating, or participating in the negotiation of, a transaction for a third party, are recognised on completion of the underlying transaction.

Income From Bonds or Guarantees and Letters of Credit

Income from bonds or guarantees and letters of credit are recognised on a straight line basis over the life of the bond or guarantee in accordance with the requirement of IFRS 15.

Dividend Income

Dividends are recognised in profit or loss when the entity's right to receive payment is established.

2.6 Impairment of Non-Financial Assets

Assets are reviewed for impairment whenever events or changes in circumstances indicate that the carrying amount may not be recoverable. Additionally, intangible assets that have an indefinite useful life and are not subject to amortisation are tested annually for impairment. An impairment loss is recognised for the amount by which the asset's carrying amount exceeds its recoverable amount. The recoverable amount is the higher of an asset's fair value less costs to sell and value in use. For the purpose of assessing impairment, assets are grouped at the lowest levels for which there are separately identifiable cash inflows (cash-generating units). The impairment test may also be performed on a single asset when the fair value less cost to sell or the value in use can be determined reliably. Non-financial assets other than goodwill that suffered impairment are reviewed for possible reversal of the impairment at each reporting date.

Impairment losses recognised in prior periods are assessed at each reporting date for any indications that the loss has decreased or no longer exists. An impairment loss is reversed if there has been a change in the estimates used to determine the recoverable amount. An impairment loss is reversed only to the extent that the asset's carrying amount does not exceed the carrying amount that would have been determined, net of depreciation or amortisation, if no impairment loss had been recognised. An impairment loss in respect of goodwill is not reversed.

The Bank assessed the potential accounting implications of decreased economic activity as a result of Covid-19 pandemic. The uncertainty in the economic environment may decrease the reliability of long-term forecasts used in the impairment testing models. Based on the current estimates of expected performance, no impairment needs were identified at the end of the period.

2.7 Statement of Cash Flows

The Statement of cash flows shows the changes in cash and cash equivalents arising during the period from operating activities, investing activities and financing activities. Cash and cash equivalents include highly liquid investments.

The cash flows from operating activities are determined by using the indirect method. Net income is therefore adjusted by non-cash items, such as measurement gains or losses, changes in provisions, as well as changes from receivables and liabilities. In addition, all income and expenses from cash transactions that are attributable to investing or financing activities are eliminated.

The Bank's assignment of the cash flows to operating, investing and financing category depends on the Bank's business model (management approach). Interest received and interest paid are classified as operating cash flows, while dividends received and dividends paid are included in investing and financing activities respectively.

2.8 Cash and Cash Equivalents

Cash and cash equivalents comprise balances with less than three months' maturity from the date of acquisition, including cash in hand, deposits held at call with banks and other short-term highly liquid investments with original maturities of three months or less. For the purposes of the statement of cash flows, cash and cash equivalents include cash and non-restricted balances with central bank.

Accounting Policies

2.9 Leases

(a) The Bank is the lessee

Right-of-use assets

The Bank recognises right-of-use assets at the commencement date of the lease (i.e., the date the underlying asset is available for use). Right-of-use assets are measured at cost, less any accumulated depreciation and impairment losses, and adjusted for any remeasurement of lease liabilities (if any). The cost of right-of-use assets includes the amount of lease liabilities recognised, initial direct costs incurred, and lease payments made at or before the commencement date less any lease incentives received. Unless the Bank is reasonably certain to obtain ownership of the leased asset at the end of the lease term, the recognised right-of-use assets are depreciated on a straight-line basis over the shorter of its estimated useful life and the lease term. Right-of- use assets are subject to impairment.

Short-term leases and leases of low-value assets

The Bank applies the short-term lease recognition exemption to its short-term leases (i.e., those leases that have a lease term of 12 months or less from the commencement date and do not contain a purchase option). It also applies the lease of low-value assets recognition exemption to leases (i.e., below N1,532,500). Lease payments on short term leases and leases of low-value assets are recognised as expense on a straight-line basis over the lease term.

(b) The Bank is the lessor

(i) Operating Lease

When assets are subject to an operating lease, the assets continue to be recognised as property, plant and equipment based on the nature of the asset. Lease income is recognised on a straight line basis over the lease term. Lease incentives are recognised as a reduction of rental income on a straight[1]line basis over the lease term

(ii) Finance Lease

When assets are held subject to a finance lease, the related asset is derecognised and the present value of the lease payments (discounted at the interest rate implicit in the lease) is recognised as a receivable. The difference between the gross receivable and the present value of the receivable is treated as unearned finance income. Lease income is recognised over the term of the lease using the net investment method (before tax), which reflects a constant periodic rate of return.

2.10 Property, Plant and Equipment

Land and buildings comprise mainly branches and offices. All property and equipment used by the Bank is stated at historical cost less accumulated depreciation and accumulated impairment losses, if any Historical cost includes expenditure that is directly attributable to the acquisition of the items.

Subsequent expenditures are included in the asset's carrying amount or are recognised as a separate asset, as appropriate, only when it is probable that future economic benefits associated with the item will flow to the Bank and the cost of the item can be measured reliably. The carrying amount of the replaced part is derecognised. All other repair and maintenance costs are charged to 'Other operating expenses' during the financial period in which they are incurred.

Land included in leasehold land and buildings is not depreciated. Depreciation of other assets is calculated using the straight-line method to allocate their cost to their residual values over their estimated useful lives, as follows:

- Building: 50 years
- Leasehold improvements: The lower of useful life and lease period
- Motor vehicles: 4 years
- Furniture and fittings: 5 years
- Computer equipment: 5 years
- Office equipment: 5 years

The assets' residual values, depreciation method and useful lives are reviewed annually, and adjusted if appropriate. Gains and losses on disposals are determined by comparing the proceeds with the carrying amount. These are included in other income/operating expenses respectively in profit or loss.

Construction cost and improvements in respect of offices is carried at cost as capital work in progress. On completion of construction or improvements, the related amounts are transferred to the appropriate category of property and equipment. Payments in advance for items of property and equipment are included as Prepayments in "Other Assets" and upon delivery are reclassified as additions in the appropriate category of property and equipment.

Derecognition

An item of property, plant and equipment is derecognised upon disposal or when no future economic benefits are expected to arise from the continued use of the asset. The gain or loss arising on the disposal or retirement of an asset is determined as the difference between the sales proceeds and the carrying amount of the asset and is recognised in profit or loss.

2.11 Intangible Assets

Costs associated with maintaining computer software programmes are recognised as an expense as incurred. Development costs that are directly attributable to the design and testing of identifiable and unique software products controlled by the Bank, are recognised as intangible assets when the following criteria are met:

- for use;
- Management intends to complete the software product and use or sell it;
- There is an ability to use or sell the software product;
- economic benefits:
- use or sell the software products are available; and
- reliably measured.

Subsequent expenditure on computer software is capitalised only when it increases the future economic benefits embodied in the specific asset to which it relates.

Direct computer software costs recognised as intangible assets are amortised on the straight-line basis over 3 years and are carried at cost less any accumulated amortisation and any accumulated impairment losses.

Derecognition

An intangible asset is derecognised on disposal, or when no future economic benefits

• It is technically feasible to complete the software product so that it will be available

• It can be demonstrated how the software product will generate probable future

Adequate technical, financial and other resources to complete the development and

The expenditure attributable to the software product during its development can be



are expected from use or disposal. Gains or losses arising from derecognition of an intangible asset, measured as the difference between the net disposal proceeds and the carrying amount of the asset, are recognised in profit or loss when the asset is derecognised.

2.12 Income Taxation

The tax expense for the period comprises current and deferred tax. Tax is recognised in arriving at profit or loss, except to the extent that it relates to items recognised in other comprehensive income or directly in equity. In this case, the tax is also recognised in other comprehensive income or directly in equity, respectively.

(i) Current Income Tax

The current income tax charge is calculated on the basis of the applicable tax laws enacted or substantively enacted at the reporting date in the respective jurisdiction.

(ii) Deferred Income Tax

Deferred income tax is recognised, using the liability method, on temporary differences arising between the tax bases of assets and liabilities and their carrying amounts in the financial statements. Deferred income tax is determined using tax rates (and laws) that have been enacted or substantially enacted by the reporting date and are expected to apply when the related deferred income tax asset is realised or the deferred income tax liability is settled.

Deferred income tax assets are recognised only to the extent that it is probable that future taxable profit will be available against which the temporary differences can be utilised. Deferred income tax is provided on temporary differences arising from investments in subsidiaries and associates, except where the timing of the reversal of the temporary difference is controlled by the Bank and it is probable that the difference will not reverse in the foreseeable future.

Deferred income tax assets and liabilities are offset when there is a legally enforceable right to offset current tax assets against current tax liabilities and when the deferred income tax assets and liabilities relate to income taxes levied by the same taxation authority on either the same taxable entity or different taxable entities where there is an intention to settle the balance on a net basis.

2.13 Provisions

Provisions for restructuring costs and legal claims are recognised when: the Bank has a present legal or constructive obligation as a result of past events; it is more likely than not that an outflow of resources will be required to settle the obligation; and the amount has been reliably estimated. The Bank recognises no provisions for future operating losses.

If the effect of the time value of money is material, provisions are discounted using a current pre-tax rate that reflects, when appropriate, the risks specific to the liability. When discounting is used, the increase in the provision due to the passage of time is recognised as a finance cost.

2.14 Retirement Obligations and Employee Benefits

The Bank operates the following contribution and benefit schemes for its employees:

2.14.1 Defined Contribution Pension Scheme

The Bank operates a defined contributory pension scheme for eligible employees.

The Bank contributes 10% of the employees' Basic, Housing and Transport allowances in line with the provisions of the Pension Reform Act 2014 while employee contributes 8% summing to 18% annual contribution . The Bank pays the contributions to a pension fund administrator. The Bank has no further payment obligations once the contributions have been paid. The contributions are recognised as employee benefits expense when they are due. Prepaid contributions are recognised as an asset to the extent that a cash refund or a reduction in the future payments is available. The Bank has no further obligation beyond its 10% contribution at the terminal date or disengagement.

2.14.2 Short-Term Benefits

Wages, salaries, annual leave, bonuses and non-monetary benefits are recognised as employee benefit expenses in the statement of profit or loss and paid in arrears when the associated services are rendered by the employees of the Bank.

2.14.3 Termination Benefits

Termination benefits are recognised as an expense when the Company is demonstrably committed, without realistic possibility of withdrawal, to a formal detailed plan to either terminate employment before the normal retirement date, or to provide termination benefits as a result of an offer made to encourage voluntary redundancy. Termination benefits for voluntary redundancies are recognised in the statement of other comprehensive income if the Company has made an offer of voluntary redundancy, it is probable that the offer will be accepted, and the number of acceptances can be estimated reliably.

2.15 Share Capital

(a) Share Issue Costs

Incremental costs directly attributable to the issue of new shares or options or to the acquisition of a business are shown in equity as a deduction, net of tax, from the proceeds.

(b) Dividends on Ordinary Shares

Dividends on ordinary shares are recognised in equity in the period in which they are approved by the Bank's shareholders.

Dividends for the period that are declared after the reporting date are dealt with in the subsequent events note.

Dividends proposed by the Directors but not yet approved by members are disclosed in the financial statements in accordance with the requirements of the Company and Allied Matters Act.

2.16 Fair Value Measurement

The Bank measures some financial instruments at fair value at each reporting date. Fair value is the price that would be received to sell an asset or paid to transfer a liability in an orderly transaction between market participants at the measurement date. The fair value measurement is based on the presumption that the transaction to sell the asset or transfer the liability takes place either:

- * In the principal market for the asset or liability
- * In the absence of a principal market, in the most advantageous market for the asset or liability



The principal or the most advantageous market must be accessible by the Bank.

The fair value of an asset or a liability is measured using the assumptions that market participants would use when pricing the asset or liability, assuming that market participants act in their economic best interest.

A fair value measurement of a non-financial asset takes into account a market participant's ability to generate economic benefits by using the asset in its highest and best use or by selling it to another market participant that would use the asset in its highest and best use. The Bank uses valuation techniques that are appropriate in the circumstances and for which sufficient data are available to measure fair value, maximising the use of relevant observable inputs and minimising the use of unobservable inputs.

All assets and liabilities for which fair value is measured or disclosed in the financial statements are categorised within the fair value hierarchy, described as follows, based on the lowest level input that is significant to the fair value measurement as a whole:

Level 1 – Quoted (unadjusted) market prices in active markets for identical assets or liabilities

Level 2 - Valuation techniques for which the lowest level input that is significant to the fair value measurement is directly or indirectly observable

Level 3 - "Valuation techniques for which the lowest level input that is significant to the fair value measurement is unobservable "

For assets and liabilities that are recognised in the financial statements at fair value on a recurring basis, the Bank determines whether transfers have occurred between levels in the hierarchy by re-assessing categorisation (based on the lowest level input that is significant to the fair value measurement as a whole) at the end of each reporting period.

2.17 Comparatives

Except when a standard or an interpretation permits or requires otherwise, all amounts are reported or disclosed with comparative information. Where IAS 8 applies, comparative figures have been adjusted to conform with changes in presentation in the current year.

Segment Reporting

IFRS 8 requires an entity to report financial and descriptive information about its reportable segments, which are operating segments or aggregations of operating segments that meet specified criteria. Operating segments are components of an entity about which separate financial information is available that is evaluated regularly by the chief operating decision-maker in deciding how to allocate resources and in assessing performance. The bank has determined the (Executive Committee) as its chief operating decision maker.

IFRS 8.20 states that an entity shall disclose information to enable users of its financial statements to evaluate the nature and financial effects of the types of business activities in which it engages and the economic environments in which it operates. Following the management approach to IFRS 8, operating segments are reported in accordance with the internal reports provided to the chief operating decision maker. The following summary describes each of the bank's reportable segments.

Retail Banking

The retail banking segment offers a comprehensive range of retail, personal and commercial services to individuals, small and medium business customers including a variety of E-Business products to serve the retail banking segment.

Corporate Banking

The corporate banking segment offers a comprehensive range of commercial and corporate banking services to the corporate business customers including other medium and large business customers. The segment covers Power and infrastructure, Oil and Gas Upstream and Downstream, Real Estate, Agro-Allied and other industries.

Investment Banking

The bank's investment banking segment is involved in the funding and management of the bank's securities, trading and investment decisions on asset management with a view of maximising the bank's Shareholders returns.

3. Financial Risk Management And Fair Value Measurement And Disclosure

3.1 Introduction and Overview

IFRS 7 : An entity shall disclose information that enables users of its financial statements to evaluate the nature and extent of risks arising from financial instruments to which the entity is exposed at the end of the reporting period. Set out below is the information about the nature and extent of risks arising from the financial instruments to which the bank is exposed at the end of the reporting period.

Enterprise Risk Management

Fidelity Bank runs an Enterprise-wide Risk Management system which is governed by the following key principles:

- (ii) Clearly defined governance structure.
- them and the business groups.
- at all relevant levels within the Bank.
- ("ECLs").

Risk Management Governance Structure

Enterprise-wide risk management roles and responsibilities are assigned to stakeholders in the Bank at three levels as follows:

Level 1 - Board/Executive Management oversight is performed by the Board of Directors, Board Audit Committee, Board Risk Committee, Board Credit Committee (BCC), Board Finance & General Purpose Committee and Executive Management Committee (EXCO).

Level 2 - Senior Management function is performed by the Management Credit Committee (MCC), Criticised Assets Committee (CAC), Asset and Liability Management Committee (ALCO), Operational Risk & Service Measurements Committee (ORSMC), Management Performance Reporting Committee (MPR), The Chief Risk Officer (CRO) and Heads of Enterprise Risk Strategy, Loan Processing, Credit Administration, Remedial Assets Management, Market Risk Management & ALM and IT & Operational Risk Management.

(i) Comprehensive and well defined policies and procedures designed to identify, assess, measure, monitor and report significant risk exposures of the entity. These policies are clearly communicated throughout the Bank and are reviewed annually.

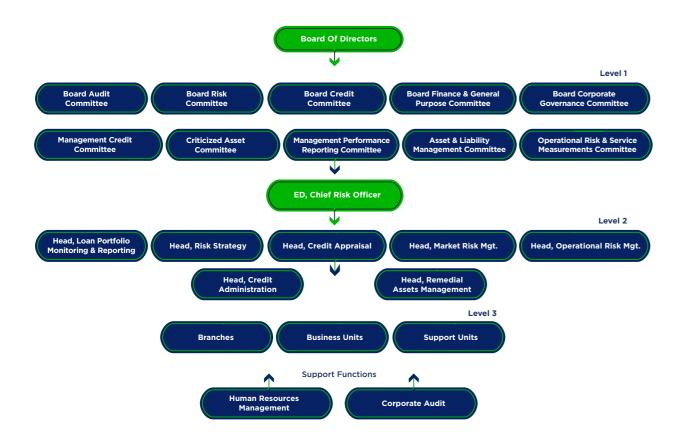
(iii) Clear segregation of duties within the Risk Management Division and also between

(iv) Management of all classes of banking risk broadly categorized into credit, market, liquidity and operational risk independently but in a co-coordinated manner

(v) Incorporate the volatility in macro economic variables caused by Covid-19 in the inputs and assumptions used for the determination of expected credit losses

Level 3 - This is performed by all enterprise-wide Business and Support Units. Business and Support Units are required to comply with all risk policies and procedures and to manage risk exposures that arise from daily operations.

The Bank's Corporate Audit Division assists the Board Risk Committee by providing independent appraisal of the Bank's risk framework for internal risk assurance. The Division assesses compliance with established controls and enterprise-wide risk management methodologies. Significant risk related infractions and recommendations for improvement in processes are escalated to relevant Management and Board committees.



Enterprise Risk Philosophy

Fidelity Enterprise Risk Mission

Risk Culture

The Bank's risk culture proactively anticipates and curtails losses that may arise from its banking risk underwriting. This culture evolved out of the understanding that the Bank is in a growth phase which requires strong risk management. By design therefore, the Bank operates a managed risk culture, which places emphasis on a mixture of growth and risk control to achieve corporate goals without compromising asset or service quality.

Risk Appetite

The risk appetite describes the quantum of risk that we would assume in pursuit of the

Bank's business objectives at any point in time. For the Bank, it is the core instrument used in aligning the Bank's overall corporate strategy, the Bank's capital allocation and risks.

The Bank defines the Bank's Risk Appetite quantitatively at two levels: Enterprise level and Business/Support Unit level.

To give effect to the above, the Board of Directors of the Bank sets target Key Performance Indicators (KPIs) at both enterprise and business/support unit levels based on recommendations from the Executive Management Committee (EXCO).

At the Business and Support unit level, the enterprise KPIs are cascaded to the extent that the contribution of each Business/Support Unit to risk losses serves as input for assessing the performance of the Business/Support Unit.

3.2 Credit Risk

3.2.1 Management of Credit Risk

Credit risk is the risk that the Bank will incur a loss because its customers or counterparties fail to discharge their contractual obligations. The Bank manages and controls credit risk by setting limits on the amount of risk it is willing to accept for individual counterparties and for geographical and industry concentrations, and by monitoring exposures in relation to such limits.

Credit risk is the single largest risk for the Bank's business; management therefore carefully manages its exposure to credit risk. The credit risk management and control are centralised in a credit risk management team which reports regularly to the Board of Directors and head of each business unit. The Bank measures and manages credit risk following the principles below:

- manual are applied to all credit applications and credit approval decisions.
- the Bank's standard risk acceptance criteria.
- the appropriate authority level. The approval limits are as follows:

Approval Authority

Executive Directors

Managing Director/CEO

Management Credit and Investment Committee

Board Credit Committee

Full Board

are also reviewed by the Bank periodically.

• Consistent standards as documented in the Bank's credit policies and procedures

Credit facilities are approved for counter-parties only if underlying requests meet

Every extension of credit or material change to a credit facility (such as its tenor, collateral structure or major covenants) to any counter-party requires approval at

Approval Limit

N50 million and below

Above N50 million but below N100 million

Above N100 million but below N500 million

Above N500 million but below N1 billion

N1 billion and above

· The Bank assigns credit approval authorities to individuals according to their gualifications, experience, training and guality of previous credit decisions. These



- The Bank measures and consolidates all the Bank's credit exposures to each obligor on a global basis. The Bank's definition of an "obligor" include a group of individual borrowers that are linked to one another by any of a number of criteria the Bank has established, including capital ownership, voting rights, demonstrable control, other indication of group affiliation; or are jointly and severally liable for all or significant portions of the credit the Bank has extended.
- The Bank's respective business units are required to implement credit policies and procedures while processing credit approvals including those granted by Management and Board Committees.
- Each business unit is responsible for the quality, performance and collection of its credit portfolio including those approved by the Management and Board Committees.
- The Bank's Credit Control and Loan Portfolio Monitoring & Reporting departments regularly undertake independent audit and credit quality reviews of credit portfolios held by business units.

3.2.2 Credit Risk Rating

A primary element of the Bank's credit approval process is a detailed risk assessment of every credit associated with a counter-party. The Bank's risk assessment procedures consider both the credit worthiness of the counter-party and the risks related to the specific type of credit facility or exposure. This risk assessment not only affects the structuring of the transaction and the outcome of the credit decision, but also influences the level of decision-making authority required to extend or materially change the credit and the monitoring procedures we apply to the on-going exposure.

The Bank has its own in-house assessment methodologies and rating scale for evaluating the creditworthiness of its counter-parties. The Bank's programmed 9-grade rating model was developed in collaboration with Agusto & Company, a foremost rating agency in Nigeria, to enable comparison between the Bank's internal ratings and the common market practice, which ensures comparability between different portfolios of the Bank.

Bank rating	Applicable score band	Agusto & Co.	Description of the grade
			Investment grade
AAA	90% - 100%	AAA	Exceptionally strong business fundamentals and overwhelming capacity to meet obligations in a timely manner.
			Standard Monitoring
AA	80% - 89%	AA	Very good business fundamentals and very strong capacity to meet obligations
А	70% - 79%	А	Good business fundamentals and strong capacity to meet obligations
BBB	60%- 69%	BBB	Satisfactory business fundamentals and adequate capacity to meet obligations
BB	50% - 59%	BB	Satisfactory business fundamentals but ability to repay may be contingent upon refinancing.
В	40% - 49%	В	Weak business fundamentals and capacity to repay is contingent upon refinancing.
CCC	30% - 39%	CCC	Very weak business fundamentals and capacity to repay is contingent upon refinancing.
СС	20% - 29%	CC	Very weak business fundamentals and capacity to repay in a timely manner may be in doubt.
			Default
С	0% - 19%	С	Imminent Insolvency

We generally rate all the Bank's credit exposures individually. The rating scale and its mapping to the Standard and Poors agency rating scale is as follows:

Internal Rating Categories	Interpretation	Mapping to External Rating
AAA	Impeccable financial condition and overwhelming capacity to meet obligations in a timely manner	AAA
AA	Very good financial condition and very low likelihood of default	AA
А	Good financial condition and low likelihood of default	А
BBB to BB	Satisfactory financial condition and adequate capacity to meet obligations	BBB to BB
B to CCC	Weak financial condition and capacity to repay is in doubt and may be contingent upon refinancing	B to D

3.2.3 Credit Limits

Portfolio concentration limits are set by the Bank to specify maximum credit exposures we are willing to assume over given periods. The limits reflect the Bank's credit risk appetite. The parameters on which portfolio limits are based include limits per obligor, products, sector, industry, rating grade, geographical location, type of collateral, facility structure and conditions of the exposure.

Monitoring Default Risk

The Bank's credit exposures are monitored on a continuing basis using the risk management tools described above. The Bank has also put procedures in place to identify at an early stage credit exposures for which there may be an increased risk of loss. Counter-parties that on the basis of the application of the Bank's risk management tools, demonstrate the likelihood of problems, are identified well in advance so that the Bank can effectively manage the credit exposure and maximize the recovery. The objective of this early warning system is to address potential problems while adequate alternatives for action are still available.

This early risk detection is a tenet of the Bank's credit culture and is intended to ensure that greater attention is paid to such exposures. In instances where the Bank has identified counter-parties where problems might arise, the respective exposure is placed on a watch-list.

3.2.4 Expected Credit Loss Measurement

The table below summarises the impairment requirements under IFRS 9 (other than purchased or originated credit-impaired financial assets):

Change in credit quality since initial recognition

Stage 1	Stage 2	Stage 3
Initial recognition	Significant increase in credit risk since initial recognition	Credit-impaired assets
12 month expected credit losses	Lifetime expected credit losses	Lifetime expected credit losses



Accounting Policies

(a) Significant Increase in Credit Risk

At initial recognition, the Bank allocates each exposure to a credit risk grade based on available information about the borrower that is determined to be predictive of the risk of default and applying experienced credit judgement. Credit risk grades are defined and calibrated such that the risk of default occurring increases as the credit risk deteriorates.

The Bank monitors its loans and debt portfolios to determine when there is a significant increase in credit risk in order to transition from stage 1 to stage 2. In assessing significant increase in credit risk, management considers 'backstop' (30 days past due presumption) and credit rating migration indicators. Financial assets that have been granted forbearance could be considered to have significantly increased in credit risk.

Backstop Indicators

A backstop is applied and the financial instrument considered to have experienced a significant increase in credit risk if the borrower is more than 30 days past due on its contractual payments.

For assessing increase in credit risk, the Bank sets the origination date of revolving and non-revolving facilities as the last reprice date i.e. the last time the lending was repriced at a market rate.

(b) Definition of Default

The Bank considers a financial asset to be in default which is fully aligned with the credit-impaired, when it meets the following criteria:

Quantitative Criteria

- Internal credit rating Downgrade from Performing to Non-performing (rating grids CC and below)
- Days past due (Dpd) observation DPDs of 90 days and above
- Prudential classification of sub-standard, doubtful or lost

(c) Measuring ECL - Explanation of Inputs, Assumptions and Estimation Techniques

The Expected Credit Loss (ECL) is measured on either a 12-month (12M) or lifetime basis depending on whether a significant increase in credit risk has occurred since initial recognition or whether an asset is considered to be credit-impaired. Expected credit losses are the discounted product of the Probability of Default (PD), Exposure at Default (EAD), and Loss Given Default (LGD), defined as follows:

- The PD represents the likelihood of a borrower defaulting on its financial obligation (as per "Definition of default and credit-impaired" above), either over the next 12 months (12M PD), or over the remaining lifetime (Lifetime PD) of the obligation.
- EAD is based on the amounts the Bank expects to be owed at the time of default, over the next 12 months (12M EAD) or over the remaining lifetime (Lifetime EAD). For a revolving commitment, the Bank includes the current drawn balance plus any further amount that is expected to be drawn up to the current contractual limit by the time of default, should it occur.
- Loss Given Default (LGD) represents the Bank's expectation of the extent of loss on a defaulted exposure. LGD varies by type of counterparty, type and seniority of claim and availability of collateral or other credit support. LGD is expressed as a percentage loss per unit of exposure at the time of default (EAD).

The ECL is determined by projecting the PD, LGD and EAD for each future month and for each individual exposure or collective segment. These three components are multiplied together and adjusted for the likelihood of survival (i.e. the exposure has not prepaid or defaulted in an earlier month). This effectively calculates an ECL for each future month, which is then discounted back to the reporting date and summed. The discount rate used in the ECL calculation is the original effective interest rate or an approximation thereof.

The Lifetime PD is derived by using historical data to develop specific lifetime PD models for all asset classes. The long term span of historical data is then used to directly model the PD across the life of an exposure. For debt instruments that are not internally rated, the Bank obtains the issuer ratings of such instruments and matches them to its internal rating framework to determine the equivalent rating. The lifetime PD curves developed for that rating band will then be used.

The 12-month and lifetime EADs are determined based on the expected payment profile, which varies by product type.

The assumptions underlying the ECL calculation – such as how the maturity profile of the PDs and how collateral values change etc. – are monitored and reviewed on a regular basis.

There have been no significant changes in estimation techniques or significant assumptions made during the reporting period.

(d) Forward-looking Information Incorporated in the ECL Models

The assessment of SICR and the calculation of ECL both incorporate forward-looking information. The Bank has performed historical analysis and identified the key economic variables impacting credit risk and expected credit losses for each portfolio.

These economic variables and their associated impact on the PD, EAD and LGD vary by financial instrument. Expert judgment has also been applied in this process. Forecasts of these economic variables (the "base economic scenario") are provided by the Bank's strategy team on a quarterly basis. The specific macro-economic model applied is a Markov multi-state model of transitions in continuous time with macroeconomic covariates. The impact of these economic variables on the PD, EAD and LGD has been determined by performing statistical regression analysis to understand the impact these variables have had historically on default rates and on the components of LGD and EAD.

In addition to the base economic scenario, the Bank's strategy team also provides other possible scenarios along with scenario weightings. The number of other scenarios used is based on the analysis of each major product type to ensure non-linearities are captured. The number of scenarios and their attributes are reassessed at each reporting date. At 1 January 2021 and 31 December 2021, the Bank concluded that three scenarios appropriately captured non-linearities for all its portfolios.

As with any economic forecasts, the projections and likelihoods of occurrence are subject to a high degree of inherent uncertainty and therefore the actual outcomes may be significantly different to those projected. The Bank considers these forecasts to represent its best estimate of the possible outcomes and has analysed the nonlinearities and asymmetries within the Bank's different portfolios to establish that the chosen scenarios are appropriately representative of the range of possible scenarios.



Accounting Policies

Economic Variable Assumptions

The most significant period-end assumptions used for the ECL estimate as at 31 December 2021 are set out below. The scenarios "base", "upside" and "downside" were used for all portfolios.

	6m	2022	2023	2024
Foreign exchange rate (N)		1		l
Base Case	421	431	458	485
Best Case	375	376	392	413
Worst Case	472	495	534	568
Inflation rate				
Base Case	12.84%	11.27%	10.88%	11.44%
Best Case	8.52%	7.23%	6.90%	7.22%
Worst Case	19.37%	17.56%	17.14%	18.11%
Crude Oil (\$)				
Base Case	77.75	76.54	74.98	74.22
Best Case	115.13	118.65	120.61	120.61
Worst Case	52.51	49.38	46.61	45.67
Foreign Reserves (\$Bn)				
Base Case	38.39	35.50	31.69	33.03
Best Case	43.65	40.83	36.89	39.94
Worst Case	33.75	30.86	27.22	27.31
USD Index				
Base Case	97.39	99.17	101.86	103.66
Best Case	92.06	92.72	94.61	96.16
Worst Case	103.03	106.07	109.67	111.75
Unemployment rate				
Base Case	37.48%	41.50%	51.65%	60.72%
Best Case	32.47%	35.88%	43.52%	50.06%
Worst Case	43.25%	48.01%	61.30%	73.64%
Share Index				
Base Case	31.19	26.52	28.10	32.88
Best Case	36.52	31.19	34.80	40.94
Worst Case	26.64	22.54	22.68	26.41

(e) Grouping Financial Instruments for Collective Assessment

For expected credit loss provisions modelled on a collective basis, a grouping of exposures is performed on the basis of shared risk characteristics, such that risk exposures within a group are homogeneous. In performing this grouping, there must be sufficient information for the group to be statistically credible. Where sufficient information is not available internally, the Bank has considered benchmarking internal/external supplementary data to use for

3.2.5 Maximum Exposure to Credit Risk Before Collateral Held or Other Credit Enhancements

The Bank's maximum exposure to credit risk as at 31 December 2021 and 31 December 2020 is represented by the gross carrying amounts of the financial assets set out below:

	31 Decembe	r 2021		
	Maximum exposure	Fair value of Collateral held	Surplus collateral	Net exposure
Financial Assets	N'million	N'million	N'million	N'million
Balances with Central Bank	42,720	-	-	42,720
Restricted balances with central bank	686,097	-	-	686,097
Due from banks	134,302	-	-	134,302
Loans and advances to customers	1,732,543	39,047,841	37,315,296	-
Derivative financial assets	49,574			49,574
Investments:				
Financial assets at fair value through profit or loss	5,207	-	-	5,207
Debt instruments at fair value through other comprehensive income	100,009		-	100,009
Equity instruments at fair value through other comprehensive income	26,207	-	-	26,207
Debt instruments at amortised cost	442,277	-	-	442,277
Other assets	45,287	-	-	45,287
	3,264,223	39,047,841	37,315,296	1,531,680
Financial guarantee contracts:				
Performance bonds and guarantees	287,993	-	-	287,993
Letters of credit	153,725		-	153,725
Undrawn portion of overdraft	45,563			45,563
	487,281	-	-	487,281

178



Accounting Policies

:	31 December	2020		
	Maximum exposure	Fair value of Collateral held	Surplus collateral	Net exposure
Financial Assets	N'million	N'million	N'million	N'million
Balances with Central Bank	69,826	-	-	69,826
Restricted balances with central bank	540,129			540,129
Due from banks	214,808	-	-	214,808
Loans and advances to customers	1,393,624	107,986,545	106,592,921	-
Derivative assets	7,072			7,072
Investments:				
Financial assets at fair value through profit or loss	47,118	-	-	47,118
Debt instruments at fair value through other comprehensive income	265,980	-	-	265,980
Debt instruments at amortised cost	138,168	-	-	138,168
Other assets	42,105	-	-	42,105
	2,718,830	107,986,545	106,592,921	1,325,206
Financial guarantee contracts:				
Performance bonds and guarantees	208,433	-	-	208,433
Letters of credit	172,867	-	-	172,867
Undrawn portion of overdraft	294,947	-	-	294,947
	676,247	0	0	676,247

*Excluding equity instruments

180

3.2.6 Credit Concentrations

The Bank monitors concentrations of credit risk by sector and by geographical location. An analysis of concentrations of credit risk at 31 December 2021, is set out below:

Cash and balances with Cerninal BankDue from banksLoans and dvances to customersInvestment securitiesOther assetsFinancial assets with credit risk:N'millionN'millionN'millionN'millionN'millionN'millionCarrying amount Concentration by sector Agriculture728,817133,7771,658,412546,66843,639Concentration by sector AgricultureOil and gas66,658Consumer credit66,658Manufacturing3,513MortgageReal estate68,730Construction149,675Finance and insurance149,675Government226,727Transportation226,727Communication-226,727Communication8,075Conternal Bank balance (restricted)686,097Other422,720-194,3729,79345,287North East <t< th=""><th colspan="7">31 Dec 2021</th></t<>	31 Dec 2021						
credit risk: N million N million N million N million N million N million Carrying amount 728,817 133,777 1,658,412 546,668 43,639 Concentration by sector - 71,759 - - Agriculture - 452,848 - - Consumer credit - 452,848 - - Consumer credit - 452,848 - - Manufacturing - 237,058 - - Mortgage - 43,330 - - Real estate - 43,330 - - Construction - 68,730 - - Finance and insurance - 175,365 537,699 - Government - - 149,675 - - Power - 149,675 - - - Communication - 226,727 - - -		balances with Central		advances to			
Concentration by sector Image: sector <t< th=""><th></th><th>N'million</th><th>N'million</th><th>N'million</th><th>N'million</th><th>N'million</th></t<>		N'million	N'million	N'million	N'million	N'million	
Agriculture - - 71,759 - - Oil and gas - 452,848 - - Consumer credit - 66,658 - - Manufacturing - 237,058 - - Mining and Quarrying - 3,513 - - Mortgage - - 43,330 - - Real estate - 43,330 - - - Construction - 68,730 - - - Finance and insurance - 134,342 4,898 - - - Government - - 149,675 - - - Power - - 149,675 - - - - Communication - - 149,675 - - - - Central Bank balance 686,097 - 12,535 547,492 45,287 Total gr	Carrying amount	728,817	133,777	1,658,412	546,668	43,639	
Oil and gas 452,848 Consumer credit 66,658 Manufacturing 237,058 Mining and Quarrying 3,513 Mortgage Real estate 43,330 Construction 68,730 Finance and insurance 134,342 4,898 Government 175,365 537,699 Power 149,675 537,699 Other public utilities Communication 226,727 Education 8,075 Contertal Bank balance (restricted) 686,097 194,372 9,793 45,287	Concentration by sector						
Consumer credit - 66,658 - - Manufacturing - 237,058 - - Mining and Quarrying - 3,513 - - Mortgage - - 3,513 - - Real estate - 43,330 - - - Construction - 43,330 - - - Government - 68,730 - - - Government - 134,342 4,898 - - - Power - 149,675 537,699 - - - Other public utilities - - 226,727 - - - Communication - 29,535 - - - - Central Bank balance (restricted) 686,097 1 194,372 9,793 45,287 Total gross amount 728,817 134,342 1732,543 547,492 45,287	Agriculture	-	-	71,759	-	-	
Manufacturing 237,058 Mining and Quarrying 3,513 Mortgage 43,330 Real estate 68,730 Construction 1- 134,342 4,898 Finance and insurance 175,365 537,699 Government 149,675 Power 149,675 Other public utilities 149,675 Communication 149,675 Communication 226,727 Communication 29,535 Central Bank balance (restricted) 686,097 1- 194,372 9,793 45,287 Total gross amount 728,817 134,342 1,732,543 547,492 45,287 North E	Oil and gas	-	-	452,848	-	-	
Mining and Quarrying - 3,513 - - Mortgage - - - - - Real estate - - 43,330 - - Construction - 134,342 4,898 - - Finance and insurance - 134,342 4,898 - - Government - 175,365 537,699 - - Power - 149,675 - - - Other public utilities - - 149,675 - - Communication - - 226,727 - - - Communication - - 29,535 - - - - Consentration - - 8,075 - - - Conter 42,720 - 194,372 9,793 45,287 Total gross amount 728,817 134,342 1732,543 547,492 45,	Consumer credit	-	-	66,658	-	-	
Mortgage Image Image <thimage< th=""> Image Image <</thimage<>	Manufacturing	-	-	237,058	-	-	
Real estate 43,330 Construction 68,730 Finance and insurance 134,342 4,898 Government 175,365 537,699 Power 149,675 537,699 Other public utilities Transportation 226,727 Communication 29,535 Education 8,075 Central Bank balance (restricted) 686,097 8,075 45,287 Other 42,720 194,372 9,793 45,287 Total gross amount 728,817 134,342 1,732,543 547,492 45,287 Abroad 122,301 North East 122,301 N	Mining and Quarrying	-	-	3,513	-	-	
Construction 68,730 Finance and insurance 134,342 4,898 Government 175,365 537,699 Power 149,675 537,699 Other public utilities 149,675 Other public utilities 226,727 Transportation 29,535 Communication 8,075 Education 8,075 9,793 45,287 Other 42,720 194,372 9,793 45,287 Other 42,720 134,342 1,732,543 547,492 45,287 Other 42,720 134,342 1,732,543 547,492 45,287 Abroad 122,301 Nigeria: 122,301 North East <td>Mortgage</td> <td>-</td> <td>-</td> <td>-</td> <td>-</td> <td>-</td>	Mortgage	-	-	-	-	-	
Finance and insurance 134,342 4,898 Government 175,365 537,699 Power 149,675 Other public utilities 149,675 Other public utilities 226,727 Transportation 226,727 Communication 29,535 Education 8,075 149,672 Central Bank balance (restricted) 686,097 194,372 9,793 45,287 Other 42,720 - 194,372 9,793 45,287 Other 42,720 134,342 1,732,543 547,492 45,287 Other 42,720 134,342 1,732,543 547,492 45,287 Abroad - 122,301 N'million N'million N'million North East - -	Real estate	-	-	43,330	-	-	
Government 175,365 537,699 Power 149,675 537,699 Other public utilities 149,675 Other public utilities 226,727 Transportation 29,535 Communication 8,075 Education 8,075 Central Bank balance (restricted) 686,097 194,372 9,793 45,287 Other 42,720 194,372 9,793 45,287 Total gross amount 728,817 134,342 1732,543 547,492 45,287 Abroad 122,301 Nigeria: 122,301 North Central 122,301 North Central <t< td=""><td>Construction</td><td>-</td><td>-</td><td>68,730</td><td>-</td><td>-</td></t<>	Construction	-	-	68,730	-	-	
Power149,675Other public utilitiesTransportation226,727Communication29,535Education8,075Education686,097194,3729,79345,287Other42,720194,3729,79345,287Total gross amount728,817134,3421,732,543547,49245,287Abroad122,301Nigeria:25,718North Central728,81789,775North Central728,81748,073North Central728,81748,073South Fast48,073South South135,480South West12,0411368,464547,49245,261	Finance and insurance		134,342	4,898	-	-	
Other public utilitiesTransportationII226,727IICommunicationII29,535IIEducationII8,075IICentral Bank balance (restricted)686,097IIIIOther42,720II94,3729,79345,287Total gross amount728,817134,3421,732,543547,49245,287Koncentration by (ocationN'millionN'millionN'millionN'millionN'millionAbroadIIIIIIINorth EastIIIIIINorth WestIII89,775IISouth SouthIIIIIIISouth WestIII	Government	-	-	175,365	537,699	-	
Transportation - 226,727 - - Communication - 29,535 - - Education - 8,075 - - Central Bank balance (restricted) 686,097 - 194,372 9,793 45,287 Other 42,720 - 194,372 9,793 45,287 Total gross amount 728,817 134,342 1,732,543 547,492 45,287 Concentration by Occation N'million N'million N'million N'million N'million Abroad - 122,301 - - - - Nigeria: - 122,301 - - - - North East - 122,301 - <td< td=""><td>Power</td><td>-</td><td>-</td><td>149,675</td><td>-</td><td>-</td></td<>	Power	-	-	149,675	-	-	
Communication29,535Education8,075Central Bank balance (restricted)686,097194,3729,79345,287Other42,720194,3729,79345,287Total gross amount728,817134,3421,732,543547,49245,287Koncentration by (ocationN'millionN'millionN'millionN'millionN'millionAbroad122,301Nigeria:122,301North East25,718North Central728,81789,775North Kest48,073South Fast65,034South South12,0411,368,464547,49245,261	Other public utilities	-	-	-	-	-	
Education Central Bank balance (restricted)8,075686,097194,3729,79345,287Other42,720194,3729,79345,287Total gross amount728,817134,3421,732,543547,49245,287Concentration by OccationN'millionN'millionN'millionN'millionN'millionAbroad-122,301Nigeria:-122,301North East25,718North Central728,817-89,775North Kest48,073South South135,480South West-12,0411368,464547,49245,261	Transportation	-	-	226,727	-	-	
Central Bank balance (restricted)686,097Other42,720-194,3729,79345,287Total gross amount728,817134,3421,732,543547,49245,287Concentration by OcationN'millionN'millionN'millionN'millionN'millionAbroad-122,301Nigeria:-122,301North East-122,301North Central728,8171025,718North Central728,817-89,775North Kest48,073South Fast65,034South South-12,0411,368,464547,49245,261	Communication	-	-	29,535	-	-	
(restricted) 686,097 -	Education	-	-	8,075	-	-	
Total gross amount728,817134,3421,732,543547,49245,287Concentration by locationN'millionN'millionN'millionN'millionN'millionAbroad-122,301Nigeria:-122,301North East25,718North Central728,817-89,775North West48,073South East65,034South South-135,480South West-12,0411,368,464547,49245,261		686,097	-	-	-	-	
Concentration by locationN'millionN'millionN'millionN'millionN'millionAbroad-122,301Nigeria:North East25,718North Central728,817-89,775North West48,073South East65,034South South-12,0411368,464547,49245,261	Other	42,720	-	194,372	9,793	45,287	
IocationN millionN millionN millionN millionN millionN millionAbroad-122,301Nigeria:122,718North East25,718North Central728,817-89,775North West48,073South East65,034South South-135,480South West-12,0411,368,464547,49245,261	Total gross amount	728,817	134,342	1,732,543	547,492	45,287	
Nigeria: Image: North East Image: North East Image: North Central Image: North Central		N'million	N'million	N'million	N'million	N'million	
North East - 25,718 - - North Central 728,817 - 89,775 - - North West - 48,073 - - South East - - 65,034 - - South South - 135,480 - - - South West - 12,041 1,368,464 547,492 45,261	Abroad	-	122,301	-	-	-	
North East - 25,718 - - North Central 728,817 - 89,775 - - North West - 48,073 - - South East - - 65,034 - - South South - 135,480 - - - South West - 12,041 1,368,464 547,492 45,261	Nigeria:						
North Central 728,817 - 89,775 - - North West - 48,073 - - South East - 65,034 - - South South - 135,480 - - South West - 12,041 1,368,464 547,492 45,261	-	-	-	25,718	-	-	
North West - 48,073 - - South East - 65,034 - - South South - 135,480 - - South West - 12,041 1,368,464 547,492 45,261		728.817	-		-	-	
South East - 65,034 - - South South - - 135,480 - - South West - 12,041 1,368,464 547,492 45,261		-	-		-	-	
South South135,480South West-12,0411,368,464547,49245,261		-	-		-	-	
South West - 12,041 1,368,464 547,492 45,261		-	-		-	_	
		-	12 041		547492	45 261	
	Total gross amount	728,817	134,342	1,732,543	547,492	45,261	



Accounting Policies

31 Dec 2020						
	Balances with Central Bank	Due from banks	Loans and advances to customers	Investment securities	Other assets	
Financial assets with credit risk:	N'million	N'million	N'million	N'million	N'million	
Carrying amount	609,955	213,916	1,326,106	572,875	43,639	
Concentration by sector						
Agriculture	-	-	46,167	-	-	
Oil and gas	-	-	315,155	-	-	
Consumer credit	-	-	53,422	-	-	
Manufacturing	-	-	241,835	-	-	
Mining and Quarrying	-	-	3,714	-	-	
Mortgage	-	-	-	-	-	
Real estate	-	-	28,110	-	-	
Construction	-	-	44,544	-	-	
Finance and insurance	-	214,808	3,668	-	-	
Government	-	-	157,449	451,266	-	
Power	-	-	134,984	-	-	
Other public utilities	-	-	-	-	-	
Transportation	-	-	159,080	-	-	
Communication	-	-	32,217	-	-	
Education	-	-	8,404	-	-	
Central Bank balance (restricted)	540,129	-	-	-	-	
Other	69,826	-	164,875	-	42,105	
Total gross amount	609,955	214,808	1,393,624	451,266	42,105	
Concentration by location	N'million	N'million	N'million	N'million	N'million	
Abroad	-	212,808	-	-	-	
Nigeria:	-	-	-	-	-	
North East	-	-	35,573	-	-	
North Central	609,955	-	93,213	-	-	
North West	-	-	37,929	-	-	
South East	-	-	37,663	-	-	
South South	-	-	151,610	-	-	
South West	-	2,000	1,037,636	451,266	42,105	
Total gross amount	609,955	214,808	1,393,624	451,266	42,105	

3.2.7 Credit Quality

(A) Maximum Exposure to Credit Risk - Financial Instruments Subject to Impairment

The credit risk model is applied as per homogeneous group of risk assets which can be a portfolio or a rating model (e.g. Master Rating). The bank set up 6 portfolios three of which are a mix of Corporate and Commercial Accounts segregated on the basis of related economic sectors. The other three portfolios are made up of retails accounts segregated on the basis of similarity of risk characteristics. Details of the portfolios are shown below:

CodeDescriptionPortfolio 1Agriculture, Energy, MarPortfolio 2Government, Public SecPortfolio 3Transport, CommunicatiPortfolio 4Automobile, EquipmentPortfolio 5Medium and Small ScalePortfolio 6Personal & Employee Loc		
Portfolio 2 Government, Public Sec Portfolio 3 Transport, Communicati Portfolio 4 Automobile, Equipment Portfolio 5 Medium and Small Scale	Code	Description
Portfolio 3Transport, CommunicatiPortfolio 4Automobile, EquipmentPortfolio 5Medium and Small Scale	Portfolio 1	Agriculture, Energy, Mai
Portfolio 4 Automobile, Equipment Portfolio 5 Medium and Small Scale	Portfolio 2	Government, Public Sec
Portfolio 5 Medium and Small Scale	Portfolio 3	Transport, Communicat
	Portfolio 4	Automobile, Equipment
Portfolio 6 Personal & Employee Lo	Portfolio 5	Medium and Small Scale
	Portfolio 6	Personal & Employee Lo

The following table contains an analysis of the credit risk exposure of loans and advances for which an ECL allowance is recognised. The gross carrying amount of loans and advances below also represents the Bank's maximum exposure to credit risk on these assets.

(a) Agriculture, Energy, Manufacturing, Construction & Real Estate Portfolio

	31 December 2021				
	Stage 1	Stage 2	Stage 3	Total	
Credit grade	N'million	N'million	N'million	N'million	
Investment grade	82,016	-	-	82,016	
Standard monitoring	631,402	288,733	-	920,136	
Default	-	-	12,177	12,177	
Gross carrying amount	713,418	288,733	12,177	1,014,328	
Loss allowance	(6,211)	(24,590)	(6,403)	(37,204)	
Carrying amount	707,207	264,144	5,774	977,125	
	31 December 2020				
		31 Decemb	oer 2020		
	Stage 1	31 Decemb Stage 2	oer 2020 Stage 3	Total	
Credit grade	Stage 1 N'million			Total N'million	
Credit grade Investment grade		Stage 2	Stage 3		
	N'million	Stage 2	Stage 3	N'million	
Investment grade	N'million 3,937	Stage 2 N'million	Stage 3 N'million -	N'million 3,937	
Investment grade Standard monitoring	N'million 3,937	Stage 2 N'million	Stage 3 N'million - -	N'million 3,937 791,947	
Investment grade Standard monitoring Default	N'million 3,937 566,963 -	Stage 2 N'million - 224,984 -	Stage 3 N'million - - 12,549	N'million 3,937 791,947 12,549	

	Stage 1
Credit grade	N'million
Investment grade	3,937
Standard monitoring	566,963
Default	-
Gross carrying amount	570,900
Loss allowance	(6,073)
Carrying amount	564,827

182

- anufacturing, Construction & Real Estate
- ctor & NBFIs
- tion, Commerce & General
- t & Mortgage Loans
- le Enterprises
- oans



(b) Government, Public Sector & NBFIs Portfolio

	31 December 2021					
	Stage 1	Stage 2	Stage 3	Total		
Credit grade	N'million	N'million	N'million	N'million		
Investment grade	139,053	-	-	139,053		
Standard monitoring	41,155	1	-	41,155		
Default	-	-	9,104	9,104		
Gross carrying amount	180,208	1	9,104	189,312		
Loss allowance	(1,185)	(0)	(5,599)	(6,784)		
Carrying amount	179,022	1	3,505	182,528		
		31 Decemi	per 2020			
	Stage 1 Stage 2 Stage 3 Total					
	Stage I	Stage 2	Stage 3	Total		
Credit grade	N'million	Stage 2 N'million	N'million	Total N'million		
Credit grade Investment grade	·		· · · · · · · · · · · · · · · · · · ·			
	N'million		· · · · · · · · · · · · · · · · · · ·	N'million		
Investment grade	N'million 105,933	N'million -	N'million -	N'million 105,933		
Investment grade Standard monitoring	N'million 105,933	N'million -	N'million - -	N'million 105,933 54,647		
Investment grade Standard monitoring Default	N'million 105,933 54,234 -	N'million - 413 -	N'million - - 8,336	N'million 105,933 54,647 8,336		

(c) Transport, Communication, Commerce & General Portfolio

	31 December 2021					
	Stage 1	Stage 2	Stage 3	Total		
Credit grade	N'million	N'million	N'million	N'million		
Investment grade	253.98	-	-	254		
Standard monitoring	364,909	26,323	-	391,232		
Default	-	-	18,884	18,884		
Gross carrying amount	365,163	26,323	18,884	410,369		
Loss allowance	(8,980)	(2,040)	(10,963)	(21,982)		
Carrying amount	356,183	24,284	7,921	388,387		
		31 Decemi	oer 2020			
	Stage 1	Stage 2	Stage 3	Total		
Credit grade	N'million	N'million	N'million	N'million		
Investment grade	238	-	-	238		
Standard monitoring	248,248	37,468	-	285,716		
Default	-	-	25,972	25,972		
Gross carrying amount	248,486	37,468	25,972	311,926		
Loss allowance	(3,451)	(1,027)	(16,024)	(20,502)		
Carrying amount	245,035	36,441	9,948	291,424		

(d) Automobile, Equipment & Mortgage Loans Portfolio

	31 December 2021					
	Stage 1	Stage 2	Stage 3	Total		
Credit grade	N'million	N'million	N'million	N'million		
Investment grade	-	-	-	-		
Standard monitoring	13,303	3,189	-	16,492		
Default	-	-	28	28		
Gross carrying amount	13,303	3,189	28	16,520		
Loss allowance	(225)	(34)	(11)	(271)		
Carrying amount	13,078	3,155	17	16,249		
		31 Decemb	oer 2020			
	Stage 1	Stage 2	Stage 3	Total		
Credit grade	N'million	N 1/				
	IN ITTITION	N'million	N'million	N'million		
Investment grade	-	N'MIIIION -	N'million -	N'million -		
	- 24,529	- 133	N'million -	N'million - 24,662		
Investment grade	-	-	N'million - 38	-		
Investment grade Standard monitoring	-	- 133	-	- 24,662		
Investment grade Standard monitoring Default	- 24,529 -	- 133 -	- 38	- 24,662 38		

	Stage 1
Credit grade	N'million
Investment grade	-
Standard monitoring	24,529
Default	-
Gross carrying amount	24,529
Loss allowance	(19)
Carrying amount	24,510

(e) Medium and Small Scale Enterprises Portfolio

	Stage 1
Credit grade	N'million
Investment grade	-
Standard monitoring	31,735
Default	-
Gross carrying amount	31,735
Loss allowance	(119)
Carrying amount	31,616

Stage 1
N'million
-
23,661
-
23,661
(50)
23,611

184

31 December 2021							
Stage 2	Stage 3	Total					
N'million	N'million	N'million					
-	-	-					
164	-	31,899					
-	3,456	3,456					
164	3,456	35,355					
(0)	(1,850)	(1,970)					
163	1,606	33,385					
31 Decemb	er 2020						
Stage 2	Stage 3	Total					
Stage 2 N'million	Stage 3 N'million	Total N'million					
N'million -		N'million -					
N'million -	N'million - -	N'million - 23,708					
N'million - 47 -	N'million - - 2,519	N'million - 23,708 2,519					



185

(f) Personal & Employee Loans Portfolio

	31 December 2021						
	Stage 1	Stage 2	Stage 3	Total			
Credit grade	N'million	N'million	N'million	N'million			
Investment grade	-	-	-	-			
Standard monitoring	58,743	1,390	-	60,133			
Default	-	-	6,525	6,525			
Gross carrying amount	58,743	1,390	6,525	66,658			
Loss allowance	(1,740)	(317)	(3,863)	(5,921)			
Carrying amount	57,003	1,072	2,662	60,738			

	31 December 2020					
	Stage 1	Stage 2	Stage 3	Total		
Credit grade	N'million	N'million	N'million	N'million		
Investment grade	-	-	-	-		
Standard monitoring	49,492	294	-	49,786		
Default	-	-	3,636	3,636		
Gross carrying amount	49,492	294	3,636	53,422		
Loss allowance	(63)	(10)	(502)	(575)		
Carrying amount	49,429	284	3,134	52,847		

A. Maximum Exposure to Credit Risk - Financial Instruments Subject to Impairment (Continued)

31 Dec 2021							
	Cash and balances with Central Bank	Due from banks	Loans and advances to customers	Debt securities	Other assets		
	N'million	N'million	N'million	N'million	N'million		
Not Due & Not impaired	728,817	134,342	1,356,048	547,490	45,261		
Past due and not impaired (0-30 days)	-		6,458				
Past due and not impaired (31-90 days)	-	-	319,864	-	-		
Past due and impaired (aged above 90 days)	-	-	50,174	-	-		
Gross	728,817	134,342	1,732,543	547,490	45,261		
Impairment Allowance	-	(524)	(74,131)	(993)	(1,648)		
Net	728,817	133,818	1,658,412	546,498	43,613		
	31 [Dec 2020					

31 Dec 2020							
	Cash and balances with Central Bank	Due from banks	Loans and advances to customers	Debt securities	Other assets		
	N'million	N'million	N'million	N'million	N'million		
Not Due & Not impaired	609,955	214,808	1,063,625	404,148	42,105		
Past due and not impaired (0-30 days)	-	-	13,609	-	-		
Past due and not impaired (31-90 days)	-	-	263,340	-	-		
Past due and impaired (aged above 90 days)	-	-	53,050	-	-		
Gross	609,955	214,808	1,393,624	404,148	42,105		
Impairment Allowance	-	(892)	(67,518)	(364)	(1,575)		
Net	609,955	213,916	1,326,106	403,784	40,530		



(a) Financial assets collectively impaired (Stage 1 and Stage 2)

The credit quality of the portfolio of financial assets that were collectively impaired can be assessed by reference to the internal rating system adopted by the Bank.

	Due from Banks	Overdrafts	Term Ioans	Finance lease	Total loan	Other assets
31 December 2021	N'million	N'million	N'million	N'million	N'million	N'million
Grades:						
1. AAA to AA	87,491	8,104	215,627	5,198	228,929	-
2. A+ to A-	36,865	706	24,630	506	25,842	-
3. BBB+ to BB-	9,986	96,284	579,774	22,163	698,220	45,261
4. Below BB-		56,675	665,144	3,060	724,881	-
5. Unrated	-	1	4,495	-	4,497	-
	134,342	161,770	1,489,674	30,926	1,682,369	45,261
Collective impairment	(892)	(1,991)	(43,054)	(397)	(45,442)	(1,648)
Net Amount	133,451	159,779	1,446,621	30,530	1,636,928	43,613

	Due from Banks	Overdrafts	Term Ioans	Finance lease	Total loan	Other assets
31 December 2020	N'million	N'million	N'million	N'million	N'million	N'million
Grades:						
1. AAA to AA	82,543	703	108,062	1,342	110,107	-
2. A+ to A-	98,230	1,942	83,026	5	84,973	-
3. BBB+ to BB-	34,035	47,208	464,721	29,520	541,449	-
4. Below BB-	-	74,258	480,032	705	554,995	-
5. Unrated	-	8,091	40,920	39	49,050	42,105
	214,808	132,202	1,176,761	31,611	1,340,574	42,105
Collective impairment	(892)	(4,576)	(26,397)	(5)	(30,978)	(1,575)
Net Amount	213,916	127,626	1,150,364	31,606	1,309,596	40,530

B. Maximum Exposure to Credit Risk - Financial Instruments not subject to Impairment

The following table contains an analysis of the maximum credit risk exposure from financial assets not subject to impairment i.e. fair value through profit or loss (FVTPL):

2021 J'million	2020 N'million
l'million	N'million
352	30,389
4,855	16,729
-	-
5,207	47,118
49,574	7,072
	4,855 - 5,207

The credit rating of cash and cash equivalents, short-term investments and investments in government and corporate securities that were neither past due nor impaired can be assessed by reference to the bank's internal ratings as at 31 December 2021 and 31 December 2020:

Investments in Government Securities							
	Cash & cash equivalents	Treasury bills equivalents	Federal govt bonds	State bonds equivalents	-	Total	
31 December 2021	N'million	N'million	N'million	N'million	N'million	N'million	
AAA to AA	87,451	330,441	204,498	-	-	622,390	
A+ to A-	36,865	-	-	4,127	-	40,992	
BBB+ to BB-	9,986	-	-	-	8,426	18,412	
Below BB-	-	-	-	-	-	-	
Unrated	-	-	-	-	-	-	
	134,302	330,441	204,498	4,127	8,426	681,794	

Investments in Government Securities							
	Cash & cash equivalents	Treasury bills equivalents	Federal govt bonds	State bonds equivalents	Corporate bonds	Total	
31 December 2020	N'million	N'million	N'million	N'million	N'million	N'million	
AAA to AA	196,228	264,032	180,405	-	-	640,665	
A+ to A-	98,230	-	-	6,829	-	105,059	
BBB+ to BB-	34,035	-	-	-	-	34,035	
Below BB-	-	-	-	-	-	-	
Unrated	-	-	-	-	-	-	
	328,493	264,032	180,405	6,829	-	779,759	

188



Loss Allowance

The loss allowance recognised in the year is impacted by a variety of factors, as described below:

- Additional allowances for new financial instruments recognised during the period, as well as releases for financial instruments derecognised in the period;
- Impact on the measurement of ECL due to changes in PDs, EADs and LGDs in the period, arising from regular refreshing of inputs to models;
- Discount unwind within ECL due to the passage of time, as ECL is measured on a present value basis; and
- Foreign exchange retranslations for assets denominated in foreign currencies and other movements.

3.2.8 Description of Collateral Held

Potential credit losses from any given exposure are mitigated using a range of tools including collateral securities, insurance bonds and policies as well as different forms of guarantees. The Bank assesses the degree of reliance that can be placed on these credit risk mitigants carefully in the light of issues such as legal enforceability, market valuation, correlation with exposure and the counterparty risk of the guarantor.

(a) Key Collateral Management Policies

The Bank's risk mitigation policies determine the eligibility of collateral types. Eligible collateral types for credit risk mitigation include: cash; residential, commercial and industrial property in acceptable locations; fixed assets such as motor vehicles, plant and machinery; marketable securities; bank guarantees; confirmed domiciliation of payments; credit and insurance bonds, warehouse warrants, lien on shipping documents; back-to-back letters of credit; etc. The Bank also enters into collateralised reverse repurchase agreements where appropriate. For certain types of lending, typically mortgages and asset financing, the right to take charge over physical assets is a significant consideration in determining appropriate pricing and recoverability in the event of default.

The Bank reports collateral values in accordance with the Bank's risk mitigation policy, which prescribes the frequency of valuation for different collateral types, based on the level of price volatility of each type of collateral and the nature of the underlying product or risk exposure. Depending on the nature of the collateral, frequent or periodic evaluations are carried out to determine the adequacy of collateral margins. Services of independent professional appraisers are used where the Bank lacks adequate internal valuation capability or where dictated by industry practice or legal requirements. Where appropriate, collateral values are adjusted to reflect current market conditions, the probability of recovery and the period of time to realise the collateral in the event of repossession.

The Bank will only grant unsecured loans where clean lending is a market feature and insistence on security would compromise Bank's market share. In such an instance, the Bank ensures that the borrower has proven record of sound financial condition and ability to repay the loan from internal sources in the ordinary course of business. In addition, we ensure that total outstanding borrowings of the obligor do not exceed 70% of estimated asset value.

The Bank believes that the requirement for collateral is not a substitute for the ability to pay, which is a primary consideration in the Bank's lending decisions. Although the Bank will usually collateralise its credit exposure to a customer, such an obligor is expected to repay the loan in the ordinary course of business without forcing the Bank to look to the collateral for ultimate repayment. Therefore, if while reviewing a loan request, there is the possibility that the collateral will need to be relied upon to repay the loan, the Bank will not grant the facility.

Where guarantees are used for credit risk mitigation, the creditworthiness of the guarantor is assessed and established using the credit approval process in addition to that of the obligor or main counterparty. Management of secured credits requires periodic inspections of the collateral to ensure its existence and adequacy for the bank's exposure. These inspections include examination of security agreements to determine enforceability of liens, verification of adequate insurance protection, proper legal registration and adequacy of overall safeguards.

When obligations are secured by marketable securities, predetermined maintenance margins are established and the securities are liquidated if the value falls to this limit except if additional and satisfactory security is provided. In all cases, only valuations done at the instance of the Bank can be considered acceptable for the purposes of credit risk mitigation. The Bank ensures that all properties and chattels pledged as collateral are properly and adequately insured with the Bank's interest duly noted as first loss beneficiary. Only insurance policies obtained from an insurance firm in the Bank's pre-approved list of Insurance Companies are acceptable as eligible collateral.

The Bank's policies regarding obtaining collateral have not significantly changed during the reporting year and there has been no significant change in the overall quality of the collateral held by the Bank since the prior period.

The following table indicates the Bank's credit exposures by class and value of collaterals:

	31 Decen	nber 2021	31 Dece	mber 2020
	Exposure	Collateral Value	Exposure	Collateral Value
	N'million	N'million	N'million	
Secured against real estate	307,548	1,198,067	355,683	13,751,519
Secured by shares of quoted companies	-	-	-	-
Secured by Others	1,410,895	37,849,774	1,035,510	94,235,026
Unsecured	14,102	-	2,431	-
Gross loans and advances to customers	1,732,543	39,047,841	1,393,624	107,986,545

The Bank closely monitors collateral held for financial assets considered to be credit-impaired, as it becomes more likely that the Bank will take possession of collateral to mitigate potential credit losses.

3.3 Liquidity risk

Liquidity risk is the risk that the Bank is unable to meet its payment obligations associated with its financial liabilities when they fall due and to replace funds when they are withdrawn. The consequence may be the failure to meet obligations to repay depositors and fulfil commitments to lenders.

3.3.1 Management of Liquidity Risk

The Bank's principal liquidity objective is to ensure that the Bank holds sufficient liquid reserve to enable it meet all probable cashflow obligations, without incurring undue transaction costs under normal conditions. Liquidity management safeguards the ability of the bank to meet all payment obligations as they fall due. The Bank's liquidity risk management framework has been an important factor in maintaining adequate liquidity and a healthy funding profile

191

during the period and is structured to identify, measure and manage the Bank's liquidity risk at all times. The Board approved liquidity policy guides the management of liquidity risk strategically through the Board Risk Committee (BRC) as well as Asset and Liability Committee (ALCO) and daily by the Asset Liability Management (ALM) group. The liquidity management framework is designed to identify measure and manage the Bank's liquidity risk position at all times. Underlying Assets and Liabilities Management policies and procedures are reviewed and approved regularly by the Assets and Liability Management Committee (ALCO).

The Bank has established liquidity and concentration limits and ratios, tolerance levels as well as triggers, through which it identifies liquidity risk. It also uses gap analysis to identify short, medium and long term mismatches, deploying gapping strategies to appropriately manage them. Periodic monitoring is carried out to trigger immediate reaction to deviations from set limits.

Short-Term Liquidity

The Bank's reporting system tracks cash flows on a daily basis. This system allows management to assess the Bank's short-term liquidity position in each location by currency and products. The system captures all of the Bank's cash flows from transactions on the Bank's statement of financial position, as well as liquidity risks resulting from off-balance sheet transactions. We take account of products that have no specific contractual maturities by extrapolating from their historical behaviour of cash flows.

Asset Liquidity

The asset liquidity component tracks the volume and booking location of the Bank's inventory of unencumbered liquid assets, which the Bank can use to raise liquidity in times of need. The liquidity of these assets is an important element in protecting us against short-term liquidity squeezes. The Bank keeps a portfolio of highly liquid securities in major currencies around the world to supply collateral for cash needs associated with clearing activities.

Funding Diversification

Diversification of the Bank's funding profile in terms of investor types, regions, products and instruments is also an important element of the Bank's liquidity risk management practices. In addition, the Bank invests in liquid assets to facilitate quick conversion to cash, should the need arise.

Stress Testing

As a result of volatilities which take place in the Bank's operating environment, the Bank conducts stress tests to evaluate the size of potential losses related to rate movements under extreme market conditions. These are conducted on elements of its trading portfolio in response to the economic and market outlook. Consideration is given to historical events, prospective events and regulatory guidelines. The Bank, after ALCO's authorization, responds to the result of this activity, by modifying the portfolio and taking other specific steps to reduce the expected impact in the event that these risks materialize.

3.3.2 Maturity Analysis

The table below analyses financial assets and liabilities of the Bank into relevant maturity bands based on the remaining period at reporting date to the contractual maturity date. The table includes both principal and interest cash flows.

00 100	ann.
ź	ž
fidality	Inucircy

	Up to 1 month	1-3 months
31 December 2021	N'million	N'million
Non-derivative assets		
Restricted balances with central bank	179,593	-
Cash and Cash equivalents	207,777	12,000
Loans and advances to customers	134,986	149,183
Derivative financial assets	-	-
Investment securities		
- Financial instrument at FVTPL	1,897	542
- Debt instruments at amortised	18,102	35,154
- Debt instruments at FVOCI	16,632	8,256
Other assets	4,597	22,119
Total financial assets	563,583	227,255
Derivative assets		
Trading:	0.004	
Gross settled	9,821	3,428
Net settled		
	9,821	3,428
Total financial assets	573,405	230,683
Financial liabilities		
Non-derivative liabilities		
Customer deposits	125,556	485,107
Other liabilities	76,998	92,218
Debt issued and other borrowed funds	22,024	7,716
	224,577	585,041
Derivative liabilities Trading:		
Gross settled	-	-
Net settled		
	-	-
Total financial liabilities	225,577	585,041
Gap (assets-liabilities)	348,827	(354,358)
Cumulative liquidity gap	348,827	(5,531)
Financial guarantee contract:		
Performance bonds and guarantees	5,479	16,817
Letters of credit	20,424	50,169
Total	25,904	66,986

3-12	1-5	Over 5	
months	years	years	Total
N'million	N'million	N'million	N'million
-	506,504	-	686,097
-	-	-	219,777
408,713	490,502	549,161	1,732,545
-	-	-	-
2,309	399	59	5,207
193,883	45,624	149,514	442,277
50,348	24,773	-	100,009
18,571			45,287
673,824	1,067,803	698,734	3,231,199
36,324	-	-	49,574
36,324	-	-	49,574
710,148	1,067,803	698,734	3,280,772
390,629	515,704	507,810	2,024,806
137,103	181,989	2,446	490,755
169,582	228,816	40,275	468,413
697,315	926,509	550,531	2,983,973
425	-	-	425
		-	
425	-	-	425
697,740	926,509	550,531	2,984,399
(12,408)	141,294	148,203	
(6,878)	148,171	296,374	
103,975	76,938	84,784	287,993
29,325	53,806	-	153,725
133,301	130,744	84,784	441,718



Risk Management Report

	Up to 1 month	1-3 months	3-12 months	1-5 years	Over 5 years	Total
31 December 2020	N'million	N'million	N'million	N'million	N'million	N'million
Restricted balances with central bank	107,388	-	-	432,741	-	540,129
Cash and Cash equivalents	329,885	-	-	-	-	329,885
Loans and advances to customers	152,971	101,966	165,845	490,713	732,129	1,643,624
Derivative financial assets	7,072	-	-	-	-	7,072
Investment securities						
- Financial instrument at FVTPL	9,057	1,597	5,970	174	32,320	49,118
- Debt instruments at amortised	6,462	23,198	32,690	10,789	77,030	150,169
- Debt instruments at FVOCI	7,250	120,537	61,686	11,932	78,575	279,980
Other assets	4,256	20,292	17,557	-	-	42,105
Total financial assets	624,341	267,590	283,748	946,349	920,054	3,042,082
Financial liabilities						
Customer deposits	111,935	384,338	329,570	439,591	513,591	1,779,025
Derivative financial assets	-	-	1,143	-	-	1,143
Other liabilities	50,452	37,496	69,452	157,735	211,814	526,949
Debt issued and other borrowed funds	26,442	-	24,967	190,068	24,494	265,971
Total financial liabilities	188,829	421,834	425,132	787,394	749,899	2,573,088
Gap (assets-liabilities)	435,512	(154,244)	(141,384)	158,955	170,155	
Cumulative liquidity gap	435,512	281,268	139,884	298,839	468,994	
Financial guarantee contract:						
Performance bonds and guarantees	10,328	28,518	57,660	111,927	-	208,433
Letters of credit	42,977	108,645	21,245	-	-	172,867
Total	53,305	137,163	78,905	111,927	-	381,300

3.4 Market Risk

The Bank takes on exposure to market risks, which is the risk that the fair value or future cash flows of a financial instrument will be adversely affected by changes in market prices such as interest rates, foreign exchange rates, equity prices and commodity prices.

3.4.1 Management of Market Risk

Essentially, the banking business in which the Bank is engaged is subject to the risk that financial market prices and rates will move and result in profits or losses for us. Market risk arises from the probability of adverse movements in financial market prices and rates. The Bank's definition of financial market prices in this regard refer to interest rates, equity prices, foreign exchange rates, commodity prices, the correlations among them and their levels of volatility. Interest rate and equity price risks consist of two components each: general risk, which describes value changes due to general market movements, and specific risk which has issuer-related causes.

The Bank assumes market risk in both the Bank's trading and non-trading activities. The Bank underwrites market risks by making markets and taking proprietary positions in the inter-bank, bonds, foreign exchange and other securities markets. The Bank separates its market risk exposures between the trading and the banking books. Overall authority and management of market risk in the Bank is invested on the Assets and Liability Management Committee (ALCO).

The Board approves the Bank's Market Risk Management Policy and performs its oversight management role through the Board Risk Committee (BRC). The Bank's trading strategy evolves from its business strategy, and is in line with its risk appetite. The Bank's Market Risk and ALM group manages the Bank's market risk in line with established risk limits, which are measured, monitored and reported on, periodically.

Established risk limits, which are monitored on a daily basis by the Bank's Market Risk group include intraday limit, daily devaluation for currency positions, net open position, dealers' deposit placement, stop loss, duration and management action trigger limits. Daily positions of the Bank's trading books are marked-to-market to enable the Bank obtain an accurate view of its trading portfolio exposures. Financial market prices used in the mark-to-market exercise are independently verified by the Market Risk Group with regular reports prepared at different levels to reflect volatility of the Bank's earnings.

3.4.2 Foreign Exchange Risk

The Bank takes on exposure to the effects of fluctuations in the prevailing foreign currency exchange rates on its financial position and cash flows. The Board sets limits on the level of exposure by currency and its aggregate for both overnight and intra-day positions, which are monitored daily.

The table below summarises the Bank's exposure to foreign currency exchange risk at 31 December 2021.

	31 December 2021				
	USD	GBP	Euro	Naira	Total
Financial assets	N'million	N'million	N'million	N'million	N'million
Restricted balances with central bank	-	-	-	686,097	686,097
Cash and Cash equivalents	110,869	2,737	3,142	102,505	219,253
Loans and advances to customers	635,916	194	3,671	1,018,631	1,658,412
Derivative financial assets	49,574	-	-	-	49,574
Investment securities:					
- Financial assets at FVTPL	-	-	-	5,207	5,207
- Debt instruments at FVOCI	4,691	-	-	95,318	100,009
- Equity instruments at FVOCI	3,596	-	-	22,612	26,207
- Debt instruments at amortised cost	-	-	-	442,277	442,277
Other financial assets	1,689	82	171	41,699	43,639
	806,334	3,012	6,984	2,414,345	3,230,675
Financial liabilities					
Customer deposits	388,437	5,702	5,060	1,625,606	2,024,806
Derivative liabilities	425				425
Other liabilities	3,563	205	938	486,049	490,755
Debt issued and other borrowed funds	408,039	-	-	60,374	468,413
	800,465	5,907	5,998	2,172,029	2,984,399
Net exposure	5,869	(2,894)	985	242,316	246,277

Sensitivity Analysis of Foreign Currency Statement of Financial Position					
Currency	USD	GBP	Euro		
	N'million	N'million	N'million		
Net effect on Statement of Financial Position	5,869	(2,894)	985		
Closing Exchange Rate (Naira/Currency)	424	571	468		
1% Currency Depreciation (+)	428	576	473		
Net effect of depreciation on Profit or loss	59	(29)	10		
1% Currency Appreciation (-)	420	565	463		
Net effect of appreciation on Profit or loss	(59)	29	(10)		

December 2020.

currencies.

		31	December	2020	
	USD	GBP	Euro	Naira	Total
Financial assets	N'million	N'million	N'million	N'million	N'million
Restricted balances with central bank				540,129	540,129
Cash and Cash equivalents	224,162	4,227	8,500	91,604	328,493
Loans and advances to customers	553,764	318	2,623	769,401	1,326,106
Derivative financial assets	7,072	-	-	-	7,072
Investment securities:					
- Financial assets at FVTPL	-	-	-	47,118	47,118
- Debt instruments at FVOCI	2,482	-	-	263,498	265,980
- Equity instruments at FVOCI	4,161	-	-	13,524	17,685
- Debt instruments at amortised cost	-	-	-	137,804	137,804
Other financial assets	1,873	9	206	39,178	40,530
	793,514	4,554	11,329	1,902,256	2,710,917
Financial liabilities					
Customer deposits	287,313	5,208	5,656	1,400,849	1,699,02
Derivative financial assets	1,143	-	-	-	1,143
Other liabilities	114,383	619	4,868	397,223	517,093
Debt issued and other borrowed funds	260,971	-	-	-	260,971
	663,810	5,827	10,524	1,798,072	2,478,23
Net exposure	129,704	(1,273)	805	104,184	232,684
Sensitivity Analysis of Foreign Currency	Statement	of Financi	ial Position		
Currency			USD	GBP	Euro
			N'millior	n N'million	N'millio
Net effect on Statement of Financial Pos	ition		129,704	(1,273)	805
Closing Exchange Rate (Naira/ Currency)		400	547	491
1% Currency Depreciation (+)			404	552	496
Net effect of depreciation on Profit or loss (pre-tax)			1,297	(13)	8
1% Currency Appreciation (-)			396	541	486
Net effect of appreciation on Profit or los	ss (pre-tax)		(1,297)	13	(8)
he Bank's exposure to foreign exchang exchange rate between the foreign curre hrough revaluation gain or loss and th	encies and	the Niger	ian naira af	fects report	ed earnin

The table below summarises the Bank's exposure to foreign currency exchange risk at 31

through revaluation gain or loss and the statement of financial position through an increase or decrease in the revalued amounts of financial assets and liabilities denominated in foreign



3.4.3 Interest Rate Risk

The table below summarises the Bank's interest rate gap position on non-trading portfolios:

-			
Carrying amount	Variable interest	Fixed interest	Non interest- bearing
N'million	N'million	N'million	N'million
686,097	-	-	686,097
219,253	-	11,957	207,296
1,658,412	301,469	1,356,943	-
49,574	-	-	49,574
			-
5,207	-	5,207	-
100,009	-	100,009	-
441,452	-	441,452	-
43,639	-	-	43,639
3,203,644	301,469	1,915,568	986,607
2,024,806	-	980,449	1,044,356
425	-	-	425
490,755	-	377,492	113,263
468,413	68,875	399,538	-
2,984,399	68,875	1,757,480	1,158,044
Carrying amount	Variable interest	Fixed interest	Non interest- bearing
N'million		N'million	N'million
540,129	-	-	540,129
540,129 328,493	-	- 57,966	540,129 270,527
328,493	-	57,966	270,527
	N'million 686,097 219,253 1,658,412 49,574 5,207 100,009 441,452 43,639 3,203,644 2,024,806 425 490,755 468,413 2,984,399 Carrying amount	amount interest N'million N'million 686,097 - 219,253 - 1,658,412 301,469 49,574 - 5,207 - 100,009 - 43,639 - 2,024,806 - 425 - 490,755 - 468,413 68,875 2,024,309 Variable	amount interest interest N'million N'million N'million 686,097 - - 219,253 - 11,957 1,658,412 301,469 1,356,943 49,574 - - 5,207 - 5,207 100,009 - 100,009 441,452 - 441,452 43,639 - - 3,203,644 301,469 1,915,568 2,024,806 - 980,449 425 - - 490,755 - 377,492 468,413 68,875 399,538 2,984,399 68,875 1,757,480 Carrying Variable interest Fixed interest

47,118

265,980

137,804

-

1,214,788

308,097

161,916

-

_

-

40,530

858,258

484,238

1,143

208,996

-

694,377

-

_

-

-

2,693,232 269,683 1,565,291

-

-

-

99,055

2,478,233 99,055 1,684,801

- Financial assets at FVTPL	47,118
- Debt instruments at FVOCI	265,980
- Debt instruments at amortised cost	137,804
Other financial assets	40,530
	2,693,232
Financial liabilities	
Customer deposits	1,699,026
Derivative financial assets	1,143
Other liabilities	517,093
Debts issued and other borrowed funds	260,971
	2,478,233

(a) Interest Rate Sensitivity

Total Interest Repricing Gap

The repricing gap details each time the interest ra

31 December 2021	Less than 3 months	3-6 months	6-12 months	1-5 years	More than 5 years	Total rate sensitive
Financial assets	N'million	N'million	N'million	N'million	N'million	N'million
Restricted balances with central bank	-	-	-	-	-	-
Cash and Cash equivalents	11,957		-			11,957
Loans and advances to customers	263,494	91,053	308,604	472,093	523,168	1,658,412
Derivative financial assets	-					-
Investment securities						-
Financial assets at FVTPL	2,439	816	1,494	399	59	5,207
Debt instruments at FVOCI	24,888	1,588	48,759	7,074	17,699	100,009
Debt instruments at amortised cost	53,241	78,951	114,733	45,474	149,053	441,452
Total assets	356,019	172,407	473,591	525,040	689,979	2,217,036
Financial liabilities						
Customer deposits	278,830	92,408	69,756	298,586	240,869	980,449
Derivative financial liabilities						-
Other Liabilities	37,749	75,498	-	113,248	150,997	377,492
Debt issued and other borrowed funds	29,740	-	169,582	228,816	40,275	468,413
Total liabilities	346,319	167,907	239,338	640,650	432,141	1,826,355
Net financial assets and liabilities	9,700	4,501	234,252	(115,610)	257,838	390,682

198

ator	aro	expected	to	change
ales	are	expected	ιΟ	change.



Risk Management Report

31 December 2020	Less than 3 months	3-6 months	6-12 months	1-5 years	More than 5 years	Total rate sensitive
Financial assets	N'million	N'million	N'million	N'million	N'million	N'million
Restricted balances with central bank	-	-	-	-	-	-
Cash and Cash equivalents	57,966	-	-	-	-	57,966
Loans and advances to customers	145,560	150,339	104,499	466,939	458,769	1,326,106
Investment securities						-
- Financial assets at FVTPL	9,057	1,597	5,970	174	30,320	47,118
- Debt instruments at FVOCI	127,787	2,997	58,688	11,933	64,575	265,980
- Debt instruments at amortised cost	29,660	-	32,690	10,789	64,665	137,804
Total assets	370,030	154,933	201,847	489,835	618,329	1,834,974
Financial liabilities						
Customer deposits	372,026	141,005	67,300	320,175	314,282	1,214,788
Other liabilities	87,503	3,178	13,289	3,559	200,568	308,097
Debts issued and other borrowed funds	26,442	-	5,231	209,804	19,494	260,971
Total liabilities	485,971	144,183	85,820	533,538	534,344	1,783,856
Net financial assets/ (liabilities)	(115,941)	10,750	116,027	(43,703)	83,985	51,118

(b) Interest Rate Sensitivity Analysis On Variable Rates Instruments On Profit And Equity

31 December 2021						
Asset with variable interest rate	Increase/ Decrease in bp	Amount	Effect of increase by 200bp on profit	Effect of decrease by 200bp on profit	Effect of decrease by 200bp on equity	Effect of decrease by 200bp on equity
		N'million	N'million	N'million	N'million	N'million
Loans and advances to customers	+200/-200bp	301,469	6,029	(6,029)	6,029	(6,029)
Investments:						
Debts issued and other borrowed funds	+200/-200bp	68,875	(1,377)	1,377	(1,377)	1,377

31 December 2020						
Asset with variable interest rate	Increase/ Decrease in bp	Amount	Effect of increase by 200bp on profit	Effect of decrease by 200bp on profit	Effect of decrease by 200bp on equity	Effect of decrease by 200bp on equity
		N'million	N'million	N'million	N'million	N'million
Loans and advances to customers	+200/-200bp	269,683	5,394	(5,394)	5,394	(5,394)
Investments:						
Debts issued and other borrowed funds	+200/-200bp	99,055	(1,981)	1,981	(1,981)	1,981

(c) Interest Rate Sensitivity Analysis On Fixed Rates Instruments On Profit And Equity

31 December 2021						
Asset with fixed interest rate	Increase/ Decrease in bp	Amount	Effect of increase by 200bp on profit	Effect of decrease by 200bp on profit	Effect of increase by 200bp on Equity	Effect of decrease by 200bp on Equity
		N'million	N'million	N'million	N'million	N'million
Investments:						
Financial assets measured at FVTPL	+200/-200bp	5,207	104	(104)	104	(104)
Debt instruments at FVOCI*	+200/-200bp	100,009	-	-	2,000	(2,000)
31 December 2020						
Asset with fixed interest rate	Increase/ Decrease in bp	Amount	Effect of increase by 200bp on profit	Effect of decrease by 200bp on profit	Effect of increase by 200bp on Equity	Effect of decrease by 200bp on Equity
		N'million	N'million	N'million	N'million	N'million
Investments:						
Financial assets measured at FVTPL	+200/-200bp	47,118	942	(942)	942	(942)
Debt instruments at FVOCI*	+200/-200bp	265,980	-	-	5,320	(5,320)

*Changes in the value of debt instruments at FVOCI will impact other comprehensive income (OCI) rather than profit.

3.4.4 Equity Price Risk

Equity price risk is the risk that the fair value of equities decreases as a result of changes in the level of equity indices and individual stocks. A 48 percent increase in the value of the Bank's equity investment at FVOCI at 31 December 2021 would have increased equity by N8,523 billion (December 2020: N1.77 million). An equivalent decrease would have resulted in an equivalent but opposite impact.

200

201

_

3.5 Fair Value Of Financial Assets And Liabilities

	31 Decen	nber 2021	31 December 2020		
Financial assets	Carrying value	Fair value	Carrying value	Fair value	
	N'million	N'million	N'million	N'million	
Cash and balances with Central Bank	771,573	771,573	654,706	654,706	
Cash	42,755	42,755	44,751	44,751	
Balances with central bank other than mandatory reserve deposits	42,720	42,720	69,826	69,826	
Mandatory reserve deposits with central banks	686,097	686,097	540,129	540,129	
Due from banks	133,777	134,302	213,916	214,808	
- Current balances with foreign banks	121,821	122,301	163,009	163,009	
- Placements with other banks and discount houses	11,957	12,000	50,907	51,799	
Loans and advances to customers	1,658,412	1,732,543	1,326,106	1,358,624	
- Term loans	1,450,370	1,498,996	1,156,575	1,176,556	
- Advances under finance lease	31,218	33,872	31,701	33,169	
- Other loans	176,824	199,675	137,830	148,899	
Derivative financial assets	49,574	49,574	7,072	7,072	
Fair Value Through Profit and Loss	5,207	5,207	47,118	47,118	
- Treasury bills	4,855	4,855	16,729	16,729	
- Federal Government bonds	352	352	30,389	30,389	
- Placement	-	-	-	-	
Debt instruments at FVOCI	100,009	100,009	265,980	265,980	
- Treasury bills	75,084	75,084	192,565	192,565	
- Federal Government bonds	17,473	17,473	66,938	66,938	
- State Government bonds	4,127	4,127	6,477	6,477	
- Corporate Bonds	3,324	3,324	-	-	
Equity instruments measured at FVOCI	26,207	26,207	17,685	17,685	
Debt instruments at amortised	441,452	442,277	137,804	154,907	
- Treasury bills	249,966	250,502	54,738	55,220	
- Federal Government bonds	186,451	186,673	82,714	99,334	
- State Government bonds	-		352	353	
- Corporate Bonds	5,035	5,102	-	-	
Financial liabilities					
Deposit from customers	897,598	897,598	671,094	679,094	
Term	503,276	503,276	384,342	388,292	
Domiciliary	394,322	394,322	286,752	290,802	
Derivative financial liabilities	425	425	1,143	1,143	
Debts issued and other borrowed funds	468,413	468,413	260,971	264,521	

(a) Financial Instruments Measured At Fair Value

IFRS 13 specifies a hierarchy of valuation techniques based on whether the inputs to those valuation techniques are observable or unobservable. Observable input reflect market data obtained from independent sources; unobservable inputs reflect the Bank's market assumptions. These two types of inputs have created the following fair value hierarchy:

Level 1: Quoted prices (unadjusted) in active markets for identical assets or liabilities.

Level 2: Inputs other than quoted prices included within Level 1 that are observable for the asset or liability, either directly (i.e. as prices) or indirectly (i.e. derived from prices)

Level 3: Inputs for the asset or liability that are not based on observable market data (unobservable inputs)

This hierarchy requires the use of observable market data when available. The Bank considers relevant and observable market prices in its valuations where possible.

31 December 2021	Level 1	Level 2	Level 3	Total
Financial assets	N'million	N'million	N'million	N'million
Assets measured at fair value				
Financial assets at FVTPL				
- Federal Government bonds			-	-
- State Government bonds		352		352
- Treasury bills			-	-
- Placement	-	4,855	-	4,855
Debt instruments measured at FVOCI				-
- Treasury bills	-	75,084	-	75,084
- Federal Government bonds	-	17,473	-	17,473
- State Government bonds	-	4,127	-	4,127
- Corporate Bonds	-	3,324		3,324
Equity instruments measured at FVOCI	3,164	23,043	-	26,207
Assets for which fair value are disclosed				
Loans and Advances	-	-	-	-
- Term loans	-	-	1,498,996	1,498,996
- Advances under finance lease	-	-	33,872	33,872
- Other loans and overdrafts	-	-	199,675	199,675
Derivative assets	-	49,574	-	-
Debt instruments at amortised cost				-
- Treasury bills		250,502	-	250,502
- Federal Government bonds		186,673	-	186,673
- State Government bonds	-	-	-	-
- Corporate Bonds	-	5,102	-	5,102
Financial liabilities at FVTPL	N'million	N'million	N'million	N'million
Derivative financial liabilities	-	425	-	425
Financial liabilities for which fair values are disclosed				
Financial liabilities carried at amortised cost				
Debt issued and other borrowed funds	-	-	468,413	468,413
Deposits from customers			897,598	897,598

202



Risk Management Report

31 December 2020	Level 1	Level 2	Level 3	Total
Financial assets	N'million	N'million	N'million	N'million
Financial Assets measured at fair value				
Financial assets at FVTPL				
Held for trading				
- Federal Government bonds	-	30,389	-	30,389
- State Government bonds		-		
- Treasury bills	-	16,729	-	16,729
- Placement	-	-	-	-
Debt instruments measured at FVOCI				
- Treasury bills	-	192,565	-	192,565
- Federal Government bonds	-	66,938	-	66,938
- State Government bonds	-	-	-	-
- Corporate bonds	-	6,477	-	6,477
Derivative financial assets	-	7,072	-	7,072
Equity instruments measured at FVOCI	2,520	15,165	-	17,685
Financial assets carried at amortised cost				
Loans and advances	-	-		-
- Term loans	-	-	1,176,556	1,176,556
- Advances under finance lease	-	-	33,169	33,169
- Other loans	-	-	148,899	148,899
Debt instruments at amortised cost				
- Treasury bills	-	55,220	-	55,220
- Federal Government bonds	-	99,334	-	99,334
- State Government bonds	-	353	-	353
- Corporate bonds	-	-	-	-
Financial liabilities at FVTPL	N'million	N'million	N'million	N'million
Derivative financial liabilities	-	1,143	-	1,143
Financial liabilities for which fair values are disclosed				
Financial liabilities carried at amortised cost				
Debt issued and other borrowed funds	-	-	264,521	264,521
Deposits from customers			679,094	679,094

fidelitybank.ng

(c) Fair Valuation Methods And Assumptions

(i) Cash and balances with Central Bank of Nigeria

Cash and balances with central bank represent cash held with central banks. The fair value of cash jurisdictions in which the Bank operates. The fair value of these balances approximates their carrying amounts.

(ii) Due From Other Banks

Due from other banks represents balances with local and correspondence banks, interbank placements and items in the course of collection. The fair value of the current account balances, floating placements and overnight deposits approximates their carrying amounts.

(iii) Derivatives

The Bank uses widely recognized valuation models for determining the fair value of common and simple financial instruments, such as interest rate and currency swaps that use only observable market data and require little judgement and estimation. Observable prices or model inputs are usually available in the market for listed debt and equity securities, exchange-traded derivatives and simple OTC derivatives such as interest rate swaps. Availability of observable market prices and model inputs reduces the need for management judgement and estimation and also reduces the uncertainty associated with determining fair values. Availability of observable markets and is prone to changes based on specific events and general conditions in the financial markets.

(iv) Treasury Bills And Bonds

Treasury bills represent short term instruments issued by the Central banks of the jurisdiction where the Bank operates. The fair value of treasury bills are derived from the quoted yields, while the fair value of bonds are determined with reference to quoted prices in active markets for identical assets. For certain securities market prices cannot be readily obtained especially for illiquid Federal Government Bonds, State Government and Corporate Bonds. The positions were marked-to-model at 31 December, 2021 and 31 December 2020 based on yields for identical assets. Fair value is determined using discounted cash flow model.

(v) Equity Securities

The fair value of unquoted equity securities are determined based on the level of information available. The investment in unquoted entities is carried at fair value. They are measured at fair value using price multiples, except for the investment in Central Securities Clearing System (CSCS) quoted on NASD.

(vi) Loans And Advances to Customers

Loans and advances are carried at amortised cost net of allowance for impairment. The estimated fair value of loans and advances represents the discounted amount of estimated future cash flows expected to be received. Expected cash flows are discounted at current market rates to determine fair value.

(vii) Overdraft

The management assessed that the fair value of Overdrafts approximate their carrying amounts largely due to the short-term maturities of these instruments.

204



Risk Management Report

(viii) Other Assets

Other assets represent monetary assets which usually has a short recycle period and as such the fair values of these balances approximate their carrying amount.

(ix) Deposits From Banks and Due to Customers

The estimated fair value of deposits with no stated maturity, which includes non-interest bearing deposits, is the amount repayable on demand. The estimated fair values-of-fixed interest-bearing deposits and borrowings are determined using a discounted cash flow model based on a current yield curve appropriate for the remaining term to maturity.

(x) Other Liabilities

Other liabilities represent monetary assets which usually has a short recycle period and as such the fair values of these balances approximate their carrying amount.

(xi) Debt issued and Other Borrowed Funds

The fair value of the Bank's Eurobond issued is derived from quoted market prices in active markets and the fair value of interest-bearing borrowings are determined by using the DCF method using discount rate that reflects the issuer's borrowing rate as at the end of the reporting period. The fair value is determined by using discounted cashflow method.

3.6 Operational Risk Management

Operational risk is the potential for loss arising from inadequate or failed internal processes, people and systems or from external events. This definition includes legal and regulatory risk, but excludes strategic and reputational risk.

The scope of operational risk management in the Bank covers risk exposures that may lead to unavailability of service, information deficiency, financial loss, increased costs, loss of professional reputation, failure to keep or increase market share, risks which result in the imposition of sanctions on the Bank by regulators or legal proceedings against the Bank by third parties.

The Covid-19 situation has driven the Bank to put additional focus on several operational risk aspects, such as:

- Business continuity plans to support our employees, customers and overall businesses.
- Potential increase of cyber risk due to new conditions in business management and remote working. Our cyber security programme continued to be improved by strengthening detection, response and protection mechanisms.
- Increase in technological support in order to ensure adequate customer service and correct performance of our services, especially in online banking and call centres.

Organizational Set-Up

Operational Risk Management is an independent risk management function within Fidelity Bank. The Operational Risk & Service Measurements Committee is the main decision-making committee for all operational risk management matters and approves the Bank's standards for identification, measurement, assessment, reporting and monitoring of operational risk. Operational Risk Management is responsible for defining the operational risk framework and related policies while the responsibility for implementing the framework day to-day operational risk management lies with the Bank's business and support units. Based on this business partnership model the Bank ensures close monitoring and high awareness of operational risk.

Operational Risk Framework

As is common with all businesses, operational risk is inherent in all operations and activities of the Bank. We therefore carefully manage operational risk based on a consistent framework that enables us to determine the Bank's operational risk profile in comparison to the Bank's risk appetite and to define risk mitigating measures and priorities. We apply a number of techniques to efficiently manage operational risk in the Bank's business, for example: as part of the Bank's strategy for making enterprise risk management the Bank's discriminating competence, the Bank has redefined business requirements across all networks and branches using the following tools:

Loss Data Collection

The Bank implements an event driven Loss Data Collection (LDC) system designed to facilitate collection of internal loss data triggered at the occurrence of a loss event anywhere within the divisions of the Bank. The LDC system captures data elements, which discriminate between boundary events related to credit, market and operational risk.

The system facilitates collection of loss data arising from actual losses, potential losses and near misses. Work-flow capabilities built within the Bank's predefined Event Escalation Matrix enable risk incidents to be reported to designated Event Identifiers, Event Managers, Event Approvers and Action Owners that manage each risk incident from point of occurrence to closure.

Risk and Control Self Assessments (RCSA)

The Bank implements a quantitative methodology for the Bank's Risk and Control Self Assessments, which supports collection of quantitative frequency and severity estimates. Facilitated top-down RCSA workshops are used by the bank to identify key risks and related controls at business unit levels. During these workshops business experts and senior management identify and discuss key risks, controls and required remedial actions for each respective business unit and the results captured within the operational risk database for action tracking.

Key Risk Indicators (KRIs)

The Bank measures quantifiable risk statistics or metrics that provide warning signals of risk hotspots in the Bank's entity. The Bank has established key risk indicators with tolerance limits for core operational groups of the Bank. The Bank's KPI database integrates with the Loss Data Collection and Risk & Control Self Assessment models and systems to provide red flags that typically inform initiatives for risk response actions in the Bank.

Business Continuity Management (BCM)

The Bank recognises that adverse incidences such as technology failure, natural and man-made disasters could occur and may affect the Bank's critical resources leading to significant business disruption. To manage this risk, our BCM plans assists in building resilience for effective response to catastrophic events. In broad categories, the plans which are tested periodically, cover disaster recovery, business resumption, contingency planning and crisis management.



4 Capital Management

The Bank's objectives when managing capital, which is a broader concept than the 'equity' on the face of statement of financial position, are:

- (a) To comply with the capital requirements set by regulators of the banking markets where the entities within the Bank operate;
- (b) To safeguard the Bank's ability to continue as a going concern so that it can continue to provide returns for Shareholders and benefits for other stakeholders; and
- (c) To maintain a strong capital base to support the development of its business.

Capital adequacy and the use of regulatory capital are monitored daily by the Bank's management, employing techniques based on the guidelines developed by the Central Bank of Nigeria (CBN), for supervisory purposes. The required information is filed with the CBN on a monthly basis.

The CBN requires each bank to: (a) hold the minimum level of the regulatory capital of N25 billion and (b) maintain a ratio of total regulatory capital to the risk-weighted asset at or above the minimum of 15% for an internationally licensed Bank.

In 2016, the Central Bank of Nigeria issued circular BSD/DIR/CIR/GEN/LAB/06/03 to all Bank's and discount houses on the implementation of Basel II/III issued 10 December 2013 and guidance notes to the regulatory capital measurement and management for the Nigerian Banking System for the implementation of Basel II/III in Nigeria. The capital adequacy ratio for the year ended 31 December 2021 and the comparative period 31 December 2020 is in line with the new circular. The computations are consistent with the requirements of Pillar I of Basel II Accord (Internal Convergence of capital measurement and Capital Standards. Although the guidelines comply with the requirement of the Basel II accord, certain sections were adjusted to reflect the peculiarities of the Nigerian environment.

The Bank's regulatory capital as managed by its Financial Control and Treasury Units is made up of Tier 1 and Tier 2 capital as follows:

Tier 1 Capital: This includes only permanent Shareholders' equity (issued and fully paid ordinary shares/common stock and perpetual non-cumulative preference shares) and disclosed reserves (created or increased by appropriations of retained earnings or other surpluses). There is no limit on the inclusion of Tier 1 capital for the purpose of calculating regulatory capital.

Tier 2 Capital: This includes revaluation reserves, general provisions/general loan loss reserves, Hybrid (debt/equity), capital instruments and subordinated debt. Tier 2 capital is limited to a maximum of 33.3% of the total of Tier 1 capital.

The CBN excluded the following reserves in the computation of total qualifying capital:

- 1. The Regulatory Risk Reserve created pursuant to Section 12.4 (a) of the Prudential Guidelines which was effective on 1 July 2010 is excluded from regulatory capital for the purposes of capital adequacy assessment;
- 2. Collective impairment on loans and receivables and other financial assets no longer forms part of Tier 2 capital; and
- 3. Other Comprehensive Income (OCI) Reserves is recognized as part of Tier 2 capital subject to the limits on the Calculation of Regulatory Capital.

The table below summarises the composition of regulatory capital and the ratios of the Bank as at 31 December 2021 and as at 31 December 2020. During those two periods, the Bank as an entity complied with all of the externally imposed capital requirements to which it is subject to.

Tier 1 capital

Share capital

Share premium

Retained earnings

Statutory reserve

Small scale investment reserve

Tier 1 Deductions - Intangible Assets

Total qualifying Tier 1 capital

Regulatory adjustment

Adjusted qualifying Tier 1 capital

Tier 2 capital

Local Bond Issue (Discounted at 60%)

Fair value reserve

Total Tier 2 capital

Qualifying Tier 2 Capital restricted to lower of

Total Tier 1 & Tier 2 Capital Risk-weighted assets:

Credit Risk Weighted Assets Market Risk Weighted Assets Operational Risk Weighted Assets

Total risk-weighted assets

Capital Adequacy Ratio (CAR)

Minimum Capital Adequacy Ratio

	31 December 2021	31 December 2020
	N'million	N'million
	14,481	14,481
	101,272	101,272
	88,792	66,700
	44,343	39,006
	7,873	6,094
	(3,968)	(3,283)
	252,792	224,270
	(21,075)	(20,195)
	231,717	204,075
	40,275	-
	34,644	39,615
	74,919	39,615
of Tier 2 and	d 33.33% of Tier	[•] 1 Capital
	306,636	243,690
	1,230,370	1,048,332
	86,351	87,624
	210,001	204,255
	1,526,722	1,340,211
	20.08%	18.18%
	15%	15%



Segment Report

5. Segment Analysis

Following the management approach of IFRS 8, operating segments are reported in accordance with the internal reports provided to the Bank's Executive Committee (the chief operating decision maker). In 2021, Management prepared its financial records in accordance with International Financial Reporting Standards issued by the International Accounting Standards Board. This segment is what the Bank's Executive Committee reviews in assessing performance, allocating resources and making investment decisions.

Transactions between the business segments are on normal commercial terms and conditions.

Segment Result of Operations

The segment information provided to the Executive Committee for the reportable segments for the period ended 31 December 2021 is as follows:

	Retail banking	Corporate banking	Investment banking	Combined
	N 'millions	N 'millions	N 'millions	N 'millions
At 31 December 2021				
Revenue derived from external customers	112,161	80,921	57,691	250,774
Revenues from other segments	-	-	-	-
Total	112,161	80,921	57,691	250,774
Interest income	91,733	71,185	40,647	203,564
Interest expense	(51,984)	(35,441)	(21,262)	(108,687)
Profit before tax	(1,456)	11,084	5,152	38,066
Income tax expense	(1,472)	(693)	(322)	(2,487)
Profit for the year ended 31 December 2021	20,373	10,391	4,830	35,579
Total segment assets	1,889,731	847,565	552,184	3,289,479
Total segment liabilities	1,929,364	752,403	309,927	2,991,710
Other segment information				
Depreciation/Amortization	(4,541)	(1,687)	(946)	(7,174)

The segment information provided to the Executive Committee for the reportable segments for the period ended 31 December 2020 is as follows::

	Retail banking
	N 'millions
At 31 December 2020	
Revenue derived from external customers	91,113
Revenues from other segments	-
Total	91,113
Interest income	72,625
Interest expense	(33,762)
Profit before tax	17,572
Income tax expense	(866)
Profit for the year ended 31 December 2020	16,706
Total segment assets	1,565,671
Total segment liabilities	1,593,656
Other segment information	
Depreciation/ Amortization	(4,123)

No revenue from transactions with a single external customer or counterparty amounted to 10% or more of the Bank's total revenue in the period ended 31 December 2021 and 31 December 2020. The cashflow information for the reporting segment is not provided to the chief operating decision maker.

6. Interest And similar Income

	31 December 2021	31 December 2020
	N'million	N'million
Loans and advances to customers	159,370	126,296
Advances under finance lease.	5,125	4,180
Treasury bills and other investment securities:		
-Fair value through other comprehensive income	4,712	19,577
-Amortised cost	17,453	13,046
Placements and short term funds	123	5,452
	186,783	168,551

Interest and similar income represents interest income on financial assets measured at amortised cost and Fair value through other comprehensive income. Interest income accrued on impaired financial assets amount to N 3,186 million (31 December 2020: N3,020 million) in the financial Statement.

Corporate banking	Investment banking	Combined
N 'millions	N 'millions	N 'millions
70,767	44,324	206,204
-	-	-
70,767	44,324	206,204
67,004	37,124	176,753
(26,254)	(12,614)	(72,630)
6,354	4,128	28,054
(331)	(207)	(1,404)
6,023	3,921	26,650
657,436	535,068	2,758,175
592,067	298,919	2,484,642
(1,279)	(805)	(6,207)

Segment Report

7. Interest Expense caculated using the effective interest rate method

	31 December 2021	31 December 2020
	N'million	N'million
Term deposits	67,135	34,113
Debts issued and other borrowed funds	32,340	25,719
Savings deposits	4,007	7,635
Current accounts	3,835	3,475
Inter-bank takings	8	647
Intervention loan	1,363	1,041
	108,687	72,630

Total interest expense is calculated using the effective interest rate method as reported above and does not include interest expense on financial liabilities carried at fair value through profit or loss.

8. Credit loss expense:

The table below shows the ECL charges on financial instruments for the year 31 December 2021 recorded in profit or loss:

	Stage 1 Individual	Stage 1 Collective	Stage 2 Individual	Stage 2 Collective	Stage 3	POCI	Total
31 Dec 2021	N'million	N'million	N'million	N'million	N'million	N'million	N'million
Balances with Central Bank of Nigeria	-	-	-	-	-	-	-
Due from banks	-	-368	-	-	-	-	(368)
Loans and advances to customers	-	8,792	-	5,671	(7,850)	-	6,613
Debt instruments measured at FVOCI	-	-617	-	-	-	-	(617)
Debt instruments measured at amortised costs	-	461					461
Financial guarantees	-	352	-	-	-	-	352
Letters of credit	-	520	-	-	-	-	520
	-	9,141	-	5,671	(7,850)	-	6,961
Other assets (Note 28)	-	73	-	-	-	-	73
	-	9,213	-	5,671	(7,850)	-	7,034

The table below shows the ECL charges on financial instruments for the year 31 December 2020 recorded in profit or loss:

	Stage 1 Individual	Stage 1 Collective	Stage 2 Individual	Stage 2 Collective	Stage 3	POCI	Total
31 Dec 2020	N'million	N'million	N'million	N'million	N'million	N'million	N'million
Balances with Central Bank of Nigeria	-	-	-			-	-
Due from banks	-	583	-			-	583
Loans and advances to customers	-	952		2,122	13,029		16,103
Debt instruments measured at FVOCI	-	2	-	-	-	-	2
Debt instruments measured at amortised costs	-	210	-	-	-	-	210
Financial guarantees	-	5	-	-	-	-	5
Letters of credit	-	307	-	-	-	-	307
	-	2,059	-	2,122	13,029	-	17,210
Other assets (Note 28)		(352)	-	-	-	-	(352)
	-	1,707	-	2,122	13,029	-	16,858



Notes To The Financial Statements

9. Net Fee and Commission Income

Fee and commission income is disaggregated below and includes a total fees in scope of IFRS 15, Revenues from Contracts with Customers:

	31 December 2021			
Segments	Retail Banking	Corporate Banking	Investment Banking	Total
	N'million	N'million	N'million	N'million
Fee and commission type:				
ATM charges	3,415	2,248	-	5,663
Accounts maintenance charge	2,147	1,727	273	4,148
Commission on travellers cheque and foreign bills	1,871	1,050	71	2,992
Commission on E-banking activities	1,835	701	418	2,954
Commission on Fidelity connect	1,655	243	107	2,005
Letters of credit commissions and fees	965	460	353	1,778
Commissions on off balance sheet transactions	907	586	305	1,797
Other fees and commissions	433	200	-	633
Commission and fees on banking services	359	224	14	597
Commission and fees on NXP	536	299	6	841
Collection fees	230	63	13	306
Telex fees	810	333	-	1,142
Cheque issue fees	83	35	-	119
Remittance fees	82	41	-	123
Total revenue from contracts with customers	15,327	8,211	1,561	25,099
Other non-contract fee income:				
Credit related fees	2,351	1,956	-	4,307
Total fees and commission income	17,678	10,167	1,561	29,406
Fee and commission expense	(4,945)	(2,984)	(695)	(8,624)
Net fee and commission income	12,733	7,183	866	20,782

The fees and commission income reported above excludes amount included in determining effective interest rates on financial assets that are not carried at fair value through profit or loss.

Fee and commission type:
ATM charges
Accounts maintenance charge
Commission on E-banking activities
Commission on travellers cheque and foreign bills
Commission on Fidelity Connect
Letters of credit commissions and fees
Other fees and commissions
Commission and fees on banking services
Commission and fees on NXP
Collection fees
Telex fees
Cheque issue fees
Commissions on off balance sheet transaction
Remittance fees
Total revenue from contracts with customers
Other non-contract fee income:
Credit related fees
Total fees and commission income
Fee and commission expense
Net fee and commission income

Segments

The fees and commission income reported above excludes amount included in determining effective interest rates on financial assets that are not carried at fair value through profit or loss.

214

31 December 2020						
Retail Banking	Corporate Banking	Investment Banking	Total			
N'million	N'million	N'million	N'million			
1,916	1,454	-	3,371			
1,652	935	213	2,800			
1,384	1,024	56	2,464			
1,082	259	446	1,787			
1,023	322	62	1,407			
539	214	320	1,073			
294	28	9	331			
362	157	-	519			
590	245	10	845			
270	28	6	304			
461	38	7	506			
65	27	-	92			
1,069	643	-	1,712			
64	21	-	85			
10,771	5,395	1,129	17,296			
1,402	1,155	-	2,557			
12,173	6,550	1,129	19,853			
(3,945)	(1,764)	(435)	(6,144)			
8,228	4,786	694	13,709			

215

10. Modification loss on financial asset

The table below shows the modification charge on financial instruments for the period 31 December 2021 recorded in profit or loss:

	31 December 2021	31 December 2020
	N'million	N'million
Modified Loan Assets (Carrying Amount)	4,663	-
Specific allowances for impairment	-	-
	4,663	-
Modification loss	1	-
	1	-

In line with IFRSs, Modification is carried out when the cash flows of the modified assets are substantially different from the contractual cash flows of the original financial assets. Based on this, A modification was carried out on a loan to a customer, the cash flows of the original financial assets were deemed to have expired and therefore derecognized and a new financial assets was recognized at fair value. The gross carrying amount of the loan before modification was N4.7 billion. The financial asset is not deemed credit impaired.

11. Other Operating Income

	31 December 2021	31 December 2020
	N'million	N'million
Net foreign exchange gains	11,562	8,189
Dividend income	817	855
Profit on disposal of property, plant and equipment	69	(51)
Profit on disposal of unquoted securities	-	-
Profit on disposal of unquoted securities	5,214	495
Other income*	141	110
	17,803	9,598

- **11a.** Dividend income represent dividend received from the Bank's investment in equity instruments held for strategic purposes and for which the Bank has elected to present the fair value and loss in other comprehensive income. See note 2.4.2.b.
- 11b. Net foreign exchange gain represent unrealised gains from the revaluation of foreign currency-denominated assets and liabilities held in the non-trading books.
- 11c. Loan recoveries represents amount recovered for previously written-off facilities. The amount is recognised on a cash basis only.

12. Net gains/(losses) from financial assets at fair value through profit or loss

	31 December 2021	31 December 2020
	N'million	N'million
Net (losses)/gains arising from:		
- Bonds	(3,840)	1,010
- Treasury bills	(765)	344
- Placements	-	-
- Derivatives	(299)	(239)
	(4,904)	1,115
2.1 Interest income on financial assets measured at FVTPL	16,781	8,202

12.1 Interest income on financial assets measured at FVIPL

Other interest income on financial assets measured at FVTPL are not calculated using the effective interest rate method and have been presented separately in the statement of profit or loss and other comprehensive income.

13. Personnel Expenses

	31 December 2021	31 December 2020
	N'million	N'million
Wages and salaries	21,995	22,118
End of the year bonus (see note 32)	1,014	2,792
Pension contribution	461	457
	23,470	25,367

14. Depreciation and Amortisation

Property, plant and equipment (Note 25) Computer software (Note 27)

Depreciation of right-of-use assets (Note 26)

	31 December 2021	31 December 2020
	N'million	N'million
	3,283	3,187
	3,216	2,347
)	675	673
	7,174	6,207

^cidelitybank.ng



15. Other Operating Expenses

	31 December 2021	31 December 2020
	N'million	N'million
Marketing, communication & entertainment	5,824	9,594
Banking sector resolution cost	15,348	11,866
Outsourced cost	5,094	4,705
Deposit insurance premium	7,393	5,533
Repairs and maintenance	3,604	2,786
Other expenses	2,409	4,782
Computer expenses	1,136	3,477
Security expenses	1,568	1,378
Rent and rates	320	203
Cash movement expenses	948	681
Training expenses	502	200
Travelling and accommodation	897	964
Consultancy expenses	1,025	587
Corporate finance expenses	1,202	1,099
Legal expenses	399	372
Electricity	585	454
Office expenses	334	656
Directors' emoluments	654	789
Insurance expenses	553	453
Stationery expenses	415	281
Bank charges	777	273
Auditors' remuneration	195	200
Donations	1,377	536
Telephone expenses	107	100
Postage and courier expenses	147	90
	52,814	52,059

- 15a. Banking sector resolution cost represents AMCON levy, which is applicable on total balance sheet size of the Bank. The current applicable rate in Nigeria based on AMCON Act of 2021 is 0.5% of total assets (inclusive of off-balance sheet).
- 15b. The Bank paid external auditors' professional fees for the provision of non-audit services. The total amount of non-audit services provided to the external auditors during the year was N76.78 million. These non-audit services were for Competency and Capability Assessment (Competency Framework; Competency Catalogue; Critical Workforce Segmentation; Staff Competency Evaluation) (N66.43 million), Common Reporting Standard Reporting (N6.75 million), Corporate Tax Reporting (N6.60 million). These services in the Bank's opinion, did not impair the independence and objectivity of the external auditors as adequate safeguards were put in place. These engagements predates the engagement of Deloitte as the Bank's External Auditors.
- 15c. The bank paid a total of N228.79 million as contribution to the Industrial Training Fund.

16. Taxation

(a)	Income	tax	expense
$\langle \sim \rangle$			0/10/01/00

(a) Income tax expense	31 Dec 2021	31 Dec 2020
	N'million	N'million
Current taxes on income for the reporting year	625	514
Education tax	1,384	608
Police trust fund levy	2	1
National Agency for science and engineering infrastructure 0.25%	95	-
Information technology levy	381	281
Capital gain tax	-	-
Current income tax expense	2,487	1,404
Deferred tax expense	-	-
	2,487	1,404
(b) Total income tax expense in profit or loss	31 Dec 2021	31 Dec 2020
	N'million	N'million
Profit before income tax expense	38,066	28,054
Income tax using the domestic corporation tax rate of 32.5% (Dec 2020 : 30%)	12,371	8,416
Non-deductible expenses	1,954	12,042
Tax exempt income	40,417	(13,342)
Utilization of previously unrecognised tax losses	(54,742)	(9,140)
Unrecognised deferred tax assets	-	2,024
Income Tax expense based on mimimum tax (note 16d)	625	514
Tertiary education tax (note 16g)	1,384	608
Capital gain tax	-	-
Police trust fund (note 16e)	2	1
National Agency for science and engineering infrastructure 0.25%	95	-
Information technology levy (note 16f)	381	281
	2,487	1,404

The effective income tax rate is 6.5% for 31 December 2021 (2020: 5%)

(c) The movement in the current income tax pa

At 1 January
Income tax paid
WHT recovered
Current income tax expense
At 31 December

ayable is as follows:	31 Dec 2021	31 Dec 2020
	N'million	N'million
	2,307	2,339
	(581)	(1,436)
	(314)	-
	2,487	1,404
	3,899	2,307



- (d) The income tax is based on minimum tax assessment in line with the Finance Act 2021 at 0.25% of Gross Earning Income as there is no taxable profit to charge tax. (2020: The basis of income tax is minimum tax assessment at 0.25% of Gross Earning Income in accordance with Finance Act 2020).
- (e) The Nigerian Police Trust Fund Act (PTFA) 2019, stipulates that operating business in Nigeria to contribute 0.005% of their net profit to Police Trust Fund. In line with the Act, the Bank has provided for Police Trust Fund at the specified rate and recognised it as part of income tax for the period.
- (f) The National Information Technology Agency Act (NITDA) 2007, stipulates that specified companies contribute 1% of their profit before tax to National Information Development Agency. In line with the Act, the Bank has provided for Information technology levy at the specified rate and recognised it as part of income tax for the period.
- (g) Tertiary Education Tax (TET) as amended by Finance Act 2021, stipulates that 2.5% of assessable profit of bank shall be contributed to funding of tertiary educational institutions in Nigeria. A specified rate has been provided as Tertiary Education Tax and recognised it as part of income tax for the period by the Bank.
- (h) National Agency for Science and Engineering Infrastructure Act (NASENI) stipulates that 0.25% of bank profit before tax should be contributed to funding the agency. The Bank has provided a specified rate for NASENI fund and recognised it as part of the income tax for the period.

17. Net Reclassification Adjustments for Realised Net Gains

The net reclassification adjustments for realised net gains from other comprehensive income to profit or loss are in respect of debt instruments measured at fair value through other comprehensive income which matured during the period. See Other Comprehensive Income.

18. Earnings Per Share (EPS)

Basic earnings per share is calculated by dividing the net profit attributable to equity holders of the Bank by the weighted average number of ordinary shares in issue during the period. The diluted earnings per share is the same as basic EPS because there are no potential ordinary shares outstanding during the reporting period.

	31 Dec 2021	31 Dec 2020
	N'million	N'million
Profit attributable to equity holders of the Bank	35,579	26,650
Weighted average number of ordinary shares in issue	28,963	28,963
Basic & diluted earnings per share (expressed in kobo per share)	123	92

(a). Basic and diluted earnings per share are the same, as the Bank has no potentially dilutive ordinary shares.

19. Cash and Cash equivalents

Cash

Balances with central bank other than mandatory

Due from banks

Total cash and cash equivalents

19.1 Due from Banks

Current accounts with foreign banks

Placements with other banks and discount houses

Sub-total

Less:Allowance for impairment losses

Cash and cash equivalents comprise balances with less than three months' maturity from the date of acquisition, including cash on hand, deposits held at call with other banks and other short-term highly liquid investments with original maturities of less than three months. See Note 44.

20. Restricted balances with central bank

Mandatory reserve deposits with central ban 20.1 below)

Special cash reserve (see note 20.2 below)

Carrying amount

- flows, these balances are excluded from the cash and cash equivalents.
- 20.2 Special cash reserve represents special Intervention funds held with Central Bank of Nigeria as a regulatory requirement.
- 20.3 Cash and Bank Balances was separated into Cash and Cash Equivalent and Balances with Central Bank to reflect best practice . See Note 44.

	31 Dec 2021	31 Dec 2020
	N'million	N'million
	42,755	44,751
reserve deposits	42,720	69,826
	133,777	213,916
	219,253	328,493

	31 Dec 2021	31 Dec 2020
	N'million	N'million
	122,301	163,009
S	12,000	51,799
	134,302	214,808
	(524)	(892)
	133,777	213,916

	31 Dec 2021	31 Dec 2020
	N'million	N'million
k (see note	506,504	432,741
	179,593	107,388
	686,097	540,129

20.1 Mandatory reserve deposits are not available for use in the Bank's day-to-day operations. It represents a percentage of the Customers' deposits and are non interest-bearing. The amount, which is based on qualified assets, is determined by the Central Bank of Nigeria from time to time. For the purpose of statement of cash

Notes To The Financial Statements

Impairment Allowance for Due From Banks

The table below shows the credit quality and the maximum exposure to credit risk based on the external credit rating system and year-end stage classification. The amounts presented are gross of impairment allowances. Details of the external rating system are explained in Note 3.2.2 and policies about whether ECL allowances are calculated on an individual or collective basis are set out in Note 3.2.1.

	31 Dece	mber 2021		
	Stage 1 Individual	Stage 2 Individual	Stage 3	Total
	N'million	N'million	N'million	N'million
External rating grade Performing				
High grade	87,451	-	-	87,451
Standard grade	36,865	-	-	36,865
Sub-standard grade	9,986	-	-	9,986
Past due but not impaired	-	-	-	-
Non-performing		-	-	-
Individually impaired	-	-	-	-
Total	134,302	-	-	134,302

	31 Dece	mber 2020		
	Stage 1 Individual	Stage 2 Individual	Stage 3	Total
	N'million	N'million	N'million	N'million
External rating grade				
Performing				
High grade	180,773	-	-	180,773
Standard grade	34,035	-	-	34,035
Sub-standard grade	-	-	-	-
Past due but not impaired	-	-	-	-
Non-performing		-	-	-
Individually impaired	-	-	-	-
Total	214,808	-	-	214,808

An analysis of changes in the gross carrying amount and the corresponding ECL allowances is, as follows:

31 Decen	nber 2021			
	Stage 1 Individual	Stage 2 Individual	Stage 3	Total
	N'million	N'million	N'million	N'million
Gross carrying amount as at 1 January 2021	214,808	-	-	214,808
New assets originated or purchased	13,383	-	-	13,383
Assets derecognised or repaid (excluding write offs)	(100,672)	-	-	(100,672)
Transfers to Stage 1	-	-	-	-
Transfers to Stage 2	-	-	-	-
Transfers to Stage 3	-	-	-	-
Changes to contractual cash flows due to modifications not resulting in derecognition				
Amounts written off	-	-	-	-
Accrued interest	-	-	-	-
Foreign exchange adjustments	6,782	-	-	6,782
At 31 December 2021	134,302	-	-	134,302
31 Decem	nber 2020			
	Stage 1 Individual	Stage 2 Individual	Stage 3	Total

Gross ca	arrying	amount	as at	1 Ja	nuary
2020					

New assets originated or purchased

Assets derecognised or repaid (excluding write offs)

Transfers to Stage 1

Transfers to Stage 2

Transfers to Stage 3

Changes to contractual cash flows due to modifications not resulting in derecognition

Amounts written off

Accrued interest

Foreign exchange adjustments

At 31 December 2020

222

Stage 1 Individual	Stage 2 Individual	Stage 3	Total
N'million	N'million	N'million	N'million
150,178	-	-	150,178
107,521	-	-	107,521
(48,325)	-	-	(48,325)
-	-	-	-
-	-	-	-
-	-	-	-
-	-	-	-
4,204	-	-	4,204
1,230	-	-	1,230
214,808	-	-	214,808



Notes To The Financial Statements

31 December 2021				
	Stage 1 Individual	Stage 2 Individual	Stage 3	Total
	N'million	N'million	N'million	N'million
ECL allowance as at 1 January 2021	892	-	-	892
New assets originated or purchased	45	-	-	45
Assets derecognised or repaid (excluding write offs)	(440)	-	-	(440)
Amounts written off	-	-	-	-
Foreign exchange adjustments	27	-	-	27
At 31 December 2021	524	-	-	524

31 Decem	ber 2020			
	Stage 1 Individual	Stage 2 Individual	Stage 3	Total
	N'million	N'million	N'million	N'million
ECL allowance as at 1 January 2020	309	-	-	309
New assets originated or purchased	601	-	-	601
Assets derecognised or repaid (excluding write offs)	(236)	-	-	(236)
Unwind of discount	120	-	-	120
Amounts written off	-	-	-	-
Foreign exchange adjustments	98	-	-	98
At 31 December 2020	892	-	-	892

Contractual amounts outstanding in relation to Due from banks that were still subject to enforcement activity, but otherwise had already been written off, were nil both at 31 December 2021 and at 31 December 2020.

22. Loans and Advances to Customers

	31 Dec, 2021	31 Dec, 2020
	N'million	N'million
Loans to corporate and other organisations	1,665,885	1,340,202
Loans to individuals	66,658	53,422
	1,732,543	1,393,624
Less: Allowance for ECL/impairment losses	(74,131)	(67,518)
	1,658,412	1,326,106

Loans to corporate entities and other org
Overdrafts
Term loans
Advance under finance lease

Less: Allowance for ECL/impairment losses

Loans to individuals
Overdrafts
Term loans
Advance under finance lease
Less: Allowance for ECL/impairment losses

Net loans and advances include

22.1 Impairment Allowance for Loans and Advances to Customers

22.1.1 Corporate and Other Organisations

The table below shows the credit rating of corporate obligors and the maximum exposure to credit risk based on the Bank's internal credit rating system and yearend stage classification. The amounts presented are gross of impairment allowances. Details of the Bank's internal grading system are explained in Note 3.2.2 and policies on whether ECL allowances are calculated on an individual or collective basis are set out in Note 3.2.1.

31 December 2021							
	Stage 1 Individual	Stage 2 Individual	Stage 3	POCI	Total		
	N'million	N'million	N'million	N'million	N'million		
Internal rating grade Performing							
High grade (AAA - A)	241,864	12,905	-	-	254,769		
Standard grade (BBB - B)	899,652	227,714	-	-	1,127,366		
Sub-standard grade (CCC - CC)	162,311	77,791	-	-	240,101		
Past due but not impaired (C)	-	-	-	-	-		
Non-performing:							
Individually impaired	-	-	43,648	-	43,648		
Total	1,303,827	318,410	43,648	-	1,665,885		



	31 Dec, 2021	31 Dec, 2020
isations	N'million	N'million
	187,122	155,042
	1,447,686	1,152,910
	31,077	32,250
	1,665,885	1,340,202
	(68,210)	(66,943)
	1,597,675	1,273,259
	31 Dec, 2021	31 Dec, 2020
	51 Dec, 2021	51 Dec, 2020
	N'million	N'million
-		
_	N'million	N'million
	N'million 12,553	N'million 6,856
	N'million 12,553 51,310	N'million 6,856 43,647
	N'million 12,553 51,310 2,795	N'million 6,856 43,647 2,919
	N'million 12,553 51,310 2,795 66,658	N'million 6,856 43,647 2,919 53,422
	N'million 12,553 51,310 2,795 66,658 (5,921)	N'million 6,856 43,647 2,919 53,422 (575)



Notes To The Financial Statements

31 December 2020								
	Stage 1 Individual	Stage 2 Individual	Stage 3	ΡΟϹΙ	Total			
	N'million	N'million	N'million	N'million	N'million			
Internal rating grade Performing								
High grade (AAA - A)	195,080	-	-	-	195,080			
Standard grade (BBB - B)	707,793	157,805	-	-	865,598			
Sub-standard grade (CCC - CC)	124,870	105,240	-	-	230,110			
Past due but not impaired (C)	-	-	-	-	-			
Non- performing:				-				
Individually impaired	-	-	49,414	-	49,414			
Total	1,027,743	263,045	49,414	-	1,340,202			

An analysis of changes in the gross carrying amount and the corresponding ECL allowances in relation to Corporate lending is, as follows:

	31 Decemb	oer 2021			
	Stage 1 Individual	Stage 2 Individual	Stage 3	POCI	Total
	N'million	N'million	N'million	N'million	N'million
Gross carrying amount as at 1 January 2021	1,027,743	263,045	49,414	-	1,340,202
New assets originated or purchased	678,194	-	-	-	678,194
Assets derecognised or repaid (excluding write offs)	(419,956)	(27,554)	(10,534)	-	(458,045)
Transfers to Stage 1	28,870	(26,252)	(2,619)	-	-
Transfers to Stage 2	(7,200)	7,215	(15)	-	-
Transfers to Stage 3	(51,645)	69,999	(18,354)	-	-
Changes to contractual cash flows due to modifications not resulting in derecognition	-	-	-	-	-
Accrued interest	39,777	29,802	24,516	-	94,095
Foreign exchange adjustments	8,044	2,155	1,240	-	11,440
At 31 December 2021	1,303,827	318,410	43,648	-	1,665,885

	31 December 2020							
	Stage 1 Individual	Stage 2 Individual	Stage 3	POCI	Total			
	N'million	N'million	N'million	N'million	N'million			
Gross carrying amount as at 1 January 2020	832,431	256,575	35,994	-	1,125,000			
New assets originated or purchased	355,211	-	-	-	355,211			
Assets derecognised or repaid (excluding write offs)	(161,772)	(25,417)	(3,314)	-	(190,503)			
Transfers to Stage 1	4,565	(4,565)	-	-	-			
Transfers to Stage 2	(18,841)	18,841	-	-	-			
Transfers to Stage 3	(15,260)	(366)	15,626	-	-			
Changes to contractual cash flows due to modifications not resulting in derecognition	-	-	-	-	-			
Accrued interest	28,361	16,198	14,719	-	59,278			
Foreign exchange adjustments	3,048	1,779	235	-	5,062			
At 31 December 2020	1,027,743	263,045	63,260	-	1,354,048			

	31 Decem	oer 2021			
	Stage 1 Collectively	Stage 2 Collectively	Stage 3	POCI	Total
	N'million	N'million	N'million	N'million	N'millior
ECL allowance as at 1 January 2020 under IFRS 9	9,605	21,300	36,038	-	66,943
New assets originated or purchased	5,100	-	-	-	5,100
Assets derecognised or repaid (excluding write offs)	(5,078)	(1,560)	(6,134)	-	(12,771)
Transfers to Stage 1	1,192	(0)	(1,192)	-	-
Transfers to Stage 2	(16)	15	-	-	-0.56
Transfers to Stage 3	(2,432)	-	2,432	-	-
Impact on period end ECL of exposures transferred between stages during the period	8,270	6,290	(6,318)	-	8,242
Changes to contractual cash flows due to modifications not resulting in derecognition	-	-	-	-	-
Changes to models and inputs used for ECL calculations	-	-	-	-	-
Amounts written off	-	-	-	-	-
Foreign exchange adjustments	79	618	-	-	697
At 31 December 2021	16,720	26,663	24,826	-	68,210

226

Notes To The Financial Statements

31 December 2020							
	Stage 1 Collectively	Stage 2 Collectively	Stage 3	POCI	Total		
	N'million	N'million	N'million	N'million	N'million		
ECL allowance as at 1 January 2020 under IFRS 9	5,654	19,188	22,951	-	47,793		
New assets originated or purchased	4,876	-	-	-	4,876		
Assets derecognised or repaid (excluding write offs)	(2,940)	(2,244)	(1,710)	-	(6,894)		
Transfers to Stage 1	845	(845)	-	-	-		
Transfers to Stage 2	(2,795)	2,795	-	-	-		
Transfers to Stage 3	(2,445)	(45)	2,490	-	-		
Impact on year end ECL of exposures transferred between stages during the year	6,120	2,254	26,137	-	34,511		
Changes to contractual cash flows due to modifications not resulting in derecognition	-	-	-	-	-		
Changes to models and inputs used for ECL calculations	-	-	-	-	-		
Amount written off	-	-	(13,846)	-	(13,846)		
Foreign exchange adjustments	290	197	16	-	503		
At 31 December 2020	9,605	21,300	36,038	-	66,943		

The contractual amount outstanding on loans that have been written off, but were still subject to enforcement activity was nil at 31 December 2021 (31 December 2020: nil). The decrease in ECLs of the portfolio was driven by an increase in the gross size of the portfolio and movements between stages as a result of decreases in credit risk and an improvement in economic conditions. Further analysis of economic factors is outlined in Note 3.

22.1.2 Loans to Individuals

The table below shows the credit rating of loans to individuals and the maximum exposure to credit risk based on the Bank's internal credit rating system and yearend stage classification. The amounts presented are gross of impairment allowances. Details of the Bank's internal grading system are explained in Note 3.2.2 and policies on whether ECL allowances are calculated on an individual or collective basis are set out in Note 3.2.1.

31 December 2021									
	Stage 1 Collectively	Stage 2 Collectively	Stage 3	POCI	Total				
Internal rating grade performing	N'million	N'million	N'million	N'million	N'million				
High grade (AAA - A)	-	-	-	-	-				
Standard grade (BBB - B)	53,271	1,390	-	-	54,660				
Sub-standard grade (CCC - CC)	976	-	-	-	976				
Past due but not impaired (C)	4,497	-	-	-	4,497				
Non- performing:				-					
Individually impaired	-	-	6,525	-	6,525				
Total	58,743	1,390	6,525	-	66,658				

31 December 2020									
	Stage 1 Individual	Stage 2 Individual	Stage 3	ΡΟϹΙ	Total				
Internal rating grade performing	N'million	N'million	N'million	N'million	N'million				
High grade (AAA - A)	-	-	-	-	-				
Standard grade (BBB - B)	43,626	277	-	-	43,903				
Sub-standard grade (CCC - CC)	-	-	-	-	-				
Past due but not impaired (C)	5,866	17	-	-	5,883				
Non- performing:				-					
Individually impaired	-	-	3,636	-	3,636				
Total	49,492	294	3,636	-	53,422				

An analysis of changes in the gross carrying amount and the corresponding ECL allowances in relation to individual lending is, as follows:

31 December 2021							
	Stage 1 Collectively	Stage 2 Collectively	Stage 3	POCI	Total		
	N'million	N'million	N'million	N'million	N'million		
Gross carrying amount as at 1 January 2021	49,492	294	3,636	-	53,422		
New assets originated or purchased	20,760	-	-	-	20,760		
Assets derecognised or repaid (excluding write offs)	(12,913)	(70)	(279)	-	(13,262)		
Transfers to Stage 1	548	(61)	(487)		-		
Transfers to Stage 2	(88)	127	(39)		-		
Transfers to Stage 3	(1,033)	(156)	1,188		-		
Changes to contractual cash flows due to modifications not resulting in derecognition	-	-	-		-		
Accrued interest	1,857	1,184	2,374		5,416		
Foreign exchange adjustments	119	70	132		322		
At 31 December 2021	58,743	1,390	6,525		66,658		

31 December 2021						
	Stage 1 Collectively	Stage 2 Collectively	Stage 3	POCI	Total	
	N'million	N'million	N'million	N'million	N'million	
Gross carrying amount as at 1 January 2021	63	10	502	-	575	
New assets originated or purchased	1,708	-	-	-	1,708	
Assets derecognised or repaid (excluding write offs)	(14)	-	(80)	-	(94)	
Transfers to Stage 1	76	-	(76)		-	
Transfers to Stage 2	-	31	(31)		-	
Transfers to Stage 3	(1)	-	1		-	
Impact on year end ECL of exposures transferred between stages during the period	(92)	276	3,547		3,732	
Unwind of discount	-	-	-		-	
Amount written off	-	-	-		-	
Foreign exchange adjustments	-	-	-		-	
At 31 December 2021	1,740	318	3,863		5,921	

31 December 2020						
	Stage 1 Collectively	Stage 2 Collectively	Stage 3	POCI	Total	
	N'million	N'million	N'million	N'million	N'million	
Gross carrying amount as at 1 January 2020	50,726	24	2,639	-	53,389	
New assets originated or purchased	24,321	-	-	-	24,321	
Assets derecognised or repaid (excluding write offs)	(29,682)	(25)	(728)	-	(30,435)	
Transfers to Stage 1	84	(84)	-	-	-	
Transfers to Stage 2	(429)	554	(125)	-	-	
Transfers to Stage 3	-	(883)	883	-	-	
Changes to contractual cash flows Other than transfer or modifications not resulting in derecognition	-	-	-	-	-	
Amount written off	-	-	(34)	-	(34)	
Accrued Interest	3,252	466	871	-	4,589	
Foreign exchange adjustments	1,220	242	130	-	1,592	
At 31 December 2020	49,492	294	3,636	-	53,422	
	31 Decem	ber 2020				
	Stage 1 Collectively	Stage 2 Collectively	Stage 3	POCI	Total	
	N'million	N'million	N'million	N'million	N'million	
ECL allowance as at 1 January 2020	3,062	-	560	-	3,622	
New assets originated or purchased	118	-	-	-	118	
Assets derecognised or repaid (excluding write offs)	(2,472)	(7)	(615)	-	(3,094)	
Transfers to Stage 1	9	(9)	-	-	-	
Transfers to Stage 2	(198)	291	(93)	-	-	
Transfers to Stage 3	-	(155)	155	-	-	
Impact on year end ECL of exposures transferred between stages during the year	(826)	(120)	447	-	(499)	
Unwind of discount	-	-	-	-	-	
Amounts written off	-	-	(34)	-	(34)	
Foreign exchange adjustments	370	10	82	-	462	
At 31 December 2020	63	10	502	-	575	

The increase in ECLs of the portfolio was driven by an increase in the gross size of the portfolio and movements between stages as a result of increases in credit risk and a deterioration in economic conditions. Further analysis of economic factors is outlined in Note 3.

:



22.1 Advances under finance lease may be analysed as follows:

	31 December 2021	31 December 2020
Gross investment	N'million	N'million
• No later than 1 year	10,113	4,027
• Later than 1 year and no later than 5 years	33,783	31,486
Later than 5 years	158	205
	44,054	35,718
Unearned future finance income on finance leases	(10,182)	(3,468)
Net investment	33,872	32,250
The net investment may be analysed as follows:		
• No later than 1 year	8,824	3,323
• Later than 1 year and no later than 5 years	24,890	28,723
Later than 5 years	158	204
	33,872	32,250

22.2 Nature Of Security in Respect of Loans and Advances:

	31 December 2021	31 December 2020
	N'million	N'million
Secured against real estate	307,548	355,683
Secured Others	1,381,154	999,792
Advances under finance lease	29,739	35,718
Unsecured	14,102	2,431
Gross loans and advances to customers	1,732,543	1,393,624

23. Derivative financial instruments

The Bank entered into derivative contracts with two counter parties; Total Return Swap with Citigroup Global Markets Ltd ("Citi") and Non-deliverable Forwards with the Central Bank of Nigeria ("CBN"). The table below shows the fair values of derivative financial instruments recorded as assets or liabilities together with their notional amounts. The notional amount, recorded gross, is the quantity of the derivative contracts' underlying instrument (being foreign currency and treasury bills). The notional amounts indicate the volume of transactions outstanding at the year end and are not indicative of either the market or credit risk.

23a. Derivative financial Assets

Total return swap contracts
Futures Contracts
Total derivative financial Assets
Notional Amount
Total return swap contracts
Futures Contracts
Total
23b. Derivative financial liabilities

Non-deliverable forwards

Futures Contracts

Total derivative financial Liabilities

Notional Amount

Non-deliverable forwards

Futures Contracts

Total

- (i) The Bank enters into currency forward contracts with counterparties. On initial market.) See note 2.4.2c.
- (ii) During the year, various derivative contracts entered into by the Bank generated a net income, while additional liability was recognized for the liabilities.
- (iii) All derivative contracts are current.

31 December 2021	31 December 2020
N'million	N'million
49,574	7,072
-	
49,574	7,072
50,109	8,674
-	-
50,109	8,674

31 December 2021	31 December 2020
N'million	N'million
425	1,143
-	
425	1,143
42,098	20,016
-	-
42,098	20,016

recognition, the Bank estimates the fair value of derivatives transacted with the counterparties in line with IFRS 13. In many cases, all significant inputs into the valuation techniques are wholly observable (e.g with reference to similar transactions in the dealer

gain which was recognized in the statement of profit or loss and other comprehensive





24. Investment Securities

24.1 Financial Assets at Fair Value Through Profit and Loss (FVTPL)

	31 December 2021	31 December 2020
	N'million	N'million
Held for trading:		
Federal Government bonds	352	30,389
Treasury bills	4,855	16,729
Placements	-	-
Total financial assets measured at FVTPL	5,207	47,118

24.2 Debt Instruments at Fair Value Through Other Comprehensive Income (FVOCI)

	31 December 2021	31 December 2020
	N'million	N'million
Treasury bills	75,084	192,565
Federal Government bonds	16,106	66,938
State bonds	4,127	6,477
Corporate bonds	4,691	-
Total debt instruments measured at FVOCI	100,009	265,980

24.3 Equity instruments at Fair Value Through Other Comprehensive income (FVOCI)

	31 December 2021	31 December 2020
	N'million	N'million
Unquoted equity investments:		
- Pay Attitude Global	16	-
- African Finance Corporation (AFC)	3,321	4,160
- Unified Payment Services Limited (UPSL)	12,627	9,228
- African Export-Import Bank (AFREXIM BANK)	275	-
- Nigerian Inter Bank Settlement System (NIBBS)	3,540	1,777
- The Central Securities Clearing System (CSCS)	3,164	2,520
- Investment in FMDQ	3,215	-
Quoted equity investments:		
- Nigerian Exchange Group (NGX)	49	-
Total equity instruments at FVOCI	26,207	17,685

24.3.1

The Bank has designated its equity investments as equity investments at fair value through other comprehensive income (FVOCI) on the basis that these are not held for trading, see note 2.4.2.b. During the year ended 31 December 2021, the Bank recognised dividends of N817 million (December 2020 - N855 million) from its FVOCI equities which was recorded in the profit or loss as other operating income.

24.4 Debt instruments at Amortised Cost

	31 December 2021	31 December 2020
	N'million	N'million
Treasury bills	250,502	54,738
Federal Government bonds	186,673	83,078
State Government bonds	-	352
Corporate bonds	5,102	-
Sub-total	442,277	138,168
Allowance for impairment	(824)	(364)
Total debt instruments measured at amortised cost	441,452	137,804
Reconcialiation of allowance for impairment		
At the beginning of the year	(364)	(154)
Additional allowance	(460)	(210)
At the end of the year	(824)	(364)
Total Investments	572,875	468,586

24.5 Pledged Assets

The assets pledged as collateral were given to the counter parties without transferring the ownership to them. These are held by the counterparty for the term of the transaction being collateralized.

Treasury Bills and Bonds are pledged to the Nigerian Inter Bank Settlement System Company Plc (NIBSS) in respect of the Bank's ongoing participation in the Nigerian settlement system. The Bank pledged Treasury bills and Bonds in its capacity as collection bank for government taxes and Interswitch electronic card transactions. The Bank also pledged Federal Government bonds in foreign currency to Renaissance Capital in respect of its short term borrowings.

The nature and carrying amounts of the assets pledged as collaterals are as follows:

Treasury bills - Amortised cost

Federal Government bonds - Amortised cost

31 December 2021	31 December 2020	
N'million	N'million	
33,768	14,974	
70,014	28,897	



24.6 Impairment Losses on Financial Investments Subject to Impairment Assessment

24.6.1 Debt Instruments Measured at FVOCI

The table below shows the fair value of the Bank's debt instruments measured at FVOCI by credit risk, based on the Bank's internal credit rating system and Periodend stage classification. Details of the Bank's internal grading system are explained in Note 3.2.2 and policies on whether ECL allowances are calculated on an individual or collective basis are set out in Note 3.2.1:

31 December 2021				
	Stage 1 Collectively	Stage 2 Collectively	Stage 3	Total
Internal rating grade	N'million	N'million	N'million	N'million
Performing				
High grade	92,557	-	-	92,557
Standard grade	7,451	-	-	7,451
Sub-standard grade	-	-	-	-
Past due but not impaired	-	-	-	-
Non-performing				
Individually impaired	-	-	-	-
Total	100,009	-	-	100,009

31 December 2020				
	Stage 1 Collectively	Stage 2 Collectively	Stage 3	Total
Internal rating grade	N'million	N'million	N'million	N'million
Performing				
High grade	259,503	-	-	259,503
Standard grade	6,477	-	-	6,477
Sub-standard grade	-	-	-	-
Past due but not impaired	-	-	-	-
Non-performing	-	-	-	-
Individually impaired	-	-	-	-
Total	265,980	-	-	265,980

An analysis of Changes in the Fair Value and the Corresponding ECLs is, as Follows:

31 December 2021					
	Stage 1 Collectively	Stage 2 Collectively	Stage 3	Total	
	N'million	N'million	N'million	N'million	
Gross carrying amount as at 1 January 2021	265,980	-	-	265,980	
New assets originated or purchased	91,313	-	-	91,313	
Assets derecognised or repaid (excluding write offs)	(214,502)	-	-	(214,502)	
Change in fair value	(42,782)	-	-	(42,782)	
Transfers to Stage 1	-	-	-	-	
Transfers to Stage 2	-	-	-	-	
Transfers to Stage 3	-	-	-	-	
Changes due to modifications not derecognised	-	-	-	-	
Amounts written off	-	-	-	-	
Foreign exchange adjustments	-	-	-	-	
At 31 December 2021	100,009	-	-	100,009	

31 December 2021					
	Stage 1 Collectively	Stage 2 Collectively	Stage 3	Total	
	N'million	N'million	N'million	N'million	
ECL allowance as at 1 January 2021	785	-	-	785	
New assets originated or purchased	140	-	-	140	
Assets derecognised or repaid (excluding write offs)	(808)	-	-	(808)	
Impact on year end ECL of exposures transferred between stages during the period	-			-	
Unwind of discount (recognised in interest income)	51			51	
Changes due to modifications not resulting in derecognition	-	-	-	-	
Changes to models and inputs used for ECL calculations	-	-	-	-	
Recoveries	-	-	-	-	
Amounts written off	-	-	-	-	
At 31 December 2021	168	-	-	168	



Notes To The Financial Statements

31 December 2020						
	Stage 1 Collectively	Stage 2 Collectively	Stage 3	Total		
	N'million	N'million	N'million	N'million		
Gross carrying amount as at 1 January 2020	134,846	-	-	134,846		
New assets originated or purchased	227,986	-	-	227,986		
Assets derecognised or repaid (excluding write-offs)	(118,111)	-	-	(118,111)		
Change in fair value	1,921	-	-	1,921		
Accrued interest	19,338	-	-	19,338		
Changes to contractual cash flows Other than transfer or modifications not resulting in derecognition	-	-	-	-		
Amounts written off	-	-	-	-		
Foreign exchange adjustments	-	-	-	-		
At 31 December 2020	265,980	-	-	265,980		

31 December 2020					
	Stage 1 Collectively	Stage 2 Collectively	Stage 3	Total	
	N'million	N'million	N'million	N'million	
ECL allowance as at 1 January 2020	783	-	-	783	
New assets originated or purchased	545	-	-	545	
Assets derecognised or repaid (excluding write offs)	(558)	-	-	(558)	
Impact on year end ECL of exposures transferred between stages during the year	-	-	-	-	
Unwind of discount (recognised in interest income)	15	-	-	15	
Changes due to modifications not resulting in derecognition	-	-	-	-	
Changes to models and inputs used for ECL calculations	-	-	-	-	
Recoveries	-	-	-	-	
Amounts written off	-	-	-	-	
At 31 December 2020	785	-	-	785	

24.6.2 Debt Instruments Measured at Amortised Cost

The table below shows the credit quality and the maximum exposure to credit risk based on the Bank's internal credit rating system and period-end stage classification. The amounts presented are gross of impairment allowances. Details of the Bank's internal grading system are explained in Note 3.2.2 and policies on whether ECL allowances are calculated on an individual or collective basis are set out in Note 3.2.1:

31	December 2021			
	Stage 1 Collectively	Stage 2 Collectively	Stage 3	Total
Internal rating grade	N'million	N'million	N'million	N'million
Performing				
High grade	437,175	-	-	437,175
Standard grade	5,102	-	-	5,102
Sub-standard grade	-	-	-	-
Past due but not impaired	-	-	-	-
Non-performing		-	-	-
Individually impaired	-	-	-	-
Total	442,277	-	-	442,277
31 [December 2020			
31 [December 2020 Stage 1 Collectively	Stage 2 Collectively	Stage 3	Total
31 C Internal rating grade	Stage 1		Stage 3 N'million	
	Stage 1 Collectively	Collectively	-	
Internal rating grade	Stage 1 Collectively	Collectively	-	
Internal rating grade Performing	Stage 1 Collectively N'million	Collectively	N'million	N'million
Internal rating grade Performing High grade	Stage 1 Collectively N'million 137,816	Collectively	N'million -	N'million 137,816
Internal rating grade Performing High grade Standard grade	Stage 1 Collectively N'million 137,816	Collectively	N'million -	N'million 137,816
Internal rating gradePerformingHigh gradeStandard gradeSub-standard grade	Stage 1 Collectively N'million 137,816	Collectively	N'million -	N'million 137,816
Internal rating gradePerformingHigh gradeStandard gradeSub-standard gradePast due but not impaired	Stage 1 Collectively N'million 137,816	Collectively	N'million -	N'million 137,816

238



Notes To The Financial Statements

An analysis of changes in the gross carrying amount and the corresponding ECLs is as follows:

31 December 2021				
	Stage 1 Collectively	Stage 2 Collectively	Stage 3	Total
	N'million	N'million	N'million	N'million
Gross carrying amount as at 1 January 2021	138,168	-	-	138,168
New assets originated or purchased	363,812	-	-	363,812
Assets derecognised or matured (excluding write-offs)	(65,812)	-	-	(65,812)
Transfers to Stage 1	-	-	-	-
Transfers to Stage 2	-	-	-	-
Transfers to Stage 3	-	-	-	-
Changes due to modifications not derecognised	6,109	-	-	6,109
Amounts written off		-	-	-
Foreign exchange adjustments	-	-	-	-
At 31 December 2021	442,277	-	-	442,277

31 December 2021					
	Stage 1 Collectively	Stage 2 Collectively	Stage 3	Total	
	N'million	N'million	N'million	N'million	
ECL allowance as at 1 January 2021	364	-	-	364	
New assets purchased	462	-	-	462	
Assets derecognised or matured (excluding write-offs)	(146)	-	-	(146)	
Transfers to Stage 1	-	-	-	-	
Transfers to Stage 2	-	-	-	-	
Transfers to Stage 3	-	-	-	-	
Impact on year end ECL of exposures transferred between stages during the period					
Unwind of discount (recognised in interest income)	144			144	
Changes due to modifications not resulting in derecognition	-			-	
Changes to models and inputs used for ECL calculations	-			-	
Recoveries	-			-	
Amounts written off	-			-	
Foreign exchange adjustments	-			-	
At 31 December 2021	824	-	-	824	

31 December 2020					
	Stage 1 Collectively	Stage 2 Collectively	Stage 3	Total	
	N'million	N'million	N'million	N'million	
Gross carrying amount as at 1 January 2020	118,723	-	-	118,723	
New assets originated or purchased	86,485	-	-	86,485	
Assets derecognised or matured (excluding write-offs)	(70,325)	-	-	(70,325)	
Accrued interest	3,240	-	-	3,240	
Changes Other than modifications not derecognised	-	-	-	-	
Amounts written off	-	-	-	-	
Foreign exchange adjustments	45			45	
At 31 December 2020	138,168	-	-	138,168	
31 D	ecember 2020				
	Stage 1 Collectively	Stage 2 Collectively	Stage 3	Total	
	N'million	N'million	N'million	N'million	
ECL allowance as at 1 January 2020	154	-	-	154	
New assets purchased	204	-	-	204	
Assets derecognised or matured (excluding write-offs)	(46)	-	-	(46)	
Impact on year end ECL of exposures transferred between stages during the year					
Unwind of discount (recognised in interest income)	47	-	-	47	
Changes Other than modifications not derecognised	-	-	-	-	
Changes to models and inputs used for ECL calculations	-	-	-	-	
Recoveries	-	-	-	-	
Amounts written off	-	-	-	-	
Foreign exchange adjustments	5	-	-	5	





25. Property, Plant and Equipment

Property, Plant and Equipment	Land	Buildings	Leasehold improvements	Office equipment	Furniture, fittings	Comp equipn
		N'million	N'million	N'million	N'million	N'milli
Cost						
At 1 January 2021	15,543	17,066	3,835	9,835	2,336	19,13
Additions	111	46	24	327	150	1,34
Reclassifications	70	290	(0)	219	3	136
Disposals	(55)	(23)	(6)	(3,742)	(745)	(6,91
At 31 December 2021	15,669	17,379	3,852	6,638	1,744	13,7
Accumulated depreciation						
At 1 January 2021	-	(3,463)	(2,661)	(8,423)	(2,174)	(14,3
Charge for the period	-	(345)	(222)	(571)	(77)	(1,59
Disposals	-	23	6	3,736	744	6,9
At 31 December 2021	-	(3,785)	(2,877)	(5,258)	(1,507)	(9,0
Carrying amount at 31 December 2021	15,669	13,594	976	1,380	237	4,62
Cost						
At 1 January 2020	15,207	16,913	3,722	9,531	2,288	17,9
Additions	-	-	119	262	49	1,76
Reclassifications	336	153	-	195	-	-
Disposals	-	-	(6)	(153)	(1)	(55
At 30 December 2020	15,543	17,066	3,835	9,835	2,336	19,1
Accumulated depreciation						
At 1 January 2020	-	(3,128)	(2,441)	(7,970)	(2,079)	(13,4
Charge for the year	-	(335)	(226)	(605)	(96)	(1,52
Disposals	-	-	6	152	1	55
At 30 December 2020	-	(3,463)	(2,661)	(8,423)	(2,174)	(14,3
Carrying amount at 31 December 2020	15,543	13,603	1,174	1,412	162	4,74

(a) Work in progress relates to capital cost incurred in settling up new branches. When completed and available for use, they are transferred to the respective property, plant and equipment classes and depreciation commences.

(b) All property and equipment are non-current. None of the Bank's assets were financed from borrowings, consequently no borrowing cost has been capitalized as part of asset cost.

(c) There were no impairment losses on any class of property and equipment during the year (31 December 2020: Nil).(d) There were no pledged assets in any class of property and equipment during the year (31

d) There were no pledged assets in any class December 2020: Nil)

Motor vehicles	Work in progress	Total
N'million	N'million	N'million
5,531	998	74,276
1,226	1,122	4,352
-	(718)	(0)
(1,820)	-	(13,302)
4,936	1,402	65,327
(4,717)	-	(35,830)
(476)	-	(3,283)
1,816	-	13,226
(3,377)	-	(25,887)
1,559	1,402	39,440
5,780	1,207	72,569
698	475	3,366
-	(684)	-
(947)	-	(1,659)
5,531	998	74,276
(5,143)	-	(34,177)
(397)	-	(3,187)
823	-	1,534
(4,717)	-	(35,830)
814	998	38,446



26. Right-of-Use Assets

	31 December 2021	31 December 2020
	N'million	N'million
Cost		
Balance at the beginning of year	3,011	2,215
Additions	578	796
Disposal during the year	(123)	-
Balance	3,466	3,011
Accumulated amortization		
Balance at beginning of year	(1,359)	(686)
Amortisation for the year	(676)	(673)
Disposal during the year	46	-
Balance	(1,989)	(1,359)
Carrying amount	1,477	1,652

Expense of Low value Item:

The expense for low value item and short term lease is N68.86 million (31 December 2020: N203 million).

27. Intangible Assets - Computer Software

	31 December 2021	31 December 2020
	N'million	N'million
Cost		
Balance at 1 January	8,399	5,846
Additions	3,901	3,994
Disposal during the year	(4,890)	(1,441)
Balance as at 31 December	7,410	8,399
Accumulated amortization		
Balance at 1 January	(5,116)	(4,210)
Amortisation for the year	(3,216)	(2,347)
Disposal during the year	4,890	1,441
Balance at 31 December	(3,442)	(5,116)
Carrying amount	3,968	3,283

These relate to purchased software.

All intangible assets are non-current with finite useful life and are amortised over the period. The amortisation of intangible asset recognised in depreciation and amortisation in profit or loss was N3,126bn for the period ended 31 December 2021 (31 December 2020: N2,347).

28. Deferred Taxation

Deferred tax assets and liabilities are offset when there is a legally enforceable right to offset current tax assets against current tax liabilities and when the deferred income taxes relate to the same fiscal authority.

Deferred taxes are calculated on all temporary differences under the liability method using a statutory tax rate of 30% or 32.5% as applicable (2020: 30% or 32.5%).

Deferred tax assets and liabilities are attributable to the following items:

28.1 Deferred Tax Assets

Deferred tax assetsProperty, plant and equipmentAllowances for loan lossesTax loss carried forwardUnrecognised deferred tax asset

Net

28.2

The Bank has unutilised capital allowance of N47.4billion (31 Dec 2020: N40.8 billion) and unused tax losses carried forward of N7.1 billion (31 Dec 2020: N46.06 billion). There is no expiry date for the utilisation of these items.

The Bank has been incurring taxable losses primarily because of the tax exemption on income on government securities. The provisions of the Companies Income Tax (Exemption of Bonds and Short Term Government Securities) Order, 2011 grants exemption to income from bonds and treasury bills from tax for a period of 10 years. Although, the Order of exemption expired 1st January 2022 but the effect in prior years which resulted into tax losses has no expiration, hence the losses can be used to relieve future tax. Nonetheless, the Bank has applied caution by not recognizing deferred tax which is not considered capable of recovery.

31 December 2021	31 December 2020
N'million	N'million
(4,886)	7,679
9,337	4,309
16,332	13,819
20,783	25,806
20,783	(25,806)
-	-





29. Other Assets

	31 December 2021	31 December 2020
Financial assets	N'million	N'million
Sundry receivables	14,956	13,527
Auto Pay receivables	24,951	24,531
Investments in SMESIS	5,330	3,997
Shared Agent Network Expansion Facility (SANEF)	50	50
	45,287	42,105
Less:		
Specific allowances for impairment	(1,648)	(1,575)
	43,639	40,530
Non financial assets		
Prepayments	13,465	2,688
Others	460	736
Other non financial assets	819	426
	14,744	3,850
Total	58,383	44,380

Reconciliation of Allowance for Impairment

	31 December 2021	31 December 2020
	N'million	N'million
At 1 January	1,575	1,927
Charge for the year	73	(352)
Reversal of provision	-	-
Write-off during the the year	-	-
At 31 December	1,648	1,575

- (a) The Bank's investments under the Small and Medium Enterprises Equity Investment Scheme ("SMEEIS") is in compliance with the Policy Guidelines for 2001 Fiscal Year (Monetary Policy Circular No. 35)
- (b) Prepayment relates to payments made by the bank on items whose benefits covers specified future period of time beyond the reporting period e.g. Insurance premiums, Adverts and publicity, Computer expenses and Subscriptions. They are short tenured and are quickly settled.
- (c) Other non-financial assets comprises of balances on settlement accounts such as: Stock of ATM cards, stock electronic cards, and stock cheque books and stationeries and sundry receivables. These assets are short tenured and are quickly settled.

30. Deposits from Customers

	31 December 2021	31 December 2020
	N'million	N'million
Demand	636,769	596,548
Savings	477,174	424,384
Term	503,276	384,342
Domiciliary	394,322	286,752
Others	13,264	7,000
	2,024,806	1,699,026
Current	2,024,806	1,699,026
Non-current	-	-
	2,024,806	1,699,026

30a. Others relate to accrued interest payable of deposit liabilities which are considered to be component of deposits.

31. Other Liabilities

	31 December 2021	31 December 2020
	N'million	N'million
Customer deposits for letters of credit (see note 30.1)	50,216	39,996
Accounts payable (see note 30.2)	21,145	132,614
FGN Intervention fund (see note 30.3)	377,492	308,097
Manager's cheque	4,622	4,079
Payable on E-banking transactions (see note 30.4)	25,043	26,079
Other liabilities/credit balances (see note 30.5)	12,237	6,228
	490,755	517,093

31.1 Customer deposits for letters of credit relates to liabilities generated from loans granted letters of Credit.

to customers for trade finance transactions, it mirrors the value of the confirmation line enjoyed by the customer with the offshore bank for the purpose of facilitating the



31.2 Account payable represent balances in internal accounts drawn for the purpose of settlement of obligations which are due against the bank either from bank expense or customer transaction settlement e.g. accrual/provision for expenses that has or will fall due, Ebanking settlement values drawn from customers account, customers deposit drawn for FX bid with CBN for letters of credit.

31.3 Reconciliation of Allowance for Impairment

	2021	2020
	N'million	N'million
CBN State bailout fund	89,782	89,782
Real Sector Support Facility - Differentiated Cash Reserves Requirement - (DCRR)	147,227	77,062
Real Sector Support Facility - (RSSF)	15,383	18,800
Commercial Agricuture Ccredit Scheme - (CACS)	10,217	18,273
Bank of Industry BG backed	71,920	69,618
Bank of Industry - Restructured and Refinance scheme	457	824
Bank of Industry on lending	123	435
Development Bank of Nigeria - (DBN)	19,985	12,916
Nigeria Export Import Bank - (NEXIM)	16,094	10,225
Power Airline Intervention Fund - (PAIF)	5,911	7,639
Accelerated Agriculture Credit Scheme - (AADS)	375	1,500
Rice Distributors Facility - (RDF)	-	1,000
Nigerian Incentive-based Risk Sharing system for Agricultural Lending - (NIRSAL)	18	23
	377,492	308,097

(a) FGN Intervention fund is CBN Bailout Fund of N89.78 billion (31 Dec 2020: N89.78 billion). This represents funds for states in the Federation that are having challenges in meeting up with their domestic obligation including payment of salaries. The loan was routed through the Bank for on-lending to the states. The Bailout fund is for a tenor of 20 years at 7% per annum and availed for the same tenor at 9% per annum until March 2020, the rate was reduced to 5% for 1 year period due to Covid 19 pandemic to March 2021 but extended to March 2022 Repayments are deducted at source, by the Accountant General of the Federation (AGF), as a first line charge against each beneficiary state's monthly statutory allocation.

- (b) The Real Sector Support Facility (RSSF): The Central Bank of Nigeria, as part of the beneficiary.
- (c) The fund received under the Central Bank of Nigeria (CBN) Commercial Agriculture
- (d) The Central Bank of Nigeria (CBN) / Bank of Industry (BOI) SME / Manufacturing
- (e) Federal Government through CBN, BOI and DBN to enable DMOs avail loans at single line with the guidelines provided by CBN, BOI and DBN.
- (f) Non-oil Export Stimulation Facility (NESF): This Facility was established by the Central 5% per annum.
- (g) The purpose of granting new loans and refinancing / restructuring existing loans to at an all-in interest rate of 5% per annum. This facility is not secured.
- (h) Accelerated Agricultural Development Scheme (AADS) was established by the Central ISPO deductions.

efforts to unlock the potential of the real sector to engender output growth, productivity and job creation has established a N300 billion Real Sector Support Facility (RSSF). The facility is disbursed to large enterprises and startups with financing needs of N500 million up to a maximum of N10.0 billion. The activities targeted by the Facility are manufacturing, agricultural value chain and selected service subsectors. The funds are received from the CBN at 1% per annum, and disbursed at 5% per annum to the

Credit Scheme represents a credit line granted to the Bank for the purpose of providing concessionary funding to the agricultural sector. The facility attracts an interest rate of 1% per annum and the Bank is under obligation to on-lend to customers at an all-in interest rate of 5% per annum.Based on the structure of the facility, the Bank assumes the default risk of all amounts lent to the Bank's customers. This facility is not secured.

Intervention Fund represents an intervention credit granted to the Bank for the purpose of refinancing / restructuring existing loans to Small and Medium Scale Enterprises (SMEs) and Manufacturing Companies. The total facility is secured by Nigerian Government Securities. A management fee of 1% per annum is deductible at source and the Bank is under obligation to on-lend to customers at an all-In interest rate of 5% per annum. The Bank is the primary obligor to CBN / BOI and assumes the risk of default.

digit rates or rates lower than the normal commercial rate to gualifying institutions in

Bank of Nigeria to diversify the economy away from the oil sector, after the fall in crude prices. The Central Bank invested N500billion debenture, issued by Nigerian Export-Import Bank (NEXIM). The facility disbursed per customer shall not exceed 70% of total cost of project, or subject to a maximum of N5billion. Funds disbursed to the Bank from CBN are at a cost of 1% which are then disbursed to gualifying customers at the rate of

companies in the power and aviation industries is to support Federal Government's focus on the sectors. The facility is secured by Irrevocable Standing Payment Order (ISPO). The maximum tenor for term loans under the programme is 15 years while the tenor for working capital is one year, with option to renew the facility annually subject to a maximum tenor of five years. The facility attracts an interest rate of 1% per annum payable guarterly in arrears and the Bank is under obligation to on-lend to customers

Bank of Nigeria to help states develop at least 2 crops/agricultural commodities in which they have comparative advantage. The fund is disbursed to the Bank at 1% per annum. Each state is availed the facility at 5% per annum and repayments are made via



- **31.4** Payable on E-banking transactions are settlement balances for RTGS/NIBSS transaction and Etransact transactions.
- **31.5** Other liabilities/credit balances are credit balances for other liabilities, other than the ones relating to customers deposit.

31.6 Maturity Analysis is presented in Note 44.

32. Provision

	31 December 2021	31 December 2020
	N'million	N'million
Provisions for year end bonus (see note 32.1)	1,014	2,548
Provisions for litigations and claims	623	623
Provision for guarantees and letters of credit (Note 32.3.1 - 32.3.2)	1,776	904
	3,413	4,075

32.1 A provision has been recognised in respect of staff year end bonus, the provision has been recognised based on the fact that there is a constructive and legal obligation on the part of the Bank to pay bonus to staff where profit has been declared. The provision has been calculated as a percentage of the profit after tax.

Movement in provision for year end bonus	31 December 2021	31 December 2020
	N'million	N'million
At 1 January	2,548	2,580
Arising during the year	1,014	2,792
Utilised	(2,548)	(2,824)
At 31 December	1,014	2,548

Movement in provision for litigations and claims	31 December 2021	31 December 2020
	N'million	N'million
At 1 January	623	623
Arising during the year	-	-
Utilised	-	-
At 31 December	623	623

32.2 Current Provision

Non-current provisions

32.3 Impairment Losses on Guarantees and Letters of Credit

An analysis of changes in the gross carrying amount and the corresponding allowances for impairment losses in relation to guarantees and letters of credit is as follows:

32.3.1 Performance bonds and guarantees

The table below shows the credit quality and the maximum exposure to credit risk based on the Bank's internal credit rating system and year-end stage classification. Details of Bank's internal grading system are explained in Note 3.2.2 and policies on whether ECLs are calculated on an individual or collective basis are set out in Note 3.2.1.

31 December 2021					
	Stage 1 Individual	Stage 2 Individual	Stage 3	Total	
	N'million	N'million	N'million	N'million	
Internal rating grade					
Performing					
High grade	1,846	-	-	1,846	
Standard grade	277,663	-	-	277,663	
Sub-standard grade	8,484	-	-	8,484	
Past due but not impaired	-	-	-	-	
Non-performing:	-			-	
Individually impaired	-	-	-	-	
Total	287,993	-	-	287,993	
	31 Decembe	r 2020			
	Stage 1 Individual	Stage 2 Individual	Stage 3	Total	
		manviauai			
	N'million	N'million	N'million	N'million	
Internal rating grade			N'million	N'million	
Internal rating grade Performing			N'million	N'million	
			N'million	N'million 96,105	
Performing	N'million		N'million - -		
Performing High grade	N'million 96,105		N'million - -	96,105	
Performing High grade Standard grade	N'million 96,105 106,218		N'million - - -	96,105 106,218	
Performing High grade Standard grade Sub-standard grade	N'million 96,105 106,218		N'million - - -	96,105 106,218	
PerformingHigh gradeStandard gradeSub-standard gradePast due but not impaired	N'million 96,105 106,218 6,110 -		N'million - - -	96,105 106,218	

3,413	4,075
623	623
2,790	3,452

Notes To The Financial Statements

An analysis of changes in the outstanding exposures and the corresponding ECLs is, as follows:

31 December 2021					
	Stage 1 Individual	Stage 2 Individual	Stage 3	Total	
	N'million	N'million	N'million	N'million	
Gross carrying amount as at 1 January 2021	208,433	-	-	208,433	
New exposures	205,686	-	-	205,686	
Exposure derecognised or matured/ lapsed (excluding write-offs)	(127,146)	-	-	(127,146)	
Changes due to modifications not resulting in derecognition					
Amounts written off	-	-	-	-	
Foreign exchange adjustments	1,020	-	-	1,020	
At 31 December 2021	287,993	-	-	287,993	

31 December 2021				
	Stage 1 Individual	Stage 2 Individual	Stage 3	Total
	N'million	N'million	N'million	N'million
ECL allowance as at 1 January 2021	7	-	-	7
New exposures	351	-	-	351
Exposure derecognised or matured/ lapsed (excluding write-offs)	(4)	-	-	(4)
Impact on year end ECL of exposures transferred between stages during the period				
Unwind of discount	-	-	-	-
Changes due to modifications not resulting in derecognition	-	-	-	-
Changes to models and inputs used for ECL calculations	-	-	-	-
Recoveries	-	-	-	-
Amounts written off	-	-	-	-
Foreign exchange adjustments	5	-	-	5
At 31 December 2021	359	-	-	359

	Stage 1 Individual	Stage 2 I Individual	Stage 3	Total
	N'million	N'million	N'million	N'millior
Gross carrying amount as at 1 January 2020	204,135	-	-	204,135
New exposures	146,740	-	-	146,740
Exposure derecognised or matured/ lapsed (excluding write-offs)	(140,212)	-	-	(140,212
Changes due to modifications not resulting in derecognition	(2,230)	-	-	(2,230)
Amounts written off	-	-	-	-
Foreign exchange adjustments	-	-	-	-
At 31 December 2020	208,433	-	-	208,43
31 De	cember 2020)		
	Stage 1 Individual	Stage 2 Individual	Stage 3	Total
	N'million	N'million	N'million	N'million
ECL allowance as at 1 January 2020	1	-	-	1
New exposures	5	-	-	5
Exposure derecognised or matured/ lapsed (excluding write-offs)	-	-	-	-
Impact on year end ECL of exposures transferred between stages during the year	(1)	-	-	(1)
	1	-	-	1
Unwind of discount				
Unwind of discount Changes due to modifications not resulting in derecognition	-	-	-	-
Changes due to modifications not	-	-	-	-
Changes due to modifications not resulting in derecognition Changes to models and inputs used for	- -	- -	- -	-
Changes due to modifications not resulting in derecognition Changes to models and inputs used for ECL calculations				
Changes due to modifications not resulting in derecognition Changes to models and inputs used for ECL calculations Recoveries				

252

The table below shows the credit quality and the maximum exposure to credit risk based on the Bank's internal credit rating system and period-end stage classification. Details of Bank's internal grading system are explained in Note 3.2.2 and policies on whether ECLs are calculated on an individual or collective basis are set out in Note 3.2.1.



Notes To The Financial Statements

31 December 2021						
	Stage 1 Individual	Stage 2 Individual	Stage 3	Total		
	N'million	N'million	N'million	N'million		
Internal rating grade						
Performing						
High grade	85,415	-	-	85,415		
Standard grade	67,683	-	-	67,683		
Sub-standard grade	626	-	-	626		
Past due but not impaired	-	-	-	-		
Non-performing						
Individually impaired	-	-	-	-		
Total	153,725	-	-	153,725		

31 December 2020					
	Stage 1 Individual	Stage 2 Individual	Stage 3	Total	
	N'million	N'million	N'million	N'million	
Internal grading					
Performing					
High grade	91,690	-	-	91,690	
Standard grade	76,706	-	-	76,706	
Sub-standard grade	4,471	-	-	4,471	
Past due but not impaired	-	-	-	-	
Non- performing					
Individually impaired	-	-	-	-	
Total	172,867	-	-	172,867	

An analysis of changes in the outstanding exposures and the corresponding ECLs is, as follows:

31	December 202	:1		
	Stage 1 Individual	Stage 2 Individual	Stage 3	Total
	N'million	N'million	N'million	N'million
Gross carrying amount as at 1 January 2021	134,082	-	-	134,082
New exposures	132,696	-	-	132,696
Exposure derecognised or matured/ lapsed (excluding write-offs)	(114,625)	-	-	(114,625)
Changes due to modifications not resulting in derecognition		-	-	-
Amounts written off	-	-	-	-
Foreign exchange adjustments	1,572	-	-	1,572
At 31 December 2021	153,725	-	-	153,725
31	December 202	:1		
	Stage 1 Individual	Stage 2 Individual	Stage 3	Total
	N'million	N'million	N'million	N'millior
ECL allowance as at 1 January 2021	897	-	-	897
New exposures	1,262	-	-	1,262
Exposure derecognised or matured/ lapsed (excluding write-offs)	(837)	-	-	(837)
Transfers to Stage 1	-	-	-	-
Transfers to Stage 2	-	-	-	-
Transfers to Stage 3	-	-	-	-
Impact on year end ECL of exposures transferred between stages during the period		-	-	-
Unwind of discount	-	-	-	-
Changes due to modifications not resulting in derecognition		-	-	-
Changes to models and inputs used for ECL calculations	or _	-	-	-
Recoveries	-	-	-	-
Amounts written off	-	-	-	-
Foreign exchange adjustments	96	-	-	96
At 31 December 2021	1,417			1,417



Notes To The Financial Statements

31 December 2020					
	Stage 1 Individual	Stage 2 Individual	Stage 3	Total	
	N'million	N'million	N'million	N'million	
Gross carrying amount as at 1 January 2020	134,082	-	-	134,082	
New exposures	97,822	-	-	97,822	
Exposure derecognised or matured/ lapsed (excluding write-offs)	(60,267)	-	-	(60,267)	
Changes due to modifications not resulting in derecognition	-	-	-	-	
Amounts written off	-	-	-	-	
Foreign exchange adjustments	1,230	-	-	1,230	
At 31 December 2020	172,867	-	-	172,867	

31 December 2020				
	Stage 1 Individual	Stage 2 Individual	Stage 3	Total
	N'million	N'million	N'million	N'million
ECL allowance as at 1 January 2020	591	-	-	591
New exposures	514	-	-	514
Exposure derecognised or matured/ lapsed (excluding write-offs)	(50)	-	-	(50)
Impact on year end ECL of exposures transferred between stages during the year	-	-	-	-
Unwind of discount	-	-	-	-
Changes due to modifications not resulting in derecognition	-	-	-	-
Changes to models and inputs used for ECL calculations	(234)	-	-	(234)
Recoveries	-	-	-	-
Amounts written off	-	-	-	-
Foreign exchange adjustments	77	-	-	77
At 31 December 2020	898	-	-	898

33. Debts Issued And Other Borrowed Funds

	31 December 2021	31 December 2020
	N'million	N'million
Long term Ioan from Proparco Paris (see note 33.1)	-	1,472
Long term Ioan from African Development Bank (ADB) (see note 33.2)	20,294	23,485
European Investment Bank Luxembourg (see note 33.3)	1,813	2,771
\$400 Million Euro Bond issued (see note 33.5)	339,165	161,916
Local Bond issued (see note 33.6)	40,275	-
Repurchase transaction with Renaissance Capital (see note 33.7)	22,024	26,452
Development Bank of Nigeria (see note 33.8)	20,099	-
Afrexim (see note 33.4)	24,745	44,875
	468,413	260,971

Reconciliation of debt issued and other borrowed funds:

	31 December 2021	31 December 2020
	N'million	N'million
At 1 January	260,971	251,586
Additions during the year	226,657	36,832
Accrued interest	10,909	25,719
Payment of interest	(29,299)	(24,903)
Repayment of principal during the period	(29,601)	(50,904)
Foreign exchange difference	28,777	22,641
At end of the year	468,413	260,971

- **33.1** The amount of N1,471.71 billion of 31 Dec 2020 represents the amortised cost balance on Principal and Interest have been fully paid.
- 33.2 The amount of N20,293.89 billion (31 Dec 2020: N23,484.55 billion) represents the principal repayment at maturity. The borrowing is an unsecured borrowing.

the syndicated on-lending facility of \$40million granted to the Bank by Proparco Paris on 4 April 2016, matured on 4 April 2021 at an interest rate of Libor plus 4.75% per annum. The

amortised cost balance in the on-lending facility of \$50million granted to the Bank by ADB on 6 October 2014. The first tranche of \$40million was disbursed on 6 October 2014 while the second tranche of \$35million was disbursed 15 July 2015 both to mature 6 October 2021 at an interest rate of Libor plus 4.75% per annum. Interest is repaid semi-annually, with



- **33.3** The amount of N1,812.50 billion (31 Dec 2020: N2,771.05 billion) represents the amortised cost balance in the on-lending facility of \$21.946 million granted to the Bank by European Investment Bank on 13 April 2015 to mature 2 March 2023 at an interest rate of Libor plus 3.99% per annum. Interest is repaid quarterly, with principal repayment at maturity. The borrowing is an unsecured borrowing.
- **33.4** The amount of N24,744.86 billion, (31 Dec 2020: N44,874.80 billion) represents amortised cost balance of \$150 million borrowing from AFREXIM (under the repurchase agreement), with Fidelity Bank pledging its USD denominated Eurobond and FGN, which the Bank has the right to buy at a later date.
- **33.5** On 11 October 2017, Fidelity Bank PLC issued a \$400 million five year Unsecured Unsubordinated 2022 Notes at a 10.50 percent coupon p.a. The Bond was used to finance the existing bondholders who subscribed to the tender offer of \$256 million, while the balance (net of issuance costs) was used to support the trade finance business of Fidelity Bank. Also, on 28 October 2021, additional \$400 million five year 2026 Senior Notes at a 7.625 percent coupon was issued. The proceed from the new issue is for general corporate purposes including supporting the Bank's trade finance business.. The amount of N339,164.62 billion (31 Dec 2020 : N161,916.69 billion) represents the mortised cost of both Issued Notes: \$400 million, 5-year, 10.50% Senior Notes issued at 99.48% in October 2017 with maturity in October 2022 and \$400 million, 5-year, 7.625% Senior Notes issued at 98.98% in October 2021 with maturity in October 2026. Coupon is paid semi-annually for both Notes.
- **33.6** The amount of N40,274.66 billion represents the amortized cost of 10-Year N41.2 billion Subordinated Unsecured Series I Bonds issued at 8.5% p.a. in January 2021. The coupon is paid semi-annually. The proceeds from the Series I Bonds will support the Bank's SME and Retail Banking Businesses as well as its Information and Technology Infrastructure.
- **33.7** The amount of N22,023.58 billion, (31 Dec 2020: N26,452.57 billion) represents a \$51.6 million dollar borrowing under a repurchase agreement from Renaissance Capital, with Fidelity Bank pledging its USD denominated Eurobond and FGN, which the Bank has the right to buy at a later date.
- **33.8** The amount of N20,099.00 billion, represents the amortised cost of a N20 billion of wholesale borrowing from Development Bank of Nigeria, to mature 27th April, 2024 at an interest rate of 10% per annum. Interest is paid semi-annually, with principal repayment after 1 year moratorium period, starting 27th October 2022 to maturity. The borrowing is an unsecured borrowing.
- **33.9** Maturity Analysis is presented in Note 44.

34. Share Capital

	31 December 2021	31 December 2020
Authorised	N'million	N'million
32 billion ordinary shares of 50k each (2020: 32 billion ordinary shares)	16,000	16,000
Issued and fully paid		
28,963 million ordinary shares of 50k each (2020: 28,963 million ordinary shares)	14,481	14,481

There is no movement in the issued and fully paid shares during the period.

35. Other Equity Accounts

The nature and purpose of the other equity accounts are as follows:

Share Premium

Premiums from the issue of shares are reported in share premium.

Retained Earnings

Retained earnings comprise the undistributed profits from previous years and current year, which have not been reclassified to the other reserves noted below.

Statutory Reserve

This represents regulatory appropriation to statutory reserve of 30% of profit after tax if the statutory reserve is less than paid-up share capital and 15% of profit after tax if the statutory reserve is greater than the paid up share capital.

Small Scale Investment Reserve

The Small scale investment reserve is maintained to comply with the Central Bank of Nigeria (CBN) requirement that all licensed banks set aside a portion of the profit after tax in a fund to be used to finance equity investment in qualifying small scale industries.

Non-Distributable Regulatory Reserve

The amount at which the loan loss provision under IFRS is less than the loan loss provision under prudential guideline is booked to a non-distributable regulatory reserve.

Fair Value Reserves

The fair value reserve includes the net cumulative change in the fair value of financial assets measured at fair value through other comprehensive income until the investment is derecognised or impaired.

AGSMEIS Reserve

Agri-Business/Small and Medium Enterprises Investment Scheme (AGSMEIS); AGSMEIS reserve is maintained to support the Federal Government's effort at promoting Agricultural businesses and Small and Medium Enterprises. Effective 2017 all Deposit Money Banks (DMBs) are required to set aside 5% of their Profit After Tax for equity investment in permissible activities as stipulated in the scheme guidelines. The fund is domiciled with CBN.

258





36. Cash Flows Generated from Operations

	Notes	31 December 2021	31 December 2020
		N'million	N'million
Profit before income tax		38,066	28,054
Adjustments for:			
- Depreciation and amortisation	14	7,174	6,207
 Loss/(profit) on disposal of property, plant and equipment 	11	(69)	51
- Net foreign exchange difference		17,215	18,612
 Foreign exchange (gains)/losses on deposits from customers 		-	-
 Net gains from financial assets at fair value through profit or loss 	12	(4,904)	(1,115)
- Increase in provisions	32	(662)	(32)
- Credit loss expense/(reversal)	8	7,035	16,622
- Impairment on other debt instrument		-	-
- Impairment reversal / charge on other assets	8	73	(352)
- Dividend income	11	(817)	(855)
 Gain on debt instruments measured at FVOCI reclassified from equity 	17	(5,494)	(3,843)
- Net interest income		(94,877)	(104,123)
		(37,261)	(40,774)
Changes in operating assets			
 Cash and balances with the Central Bank (restricted cash) 	19	(145,968)	(196,783)
- Loans and advances to customers	22	(301,436)	(194,565)
- Financial assets held for trading		(6,213)	(6,394)
- Other assets	28	(14,003)	(15,272)
Changes in operating liabilities			
- Deposits from customers	30	319,515	477,636
- Other liabilities	31	(26,338)	120,019
Cash flows used in operations		(211,704)	143,867

37. Contingent Liabilities and Commitments

37.1 Capital Commitments

At the reporting date, the Bank had capital commitments amounting to N4.48 billion (31 Dec 2020: N1billion). The capital commitments relate to property plant and Equipment.

37.2 Confirmed credits and other obligations on behalf of customers

In the normal course of business the Bank is a party to financial instruments with offstatement of financial position risk. These instruments are issued to meet the credit and other financial requirements of customers. The contractual amounts of the offbalance sheet financial instruments are:

	31 December 2021	31 December 2020
	N'million	N'million
Performance bonds and guarantees (Note 31.3.1)	287,993	208,433
Letters of credit (Note 31.3.2)	153,725	172,867
Unsettled transactions	-	
AGSMEIS Disbursement	48	37
	441,766	381,337

Included in Performance bonds and guarantees is N75.91 bn (31 December 2020: N69.94 billion) Bank of industry backed guarantee. Unsettled transactions are transaction that the Bank has entered into, but is either yet to make payment or receive payment in respect of these transactions.

37.3 Litigation

As at reporting date, the Bank had several claims against it by parties seeking legal compensation in the sum of N7.26 billion as at 31 December 2021 (31 Dec 2020: N7.26billion). Based on the advice of the Bank's legal team and the case facts, the management of the Bank estimates a potential loss of N623 million (31 Dec 2020: N623 million) upon conclusion of the cases. A provision for the potential loss of N623 million is shown in Note 32.



38. Related Party Transactions with Key Management Personnel

The related party transactions in respect of Entity controlled by Key Management Personnel has been disclosed in compliance with Central Bank of Nigeria circular BSD/1/2004.

38.1 Deposits/Interest Expense From Related Parties

Entity Controlled by key Management Personnel	Related party	Nature of relationship	Deposits at 31 Dec 2021	Interest expense 31 Dec 2021	Deposits at 31 Dec 2020	Interest expense 2020
		N	Ν	N	Ν	N
Cy Incorporated Nig Ltd (DSRA)	Insider related	Former Director	-	-	28,298	-
Equipment Solutions and Logistics Services Limited	Insider related	Former Director	-	-	61,800	108
The Genesis Restaurant Limited	Insider related	Former Director	387,010	-	25,621,454	-
John Holt Plc	Insider related	Former Director	16,471	-	96,330,971	185,132
Transcorp Power Limited	Insider related	Former Director	-	-	51,148,328	-
Tenderville Ltd	Insider related	Former Director	46,650	-	-	-
Rosies Textile	Insider related	Former Director	-	-	599,939	54,023
Ass. Haulages (Nig) Ltd 2	Insider related	Former Director	-	-	15,347	-
Genesis Hub Limited	Insider related	Former Director	-	-	33,069,851	-
Genesis Deluxe Cinemas	Insider related	Former Director	518,811	18,630	1,531,423	12,592
SUB-TOTAL			968,942	18,630	208,407,411	251,855
A-Z Petroleum Products Limited	Insider related	Former Director	1,193,560	-	34,366,842	-
Neconde Energy Limited	Insider related	Current Director	-	-	225,314,591	-
Dangote Industries Limited	Insider related	Former Director	330,415,483	-	713,473	-
Damos Practice Limited	Insider related	Former Director	-	-	45,480	-
Alcon Nigeria Limited	Insider related	Current Director	-	-	5,603,327	-
Emeka Unachukwu	Insider related	Former Director	-	-	52,447,462	1,288
Agric Int'l Tech and Trade	Insider related	Former Director	12,615,166	-	24,200,723	1,761,554

Entity Controlled by key Management Personnel	Related party	Nature of relationship	Deposits at 31 Dec 2021	Interest expense 31 Dec 2021	Deposits at 31 Dec 2020	Interest expense 2020
		N	Ν	N	Ν	N
Congregation of Holy Spirit (Spiritan University Nneochi)	Insider related	Former Director	-	-	3,631,071	-
Otunba Seni Adetu	Insider related	Former Director	-	-	339,194	-
Mr. Ernest Ebi	Insider related	Former Director	-	-	21,813,337	9,063,605
Mr. Mustafa Chike-Obi	Insider related	Current Director	14,060,896	-	30,109,472	-
Pastor Kings C. Akuma	Insider related	Current Director	416,139	29,462	273,038	14,845
Chief Charles Chidebe Umolu	Insider related	Former Director	-	-	30,068,483	93,181
Mr. Okeke Ezechukwu Michael	Insider related	Former Director	-	-	4,916,055	5,199
Alhaji Isa Inuwa	Insider related	Current Director	11,736,133	-	4,059,621	-
Mr. Alex Chinelo Ojukwu	Insider related	Former Director	12,760	35	12,490,084	30
Mr. Chidi Agbapu	Insider related	Current Director	14,414,318	15,373	2,109,998	824
Mr. Chinedu Okeke	Insider related	Current Director	10,377,866	26,796	263,160	1,339
Mr. Henry Obih	Insider related	Current Director	85,615,526	-	43,435,176	-
Mrs. Amaka Onwughalu	Insider related	Current Director	4,609,088	8,155	2,872,517	1,931
Chief Nelson C. Nweke	Insider related	Current Director	10,169,206	-	-	-
Mrs. Morohunke Bammeke	Insider related	Current Director	5,152,174	-	-	-
SUB-TOTAL			500,788,316	79,821	499,073,103	10,943,797
Transactions with Key Management Personnel	Insider Related		89,395,040	208,180	697,813,787	15,024,667
TOTAL			591,152,298	306,631	1,405,294,301	26,220,319

262



38.2 Loans and Advances/Interest Income from Related Parties

ntity Controlled by key anagement Personnel	Related party	Loan amount Outstanding	Interest Income	Loan amount Outstanding	Interest Income	Facility Type	Stat	tus
		31 Dec 2021	31 Dec 2021	31 Dec 2020	31 Dec 2020			
		N	N	N	N			
Incorporated Nigeria Limited	Mrs. Onome Olaolu	286,276,066	-	286,276,066	-	Finance Lease/Overdraft	Lost	
uipment Solutions And Logistics rvices Limited	Mr. Ik Mbagwu	767,029,435	-	767,029,435	-	Term Loan/Overdraft	Lost	
ncote Oil & Gas Ltd	Ichie (Dr.) Nnaeto Orazulike	171,488,694	36,529,050	195,969,649	6,561,945	Term Loan/Overdraft	Performing	
e Genesis Restaurant Ltd	Ichie (Dr.) Nnaeto Orazulike	99,480,920	20,216,367	131,553,820	20,939,484	Term Loan/Overdraft	Performing	
nesis Deluxe Cinemas	Ichie (Dr.) Nnaeto Orazulike	249,894,114	27,314,747	388,091,382	71,111,862	Term Loan	Performing	
nesis Hub Limited	Ichie (Dr.) Nnaeto Orazulike	24,065,543	2,981,289	134,665,894	33,866,230	Term Loan/Overdraft	Performing	
nesis Food Nigeria Ltd	Ichie (Dr.) Nnaeto Orazulike	948,504,359	93,644,223	1,003,690,087	102,019,598	Term Loan/Overdraft	Performing	
nesis Sojourner Ltd	Ichie (Dr.) Nnaeto Orazulike	1,257,489,470	73,878,297	1,460,300,633	148,126,143	Term Loan/Overdraft	Performing	
anchions Nigeria Ltd	Ichie (Dr.) Nnaeto Orazulike	254,102,898	51,962,859	400,000,000	-	Term Loan/Overdraft	Performing	
hn Holt Plc	Chief Christopher Ezeh	-	-	832,170,502	4,634,766	Term Loan	Performing	
Z Petroleum Limited	Mr. Alex Ojukwu	11,362,245,775	859,823,881	4,099,071,134	66,814	Term Loan/Overdraft	Performing	
ric Int'l Tech and Trade Limited	Mr. Ernest Ebi	1,200,000,000	70,793,922	1,600,000,000	165,207,613	Term Loan	Performing	
ngote Industries Limited	Mr. Ernest Ebi	53,906,742,317	7,333,428,562	59,735,617,405	13,739,472,864	Term Loan	Performing	
ngote Fertilizer Ltd	Mr. Ernest Ebi	25,256,729	20,426,626	132,346,647	-	Term Loan	Performing	
ngote Oil Refining Company Ltd	Mr. Ernest Ebi	4,750,000,000	246,156,902	5,025,241,607	440,990,344	Term Loan	Performing	
angote Cement Plc -Obajana Plant	Mr. Ernest Ebi	21,244,030,777	1,352,649,082	3,633,810,371	-	Term Loan	Performing	
ngote Agro Inputs Limited	Mr. Ernest Ebi	-	-	91,417,369	-	Term Loan	Performing	
ngote Sugar Refinery Plc	Mr. Ernest Ebi	48,871,688	10,141,523	86,415,855	-	Term Loan	Performing	
nderville Limited	Chief Christopher Ezeh	-	-	20,613,032	3,787,943	Term Loan/Overdraft	Performing	
B-TOTAL		96,595,478,786	10,199,947,330	80,024,280,888	14,736,785,606			

264



Notes To The Financial Statements

ntity Controlled by key anagement Personnel	Related party	Loan amount Outstanding	Interest Income		Loan amount Outstanding	Interest Income	Interest Income Eacility Type	Interest Income Eacility Type Status
		31 Dec 2021	31 Dec 2021		31 Dec 2020			
		N	N		N			
Related party	Key management personnel							
Onyeali-Ikpe NnekaChinwe	Managing Director	167,968,178	5,058,815	213,125	213,125,819	213,125,819 7,451,335	213,125,819 7,451,335 Term Loan/Credit Card	213,125,819 7,451,335 Term Loan/Credit Card Performing
Hassan Imam Galadanchi	Executive Director	115,219,658	4,728,132	131,388	131,388,570	131,388,570 3,798,150	131,388,570 3,798,150 Term Loan/Credit Card	131,388,570 3,798,150 Term Loan/Credit Card Performing
Kevin Chukwuma Ugwuoke	Executive Director	122,391,885	3,635,475	36,20	36,206,119	36,206,119 1,665,412	36,206,119 1,665,412 Term Loan/Credit Card	36,206,119 1,665,412 Term Loan/Credit Card Performing
Kenneth Onyewuchi Opara	Executive Director	126,870,555	4,323,178	-	-		Term Loan/Credit Card	Term Loan/Credit Card Performing
Kings Chukwu Akuma	Non Executive Director	1,855,565	998,180	11,089	11,089,180	11,089,180 820,750	11,089,180 820,750 Credit Card	11,089,180 820,750 Credit Card Performing
Chidozie Bethram Agbapu	Non Executive Director	88,034,188	10,428,277	-	-		Overdraft	Overdraft Performing
Kennedy Onyeali Ikpe	Related Party	513	35,974	-	-		Credit Card	Credit Card Performing
Reginald U. Ihejiahi	Former Director	2,775,224	1,552,812		-		Credit Card	Credit Card Performing
Ikemefuna A. Mbagwu	Former Director	194,388	85,139	-	-		Credit Card	Credit Card Performing
Ichie Nnaeto Orazulike	Former Director	1,651,924	983,275	4,913	4,913,135	4,913,135 2,586,952	4,913,135 2,586,952 Credit Card	4,913,135 2,586,952 Credit Card Performing
Chief Charles Chidebe Umolu	Former Director	92,479	10,880	-	-		Credit Card	Credit Card Performing
Okonkwo Nnamdi John	Former Director	97,041,180	5,786,792	112,969	112,969,326	112,969,326 12,325,851	112,969,326 12,325,851 Term Loan/Credit Card	112,969,326 12,325,851 Term Loan/Credit Card Performing
Odinkemelu Aku	Former Director	86,820,472	3,221,567	96,46	96,467,191	96,467,191 5,382,522	96,467,191 5,382,522 Term Loan	96,467,191 5,382,522 Term Loan Performing
Adegbolahan Simisola Joshua	Former Director	119,579,493	4,772,549	144,86	144,865,952	144,865,952 1,374,458	144,865,952 1,374,458 Term Loan	144,865,952 1,374,458 Term Loan Performing
Obaro Alfred Odeghe	Former Director	172,957,865	11,072,424	205,29	205,294,554	205,294,554 5,964,961	205,294,554 5,964,961 Term Loan/Credit Card	205,294,554 5,964,961 Term Loan/Credit Card Performing
Yahaya Umar Imam	Former Director	34,331,844	3,905,910		-		Overdraft/Credit Card	Overdraft/Credit Card Performing
Chijioke Ugochukwu	Former Director	-	-	29,790	29,790,057	29,790,057 4,125,329	29,790,057 4,125,329 Term Loan/Credit Card	29,790,057 4,125,329 Term Loan/Credit Card Performing
Nnamdi I. Oji	Former Director	-	-		-	- 421,728	- 421,728 Term Loan/Credit Card	- 421,728 Term Loan/Credit Card Performing
Alex Chinelo Ojukwu	Former Director	-	-		-	- 184,072	- 184,072 Term Loan/Credit Card	- 184,072 Term Loan/Credit Card Performing
Mohammed Balarabe	Former Director	-	-	-	-	- 1,363,049	- 1,363,049 Term Loan/Credit Card	- 1,363,049 Term Loan/Credit Card Performing
SUB-TOTAL		1,137,785,410	60,599,380	986,109	986,109,904	986,109,904 47,464,569	986,109,904 47,464,569	986,109,904 47,464,569
TOTAL		97,733,264,197	10,260,546,710	81,010,3	81,010,390,791	81,010,390,791 14,784,250,175	81,010,390,791 14,784,250,175	81,010,390,791 14,784,250,175



38.3 Bank Guarantees in Favour of Key Management Personnel

		December 2021		
Beneficiary Name	Related Entity	Name Of Related Party	Position In Bank	Amount (N)
BOI	Genesis Deluxe Cinemas	Ichie (Dr.) Nnaeto Orazulike	Former Director	27,450,973.76
BOI	Genesis Foods Nigeria Limited	Ichie (Dr.) Nnaeto Orazulike	Former Director	808,825,277.56
BOI	Genesis Sojourner Limited	Ichie (Dr.) Nnaeto Orazulike	Former Director	1,233,111,319.14
Flour Mills of Nig.	Genesis F&B Nig. Limited - OPS A-C	lchie (Dr.) Nnaeto Orazulike	Former Director	25,000,000.00
				2,094,387,570

December 2020						
Beneficiary Name	Related Entity	Name Of Related Party	Position In Bank	Amount (N)		
BOI	Genesis Sojourner Limited	Ichie (Dr.) Nnaeto Orazulike	Former Director	1,456,514,337		
BOI	Genesis Deluxe Cinemas-Gateway Abuja	lchie (Dr.) Nnaeto Orazulike	Former Director	81,653,454		
BOI	Genesis Deluxe Cinemas A/C 2 (Imprest)	Ichie (Dr.) Nnaeto Orazulike	Former Director	318,272,350		
Resilient Africa Real Estate Limited	Genesis Deluxe Cinemas (Revenue) Warri	Ichie (Dr.) Nnaeto Orazulike	Former Director	5,503,208		
Continental Oil And Gas Limited	Hedo-Bec Engineering & Construction Limited	Pastor Kings C. Akuma	Non-Executive Director	504,000,000		
Flour Mills Of Nig	The Genesis Restaurant Limited	Ichie (Dr.) Nnaeto Orazulike	Former Director	25,000,000		
BOI	Genesis Foods Nigeria Limited	Ichie (Dr.) Nnaeto Orazulike	Former Director	973,522,817		
National Universities Commission (NUC)	Congregation Of The Holy Spirit (Spiritan University Nneochi)	lchie (Dr.) Nnaeto Orazulike / Mrs. Pauline Odinkemelu	Former Directors	200,000,000		
				3,564,466,165		

38.4 Key Management Compensation

	31 December 2021	31 December 2020
	N'million	N'million
Salaries and other short-term employee benefits (Executive directors only)	362	486
Pension cost	11	14
Post-employment benefits paid- Gratuity	-	-
Post-employment benefits paid- Retirement	-	-
Other employment benefits paid	153	176
	526	676

39. Employees

The number of persons employed by the Bank during the year was as follows:

	31 December 2021	31 December 2020
Executive Directors	5	7
Management	433	412
Non-management	2,536	2,526
	2,974	2,945

The number of employees of the Bank, other than directors, who received emoluments in the following ranges (excluding pension contributions and certain benefits) were:

1300,000 - N2,000,000	
I2,000,001 - N2,800,000	
I2,800,001 - N3,500,000	
13,500,001 - N6,500,000	
16,500,001 - N7,800,000	
17,800,001 - N10,000,000	
110,000,001 and above	

268

31 December 2021	31 December 2020
9	15
12	6
806	773
1,185	1,257
330	274
318	344
314	276
2,974	2,945



40. Directors' Emoluments

Remuneration paid to the Bank's Executive and Non-Executive directors (excluding certain allowances) was:

	2021	2020
	N'million	N'million
Fees and sitting allowances	116	92
Executive compensation	196	437
Other director expenses	172	260
	484	789

Fees and other emoluments disclosed above include amounts paid to:				
Chairman	28	28		
Highest Paid Director	110	110		

The number of directors who received fees and other emoluments (excluding pension contributions and certain benefit) in the following ranges was:

	2021	2020
Below N1,000,000	-	-
N1,000,000 - N2,000,000	-	-
N2,000,001 - N3,000,000	-	-
N5,500,001 - and above	14	14
	14	14

41. Compliance With Banking Regulations

41.1 The Directors are of the opinion that the financial statements of the Bank is in compliance with the Bank and Other Financial Institutions Act, 2020 and all relevant CBN circulars, except for the contraventions below which attracted penalties during the Period ended 31 December 2021.

Schedule Of Regulatory Contraventions As At 31 December 2021	Amount
Nature Of Contravention	(N'000)
Penalty - late returns - CBN	900
Penalty - Cryptocurrency Infraction - CBN	14,286
Penalty - Excess Bank charges - CBN	5,000
Penalty - Credit Policy manual Infraction - CBN	5,150
Penalty - Fx trade Infraction - CBN	60,000
	85,336

Schedule Of Regulatory Contraventions As

Nature Of Contravention

Penalty for FX Infraction in textile importatio Penalty for substituting OMO BILL Prior to N Penalty for FX Infraction in textile importation Sanction on trade Infraction by the Bank FX Infraction - CBN

41.2 In line with circular FDR/DIR/CIR/GEN/01/20, the returns on customers' complaints for the period ended 31 December 2021 is set as below:

S/N	Description	Number		Number Amount Claimed		Amount I	Refunded
		Dec 2021	Dec 2020	Dec 2021	Dec 2020	Dec 2021	Dec 2020
				Million	Million	Million	Million
1	Pending complaints b/f	60	79	2,002	19,964	N/A	N/A
2	Received complaints	907,715	1,217	40,812	8,454	N/A	N/A
3	Resolved complaints	852,866	1,233	41,272	26,340	1,718	595
4	Unresolved complaints escalated to CBN	2	3	91	76	N/A	N/A
5	Unresolved complaints pending with the Bank c/f	54,909	60	1,542	2,002	N/A	N/A

41.3 Whistle Blowing Policy

The Bank complied with the CBN circular of May 2014 - FPR/DIR/GEN/01/004 code of Corporate Governance for Banks and Discount Houses in Nigeria and Guidelines for Whistle Blowing Policy in Nigeria for the period ended 31 December 2021.

42. Gender Diversity

31 December 2021						
	Wom	Women Men				
	Number	%	Number	%		
Board Members	3	21%	11	79%	14	
Management staff (AGM & Above)	11	26%	32	74%	43	
Total	14		43		57	
31 De	ecember 202	0				
	Wom	en	Me	n	Total	
	Number	%	Number	%		
Board Members	2	14%	12	86%	14	
Board Members Management staff (AGM & Above)		14% 21%	12 30	86% 79%	14 38	

At 31 December 2020	Amount
	(N'000)
on as directed by CBN	2,000
Maturity by the Bank	2,000
n as directed by CBN	410,000
	500
	32,400
	446,900



43. Statement Of Prudential Adjustments

(a) Provisions under prudential guidelines are determined using the time-based provisioning specified by the revised Prudential Guidelines issued by the Central Bank of Nigeria. This is at variance with the expected credit loss (ECL) model required under IFRS 9. As a result of the differences in the methodology/provision, there will be variances in the impairments provisions required under the two methodologies.

Paragraph 12.4 of the revised Prudential Guidelines for Deposit Money Banks in Nigeria stipulates that Banks would be required to make provisions for loans as prescribed in the relevant IFRS when IFRS is adopted. However, Banks would be required to comply with the following.

Transfer to Regulatory Risk Reserve

The regulatory body Central Bank of Nigeria (CBN) and the Nigerian Deposit Insurance Commission (NDIC) stipulates that provisions recognized in the statement of profit or loss account shall be determined based on the requirements of IFRS (International Financial Reporting Standards). The IFRS provisions should be compared with provisions determined under prudential guidelines and the expected impact/changes in retained earnings should be treated as follows:

- (i) Prudential Provisions is greater than IFRS provisions; transfer the difference from the retained earnings to a non-distributable regulatory reserve.
- (ii) Prudential Provisions is less than IFRS provisions; the excess charges resulting should be transferred from the regulatory reserve account to the retained earnings to the extent of the non-distributable regulatory reserve previously recognized.
- (b) The non-distributable reserve is classified under Tier 1 as part of the core capital for the purpose of determining capital adequacy.

In the guidelines to IFRS implementation, the Central Bank of Nigeria (CBN) directed banks to maintain a regulatory credit risk reserve in the event that the impairment on loans determined using the CBN prudential guideline is higher than the impairment determined using IFRS principles. As a result of this directive, the Bank holds credit risk reserves of N27.4billion as at 31 December 2021.

Transfer to regulatory reserve

Prudential provision:

Specific provision

General provision

Provision for other assets

Provision for litigations and claims

Provision for investments

Provision for off-balance sheet exposure

Total prudential provision (A)

IFRS provision:

Specific impairment (see note 22)

Collective impairment

Provision for other assets (see note 28)

Provision for litigations and claims (see note 3

Provision for investments (see note 24)

Provision for off-balance sheet exposure

Total IFRS provision (B)

Difference between prudential and IFRS

Movement in Non-Distributable Regulatory Risk

Opening balance in RRR

Net changes in the year

Balance in RRR at the end of the year

	31 December 2021	31 December 2020
	N'million	N'million
	47,595	55,926
	56,871	17,957
	2,669	1,575
	-	623
	-	2,041
	-	904
	107,135	79,026
	28,690	36,539
	45,441	30,979
	1,648	1,575
31)	623	623
	1,517	2,041
	1,776	904
	79,694	72,661
	27,440	6,365
Reserve (RRR)		
	6,365	13,897
	21,075	(7,532)
	27,440	6,365



44. Maturity Analysis Of Assets And Liabilities

Maturity analysis of assets and liabilities analysed according to when they are expected to be recovered or settled.

As at 31 l	December 2021		
	Maturing within	Maturing after	Total
	12 months	12 months	
ASSETS	N'million	N'million	N'million
Cash and Cash equivalents	219,253	-	219,253
Restricted balances with central bank	-	686,097	686,097
Loans and advances to customers	663,151	995,261	1,658,412
Derivative financial assets	49,574	-	49,574
Investments:			
Financial assets at fair value through profit or loss	4,749	458	5,207
Debt instruments at fair value through other comprehensive income	75,236	24,773	100,009
Equity instruments at fair value through other comprehensive income	-	26,207	26,207
Debt instruments at amortised cost	246,925	194,527	441,452
Other assets	45,287	13,096	58,383
Right-of-use assets	-	39,440	39,440
Property, Plant and equipment	-	1,477	1,477
Intangible assets	-	3,968	3,968
TOTAL ASSETS	1,304,176	1,985,305	3,289,479
LIABILITIES	N'million	N'million	N'million
Deposits from customers	125,556	1,899,250	2,024,806
Derivative financial liability	425		425
Current income tax payable	3,899	-	3,899
Other liabilities	76,998	413,757	490,755
Provision	3,413	-	3,413
Debt issued and other borrowed funds	22,863	445,550	468,413
TOTAL LIABILITIES	233,154	2,758,556	2,991,710

As at 31 Dece	mber 2020		
	Maturing within	Maturing after	Total
	12 months	12 months	
ASSETS	N'million	N'million	N'million
Cash and Cash equivalents	328,493	-	328,493
Restricted balances with central bank	-	540,129	540,129
Loans and advances to customers	420,782	905,324	1,326,106
Derivative financial assets	7,072	-	7,072
Investments:			
 Financial assets at fair value through profit or loss 	16,624	30,494	47,118
 Debt instruments at fair value through other comprehensive income 	189,473	76,507	265,980
 Equity instruments at fair value through other comprehensive income 	-	17,685	17,685
- Debt instruments at amortised cost	62,350	75,454	137,804
Other assets	42,105	2,275	44,380
Property, Plant and equipment	-	1,652	1,652
Right-of-use assets	-	38,446	38,446
Intangible assets	-	3,283	3,283
TOTAL ASSETS	1,066,899	1,691,249	2,758,148
LIABILITIES			
Deposits from customers	1,699,026	-	1,699,026
Derivative financial liabilities	1,143	-	1,143
Current income tax liability	2,307	-	2,307
Other liabilities	157,400	359,693	517,093
Provision	3,452	623	4,075
Debt issued and other borrowed funds	51,409	209,562	260,971
TOTAL LIABILITIES	1,914,737	569,878	2,484,615

Investments:

- Financial assets at fair profit or loss
- Debt instruments at fa through other comprel
- Equity instruments at through other comprel
- Debt instruments at ar

TOTAL ASSETS

LIABILITIES



45. Reclassifications

During the year, Cash and Balance with Central Bank of Nigeria(CBN) was separated into Cash and Cash Equivalent, and Balances with Central Bank of Nigeria as line items in the Statement of Financial Position to reflect best practice. This was done to comply with IAS 1 and the requirement of Financial Reporting Council of Nigeria (FRCN).

46. Restatements

There were no significant events requiring restatements during the reporting period which could have had a material effect on the financial position of the Bank as at 31 December 2021 and on the profit or loss and other comprehensive income for the period then ended.

47. Events after reporting period

(a) Finance Act 2021

The Finance Act was signed into Law on 31 December, 2021, with an effective date of 1 January, 2022. The signing into law of the Finance bill on 31 December 2021 qualifies as an adjusting event as the bill had been in existence at the end of the financial year. In view of this development, the Bank has reviewed the provisions of the Act ,reflected its impact. There were no material adjustments requiring restatement of the financial estimates disclosed in the Financial statement in line with the relevant provisions of the Finance Act. The Impacts were recognized in Note 16 includes recognition of National Agency for science and engineering infrastructure of 0.25% (N95million); Note 16 D the extension of minimum tax assessment at 0.25% of Gross Earning Income from the provision of Finance Act 2020 as against 0.5% applicable before Finance Act 2020 and Note 16g - Tertiary Education Tax (TET) amended by Finance Act 2021 to 2.5% from 2%.

(b) Other events

Management has assessed the impact of the Covid-19 variants on the going concern of the Bank and has concluded that the use of the going concern concept is appropriate and that the Bank will be able to recover its assets and discharge its liabilities in the foreseeable future.

On IBOR reform, Bank is working with leading experts to assess the impact of IBOR transition on products and financial instruments based on exposure, maturity profile, and product features, as well as the impact on legal contracts to determine the potential need for base rate and fallback language amendment, re-pricing, repapering, and client outreach.

The team has developed a robust communication plan to engage with customers and ensure they understand this transition and its significance Client relationship managers are also prepared to further support our customers on inquiries regarding the LIBOR transition.

Russia/Ukraine war, Management has assessed the impact of the Russia/Ukraine situation on the entity as well as the going concern of the Bank and has concluded that it does not have any immediate impact on the business.

Value Added **Statements**

For the year ended 31 December 2021

Interest and similar income

Interest and similar expense

Bought in services

Value added

Distribution

Employees:

Salaries and benefits

Shareholders:

Dividend paid during the year

Government:

- Income tax
- Tertiary education tax
- Police trust fund levy
- Capital gain tax
- Information technology levy

The future:

- Asset replacement (depreciation and amortisation)
- Profit retained for the year (transfers to reserves)

Value added represents the additional wealth the Bank has been able to create by its own and its employees' efforts. This statement shows the allocation of the wealth among the employees, shareholders, government and the portion re-invested for creation of more wealth.

2021		2020	ס
N'million	%	N'million	%
203,564	271	176,753	270
(108,687)	(145)	(72,630)	(111)
94,877	127	104,123	159
(19,891)	(27)	(38,702)	(59)
74,986	100	65,421	100
23,470	38	25,367	39
6,372	8	5,793	9
625	1	514	1
1,384	2	608	1
2	0	1	-
-	-	-	-
381	1	281	0
7,174	10	6,207	9
35,579	47	26,650	41
74,986	100	65,421	100



Five-Year Financial Summary

Financial Position	As at 31 Dec 2021	As at 31 Dec 2020	As at 31 Dec 2019	As at 31 Dec 2018	As at 31 Dec 2017
	N'million	N'million	N'million	N'million	N'million
Assets:					
Cash and Cash equivalents	219,253	328,493	259,915	246,950	140,895
Restricted balances with central bank	686,097	540,129	343,346	249,614	181,017
Loans and advances to customers	1,658,412	1,326,106	1,126,974	849,880	768,737
Derivative financial assets	49,574	7,072	-	-	-
Investments:					
Financial assets at fair value through profit or loss	5,207	47,118	45,538	14,052	20,639
Debt instruments at fair value through other comprehensive income	100,009	265,980	134,846	157,639	-
Equity instruments at fair value through other comprehensive income	26,207	17,685	14,536	9,977	-
Debt instruments at amortised cost	441,452	137,804	118,569	118,662	-
Available for sale	-	-	-	-	76,815
Held to maturity	-	-	-	-	108,784
Other assets	58,383	44,380	28,756	35,124	43,194
Property, plant and equipment	39,440	38,446	38,392	36,909	38,504
Right-of-use assets	1,477	1,652	1,529	-	-
Intangible assets	3,968	3,283	1,636	1,076	629
Total Assets	3,289,479	2,758,148	2,114,037	1,719,883	1,379,214
Liabilities					
Deposits from customers	2,024,806	1,699,026	1,225,213	979,413	775,276
Derivative financial liabilities	425	1,143	-	-	-
Current income tax payable	3,899	2,307	2,339	1,609	1,445
Other liabilities	490,755	517,093	397,074	300,335	185,154
Provision	3,413	4,075	3,795	3,343	2,745
Debts issued and other borrowed funds	468,413	260,971	251,586	240,767	213,233
Total Liabilities	2,991,710	2,484,615	1,880,007	1,525,467	1,177,853
Equity					
Share capital	14,481	14,481	14,481	14,481	14,481
Share premium	101,272	101,272	101,272	101,272	101,272
Retained earnings	67,716	66,700	43,642	37,133	23,372
Statutory reserve	44,343	39,006	35,008	30,744	27,305
Small scale investment reserve (SSI)	764	764	764	764	764
Non-distributable regulatory reserve (NDR)	27,440	6,365	13,897	408	28,837
Fair value reserve/ Remeasurement reserve	34,644	39,615	20,969	7,038	5,330
			3,997	2,576	-
AGSMEIS reserve	7,109	5,330	5,557	2,570	
AGSMEIS reserve Total Equity	7,109 297,769	273,533	234,030	194,416	201,361

Statement Of Profit Or Loss And Other Comprehensive Income For The Year Ended

	As at 31 December 2021	As at 31 December 2020	As at 31 December 2019	As at 31 December 2018	As at 31 December 2017
	N'million	N'million	N'million	N'million	N'million
Operating income					
Net interest income	94,877	104,123	83,055	73,356	68,141
Impairment charge for credit losses	(7,035)	(16,858)	5,292	(4,215)	(11,315)
Net interest income after impairment charge for credit losses	87,842	87,265	88,347	69,141	56,826
Commission and other operating income	33,681	30,566	33,971	31,422	29,151
Modification loss on financial asset	-	-	-	-	-
Other operating expenses	(83,458)	(89,777)	(91,965)	(75,474)	(66,764)
Profit before income tax	38,066	28,054	30,353	25,089	19,213
Income tax expense	(2,487)	(1,404)	(1,928)	(2,163)	(1,445)
Profit after tax	35,579	26,650	28,425	22,926	17,768
Other comprehensive income	(4,971)	18,646	14,375	(2,207)	3,110
Total comprehensive income for the year	30,608	45,296	42,800	20,719	20,878
Per share data in kobo:					
Earnings per share (basic & diluted)	123k	92K	98k	79k	31k
Net assets per share	1,028k	944K	808k	671k	695k

Note:

The earnings per share have been computed on the basis of the profit after tax and the number of issued shares as at year end. Net assets per share have been computed based on the net assets and the number of issued shares

Net assets per share have been computed based or at year end.

278








Your Child's Future Is Safe With Sweeta

Open A Sweeta Today

Give your child a great start to life with an account that helps you save for the future. Enjoy extra benefit in our Loyalty Scheme with an opportunity to earn a share from over N50m School Fees **Support** in Loyalty Reward every year.





"

The Board and Management of Fidelity Bank Plc recognise that effective shareholder engagement and dialogue can and often leads to improved corporate policies, more sustainable business practices, and greater transparency and responsibility.

"

We Are Fidelity. We Keep Our Word

Call 0700 3433 5489 true.serve@fidelitybank.ng



Fidelity Bank Plc FOLLOW US: 👔 🍞 🤖 🙆 🕒 www.fidelitybank.ng





Stakeholders' Engagement

Introduction

The Board and Management of Fidelity Bank Plc recognise that effective shareholder engagement and dialogue can and often leads to improved corporate policies, more sustainable business practices, and greater transparency and responsibility. The Bank is therefore open to change especially if same has the potential to enhance the sustainability of our business by minimizing risk and protecting shareholder value.

Share Capital Structure

The Bank's Authorised Share Capital as at December 31, 2021 was N16.000.000.000.00 (Sixteen Billion Naira), divided into 32.000.000 (Thirty-two Billion) ordinary shares with a nominal value of 50 kobo each. The shares are guoted on the Nigerian Exchange Group.

Paid up share capital currently stands at N14,481,292,846 divided into 28,962,585,692 shares. The Bank's shares are held by Nigerian citizens and corporations. The Bank currently has about 397,327 shareholders.

Relations with Shareholders

The Bank is committed to building and maintaining constructive and long-lasting relationships with shareholders and other stakeholders through regular meetings, forums and targeted group engagements. The Board recognizes the importance of a dual-way communication channel with the Bank's shareholders. The general meeting which is the primary avenue for interaction between the Shareholders, Management and the Board, is utilized effectively for this purpose.

The Board ensures that all shareholders are treated fairly, given equal access to information about the Bank as well as notices of shareholders' meetings. General meetings are conducted in an open manner allowing for free discussions on all issues on the agenda. The Board also ensures that the venue of the general meeting is accessible and that shareholders are not disenfranchised from attending the meeting on account of choice of venue.

As a result, the Bank's Annual General Meetings are well attended and shareholders who are unable to attend are encouraged to use the proxy cards sent with the Notice of Meeting. Proceedings at general meetings are monitored by the representatives of the Central Bank of Nigeria, Securities and Exchange Commission and the Nigerian Exchange Group, amongst others.

Fidelity believes that the key to positive engagement is for the Board and stakeholders, including shareholders, customers and analysts, to interact in a way that is mutually beneficial, promotes constructive dialogue and ensures that legitimate concerns are raised and addressed. Thus apart from the statutory general meetings, other engagement forums offer an opportunity for shareholders and other stakeholders to deliberate and seek understanding of the Bank's financial results and strategic direction.

These consultations enable the Board and Management of the Bank understand the expectations of shareholders concerning the Bank's overall financial performance and future plans. Feedback from shareholder engagements assist in guiding the implementation of the Bank's corporate objectives. Furthermore, the guarterly, half-yearly and annual financial results are published in widely read national newspapers as well as on the Bank's website - www.fidelitybank.ng.

Protection of Shareholders' Rights

The Board ensures that Shareholders' rights are protected. In particular, the right to attend and vote at general meetings is effectively maintained without restrictions. All shareholders are treated equally regardless of size of their shareholding or status. The Board also ensures that the Bank promptly renders to shareholders, documentary evidence of their ownership interest in the Bank.

Investor Relations Desk

The Bank has a robust Investor Relations Team that, in liaison with the Company Secretary, engages individual Shareholders, Institutional Investors, Fund Managers and Analysts. The Team, on a regular basis, publishes information on the Bank's strategic direction and provides in-depth analysis of published financial results and performance targets of the Bank through several channels including:

- Investors/Analysts Conference Calls.
- One-on-One Meetings with Investors/Analysts.
- Press Releases.
- Financial Results Presentations. _
 - Investor Conferences.
 - Non-Deal Roadshows.
 - Newspaper Publications.
 - Investor Relations Portal on the Bank's website.
 - Annual Report and Accounts.

The Team has an annual programme of meetings with institutional investors. Management participates actively in these meetings and the Bank is able to develop an understanding of issues that are of concern to investors.

Fidelity continues to raise the level of its activities to enhance information disclosure with focus on disclosure of business and financial information and creating opportunities for dialogue, while taking into consideration the needs and expectations of our shareholders, investors and all stakeholders.

Investor Presentations which are prepared on a bi-annual basis are published on the Investor Realtions Section of the Bank's website. The Section also hosts Frequently Asked Questions (FAQs) to enable stakeholders obtain answers to critical questions.

Interested stakeholders may contact our Investor Relations Team on:

Telephone: +234 700 3433 5489 Email: info.investor@fidelitybank.ng Website: www.fidelitybank.ng



Share Capital History

Year	Authorized (Additional) N	Authorized (Cumulative) N	Issued And Fully Paid (Additional) N	lssued And Fully Paid (Cumulative) N	Consideration
1988	3,000,000	3,000,000	1,865,000	1,865,000	Cash
1989	9,000,000	12,000,000	5,822,000	7,687,000	Bonus/Cash
1989	-	12,000,000	-	7,687,000	-
1990	3,000,000	15,000,000	1,153,050	8,840,050	Bonus/Cash
1991	25,000,000	40,000,000	4,959,950	13,800,000	Bonus/Cash
1992	20,000,000	60,000,000	13,800,000	27,600,000	Cash
1993	40,000,000	100,000,000	12,703,000	40,303,000	Bonus/Cash
1994	50,000,000	150,000,000	51,830,000	92,133,000	Bonus/Cash
1995	-	150,000,000	21,737,000	113,870,000	Bonus
1997	650,000,000	800,000,000	272,247,000	386,117,000	Bonus/Cash
1998	-	800,000,000	151,472,000	537,589,000	Bonus/Cash
2000	700,000,000	1,500,000,000	6,458,920	544,047,920	Cash
2001	-	1,500,000,000		544,047,920	
2001	500,000,000	2,000,000,000	272,023,960	816,071,880	Bonus
2002	-	2,000,000,000	36,501,911	852,573,791	Cash
2003	-	2,000,000,000	336,602,981	1,189,176,772	Cash
2004		2,000,000,000	344,554,220	1,533,730,992	Bonus/Cash
2004	4,000,000,000	6,000,000,000	519,088,134	2,052,819,126	Bonus
2005	2,000,000,000	8,000,000,000	2,222,101,272	4,274,920,398	Cash
2005	2,000,000,000	10,000,000,000	3,956,922,658	8,231,843,056	Merger/Cash
2007	2,500,000,000	12,500,000,000	249,449,790	8,481,292,846	Rights
2007	3,500,000,000	16,000,000,000	6,000,000,000	14,481,292,846	Public Offer

Unclaimed **Dividend Report**

Unclaimed Dividend As At December 31, 2021

Payt. No	Amount Of Dividend Declared N	Total Div. Paid (Jun 30 - Dec. 31, 2021) N	Total Div. Paid Up To June 31, 2021 N	Total Div. Paid Up To December 31, 2021 N	Date Of Payment	Unclaimed Dividend N	Total Amount Returned To Company After 15 Months
-	1,303,865,866.04	ı	1,219,500,319.81	1,219,500,319.81	04/01/2010	-0.00	84,365,546.23
7	651,932,933.02	237,072.24	576,835,985.61	577,073,057.85	13/08/2010	-664,709.89	75,524,585.06
М	3,649,285,797.30	254.47	3,510,905,562.08	3,510,905,816.55	29/04/2011	145,593.85	138,234,386.90
4	3,649,285,796.40	1,921.35	3,519,719,737,13	3,519,721,658.48	09/05/2012	316,897.16	129,247,240.76
IJ	5,492,037,855.15	1,288.38	5,300,573,062.71	5,300,574,351.09	21/05/2013	1,193,637.10	190,269,866.96
9	3,661,087,989.94	757,898.86	3,300,364,638.21	3,301,122,537.07	02/05/2014	-956,388.34	360,921,841.21
7	4,722,504,209.50	114,347.84	4,330,169,061.87	4,330,283,409.71	07/05/2015	12,790,405.87	379,430,393.91
00	4,197,866,869.25	56,396.93	3,815,013,404.06	3,815,069,800.99	05/05/2016	28,073,533.74	354,723,534.52
0	3,671,368,473.32	271,834.12	3,178,017,940.21	3,178,289,774.33	04/05/2017	-860,483.18	493,939,182.17
10	2,867,295,983.51	54,005.79	2,456,561,224.57	2,456,615,230.36	25/05/2018	39,566,506.20	371,114,246.95
11	2,884,492,658.99	591,108.09	2,256,779,769.37	2,257,370,877.46	4/26/2019	54,032,463.19	573,089,318.34
12	5,250,154,407.50	7,256,369.25	3,158,659,216.88	3,361,164,369.60	30/04/2020	188,694,287.94	1,700,295,749.96
13	5,769,836,357.81	415,193,913.97	2,683,134,676.54	3,098,328,590.51	30/04/2021	2,671,507,767.30	
14	5,250,154,407.50	7,256,369.25	2,542,950,929.10	2,550,207,298.35	4/30/2020	2,699,947,109.15	ı
15	5,250,154,407.50	7,256,369.25	2,542,950,929.10	2,550,207,298.35	4/30/2020	2,699,947,109.15	
16	5,250,154,407.50	7,256,369.25	2,542,950,929.10	2,550,207,298.35	4/30/2020	2,699,947,109.15	I
	47,771,015,197.73			39,926,019,793.82		2,993,839,510.93	4,851,155,892.97

284



Recommendations & Explanatory Notes

Relating To The Business To Be Conducted At The 34th Annual General Meeting On May 5, 2022

Resolution 1

To lay before the members, the Audited Financial Statements for the year ended December 31, 2021, the Reports of the Directors, External Auditors and Audit Committee thereon.

Rationale:

Section 388(1) of the Companies and Allied Matters Act (CAMA), 2020 requires the Directors to lay before the Shareholders in General Meeting each year, the Company's Financial Statements which have been prepared by them in compliance with Section 404(1) of CAMA.

The Financial Statements include the Statement of Profit or Loss and Other Comprehensive Income, Statement of Financial Position, Notes to the Accounts, Five Year Financial Summary, Report of the Directors as well as the Reports of the Independent Auditors and Statutory Audit Committee.

The Financial Statements are prepared in compliance with specific regulatory requirements and accounting standards issued from time to time by the Nigerian Accounting Standards Board and present a true and fair view of the Company's business undertaking during the period under review.

The Directors Report contains important information on the financial performance of the Company, the amount (if any) recommended for payment as Dividend, details of the persons who held office as Directors during the year and the Directors' interest (direct or indirect) in the shares of the Company, amongst others.

The Chairman will therefore lay the Audited Financial Statements of the Company for the year ended December 31, 2021 before the Members at the Annual General Meeting.

During the meeting, representatives of the independent External Auditors, the Board appraisal consultants and the Statutory Audit Committee will also present their respective Reports and recommendations to Shareholders, as these form part of the Financial Statements.

Request:

Shareholders are requested to approve the resolution to lav before the members, the audited Financial Statements for the year ended December 31, 2021, the Reports of the Directors, External Auditors and Audit Committee thereon.

Resolution 2

To declare a Dividend of 35 Kobo per Ordinary Share.

Rationale:

The Directors recommend payment of a dividend of 35 Kobo per ordinary share entitled thereto for the year ended December 31, 2021.

Section 426(3) of CAMA stipulates that the General Meeting has the power to approve or decrease the amount of dividend recommended by the Directors, but not to increase the said sum.

If the recommended dividend is approved, payment will be made on May 5, 2022 to Shareholders whose names are recorded in the Company's Register of Members at the close of business on April 22, 2022. Shareholders who have mandated their dividend to their bank accounts will be credited on the same date.

Request:

Shareholders are requested to vote in favour of the Resolution to declare a dividend of 35 Kobo per Ordinary Share, to enable the Directors pay the recommended dividend.

Resolution 3

To elect the following Directors who were appointed since the last Annual General Meeting:

- on November 18, 2021.
- 2022.

Rationale:

The following Directors retired from the Board of Directors of the Bank after the last Annual General Meeting:

- (i) retired from the Board on June 11, 2021.
- (ii) December 21, 2021.

In accordance with the Bank's Succession Planning Policy and in compliance with the provisions of CAMA the Board appointed a third Independent Non-Executive Director (Mrs. Morohunke Bammeke) and an Executive Director (Mr. Stanley Amuchie) who will be presented for election at the 34th Annual General Meeting.

Mrs. Morohunke Bammeke's appointment was done in compliance with Section 275(1) and 275(3) of CAMA. Section 275(1) stipulates that a public company shall have at least three independent directors while Section 275 (3) provides guidance on who qualifies as an independent director. Mrs Morohunke Bammeke has met the regulatory criteria for appointment as an Independent Non-Executive Director including the criteria stipulated by the Central Bank of Nigeria, the Securities and Exchange Commission (SEC), the Nigeria Code of Corporate Governance, CAMA 2020, as well as the Bank's Board Appointment and Directors' Selection Criteria Policy.

Mr. Stanley Amuchie was appointed in accordance with the Bank's Succession Planning Policy and Board Appointment and Directors' Selection Criteria Policy.

Both Directors appointments have been approved by the Central Bank of Nigeria. The new Directors bring to the Board robust multidimensional experience garnered from private and professional practice as detailed in their profiles below. This information is also available on the Bank's website at www.fidelitybank.ng.

(a). Mrs. Morohunke Bammeke was appointed as an Independent Non-Executive Director on August 5, 2021 and her appointment was approved by the Central Bank of Nigeria

(b). Mr. Stanley Amuchie was appointed as an Executive Director on December 20, 2021 and his appointment was approved by the Central Bank of Nigeria on January 27,

Mr. Gbolahan Joshua, Executive Director/Chief Operations and Information Officer

Mr. Obaro Odeghe, Executive Director Corporate Banking retired from the Board on



Profile of Morohunke Bammeke, Independent Non-Executive Director

Mrs. Morohunke Bammeke joined the Board of Fidelity Bank Plc as an Independent Non-Executive Director with effect from November 18, 2021. She is the Managing Director of Cedar Capital Consult Limited and an Independent Non-Executive Director of Saro Agrosciences Limited where she chairs the Audit. Risk and Finance Committee.

She has over thirty-two (32) years' experience in the financial services industry including cross-border exposure with proven expertise in diverse segments covering Information Technology, Banking Operations, Strategy, Business Origination, Corporate and Commercial Banking, Business and Financial Advisory, Internal Audit, Accounting, Pension Fund Administration and General Management.

She has held key leadership and management positions at notable institutions including GTBank Plc, GTBank UK Limited and First Bank of Nigeria Plc and was previously the Managing Director of GTBank UK Limited and Pensions Alliance Limited. She also served as an Independent Non-Executive Director of Palton Morgan Holdings Limited.

Mrs. Bammeke holds a Bachelor of Science degree (First Class) in Computer Science with Economics from the University of Ife, Nigeria (now Obafemi Awolowo University, Ile-Ife). She obtained a Master of Science degree in Management from London Business School, UK as a Sloan Research Fellow and British FCO Chevening Scholar.

She has attended leadership development programmes at world class institutions including INSEAD, France; IMD, Lausanne, Switzerland; IESE Business School, Spain and Harvard Business School, USA;.

She is a Chartered Information Systems Auditor (CISA), Fellow of the Institute of Chartered Accountants of Nigeria (ICAN) and holds a Prince2 Practitioner Certification in Project Management.

Profile of Stanley Amuchie, Executive Director

Stanley Amuchie is the Executive Director, Chief Operations and Information Officer. He joined the Board of Fidelity Bank on January 27, 2022 with impressive multi-functional work experience spanning banking, audit, risk management, corporate governance, quality control, operations and information technology, strategy, financial control, business and financial advisory, accounting, general management, business development and consulting, with over 23 years of experience in the banking and financial services industry.

Stanley commenced his professional career in September 1995 at Arthur Andersen (now KPMG Professional Services) where he served until February 2000, when he joined Zenith Bank Plc. He enjoyed a sterling career spanning over 18 years at Zenith Bank Plc which culminated in his appointment as Group Chief Financial Officer in July 2015 and Group Zonal Head in June 2018, a position he held until his exit in October 2018.

While at Zenith Bank, Stanley also served as Non-Executive Director on the Boards of Zenith Trustees Limited, Zenith Bureau De Change Limited and Zenith Nominees Limited and was Chairman of the Board of Directors of Zenith Securities Limited.

Between April 2019 and February 2021, Stanley was Chief Technical Consultant at Mint Financial Technologies Limited (now Mintyn Bank, a digital bank). He was appointed as a Technical Consultant to Fidelity Bank Plc in March 2021, a position he held until his appointment to the Board as an Executive Director. Stanley holds a Bachelor of Science Degree (First Class Honours) in Industrial Chemistry from the University of Benin, where he graduated as the Best Student in Industrial Chemistry. He obtained a Master of Science

Degree in Corporate Governance from Leeds Metropolitan University (now Leeds Beckett University) United Kingdom in 2014.

He has attended several leadership and executive development programmes at world-class business schools including INSEAD France, Harvard Business School and Lagos Business School. He is a Fellow of the Institute of Chartered Accountants of Nigeria (ICAN) and an Honorary Senior Member of the Chartered Institute of Bankers of Nigeria (CIBN).

Request:

Shareholders are requested to vote in favour of the resolution for election of the underlisted Directors of the Bank:

- (i) Mrs. Morohunke Bammeke, Independent Non-Executive Director.
- (ii) Mr. Stanley Amuchie. Executive Director, Chief Operations and Information Officer.

Resolution 4

Re-election of Mr. Mustafa Chike-Obi, Alhaji Isa Inuwa and Engr. Henry Obih as Non-Executive Director and Independent Non-Executive Directors respectively.

Rationale:

In accordance with Section 285 of CAMA 2020 and Article 95(1) of the Company's Articles of Association, one-third of the Non-Executive Directors for the time being (or the number closest to it) are required to retire from office at each Annual General Meeting and if eligible. offer themselves for re-election at the same meeting.

The Directors to retire by rotation every year are those who have served longest in office since their last election. To give effect to the foregoing provisions, Mr. Mustafa Chike-Obi, Alhaji Isa Inuwa and Engr. Henry Obih shall retire by rotation at the 34th Annual General Meeting and being eligible, have offered themselves for re-election. The Board confirms that a formal evaluation was conducted to assess the performance of these Directors and recommends their re-election.

The profile of the Directors standing for re-election are detailed below and also available on the Bank's website at www.fidelitybank.ng.

Profile of Mustafa Chike- Obi, Non-Executive Director

Mustafa Chike-Obi is the Executive Vice Chairman at Alpha African Advisory. He has over 41 years of experience in investment banking and the financial services sector, working with reputable global investment banking and asset management firms. He provides overall leadership at Alpha African Advisory and has direct oversight of the capital raising division.

Prior to joining Alpha African Advisory, he was the inaugural Chief Executive Officer of Asset Management Corporation of Nigeria (AMCON), a Federal Government backed institution, established to resolve the problem of non-performing loan assets of Nigerian banks after the 2008 global financial crisis.

He started his banking career with Chase Merchant Bank from 1980 - 1982 as Head of Treasury Department and was Founding President at Madison Advisors, a financial services advisory and consulting firm at New Jersey, specializing in hedge funds and private equity investment advice.

ʻidelitybank.ng



He also served as Managing Director, Fixed Income at Shoreline Group and held senior positions at Goldman Sachs, Bear Stearns and Guggenheim Partners in the United States amongst others, where he acquired a broad knowledge base in capital market operations in mature and emerging markets, including the development and marketing of fixed income securities products to institutional investors. His vast experience includes serving as Chairman of the Public Securities Association Trading Practice Committee of the National Association of Securities Dealers, overseeing mortgage backed securities.

Mustafa was educated at the University of Lagos and Stanford University School of Business where he obtained a Bachelor's degree in Mathematics (First Class Honours) and Master's in Business Administration (MBA) respectively. He joined the Board of Fidelity Bank Plc in August 2020 and chairs the Board.

Profile of Alhaji Isa Inuwa, Independent Non-Executive Director

Alhaji Isa Inuwa has multi-industry work experience spanning over 35 years in the banking and oil and gas industries, with a significant portion of time spent in executive and strategic roles covering management, finance, strategy, corporate services, compliance, audit and Information Technology.

He statutorily retired in June 2019 as Chief Operating Officer/Group Executive Director, Corporate Services at the Nigerian National Petroleum Corporation (NNPC) where he worked for over a decade. He was recruited under a Business Transformation Programme at NNPC in 2005 and served in various roles as General Manager, Budget and Projects, General Manager, Finance, NAPIMS and Group General Manager, Corporate Audit.

While at NNPC he was seconded to Nigeria Liquefied Natural Gas Limited (NLNG) in 2016 as Deputy Managing Director. As the DMD of NLNG, he served on the board of NLNG and its subsidiaries including Bonny Gas Transport Limited (BGTL) and NLNG Ship Management Limited (NSML). He was at various times a Member of the Governing Council of the Nigerian Content Development and Management Board (NCDMB), the Petroleum Training Institute, Chairman of Nigerian Pipelines and Products Storage Company Limited (NPSC) and Alternate Chairman of NNPC LNG Limited, amongst others.

In the financial services industry, his experience spans Commercial Banking, Merchant Banking and Development Finance, with requisite knowledge and experience in retail and commercial banking, operations, international trade finance, agricultural finance, treasury and corporate banking. He started out as a banker with Union Bank of Nigeria Plc where he did his mandatory national youth service programme and worked at the defunct Bank for Credit and Commerce International (BCCI) and International Merchant Bank (IMB). Inuwa rose to the pinnacle of the banking profession with his appointment as Managing Director, Intercity Bank Plc, in 1991.

Upon leaving Intercity Bank, he worked briefly as a self-employed financial consultant, providing research and advisory services in project finance, process re-engineering, strategy development and public policy impact analysis, before being appointed through a formal selection process, as Executive Director, Operations, Bank of Agriculture (BoA) in 2005.

Alhaji Isa Inuwa has an active community and public service life. He was a member of the Presidential Committee on management of the Excess Crude Account and member of the Bureau of Public Enterprises Committee on Reconciliation of Public Sector Debt.

He is an active fund raiser for several orphanages and Trustee of two Non-Governmental Organisations (NGOs); 'Children with Special Needs', an NGO on Autism and 'Asma'u Usman Memorial Foundation', an NGO involved in economic empowerment, education and poverty alleviation. Born in Kano, Inuwa was educated at Ahmadu Bello University, Zaria and Stirling University, Scotland where he obtained BSc Accounting and MSc Accounting & Finance degrees respectively. Married with children and grandchildren, he has attended several courses and executive management programmes at Wharton, Oxford University, Euromoney, INSEAD, IMD and other high profile global institutions. He joined the Board in January 2020.

Profile of Engr Henry Obih, Independent Non-Executive Director

Engr. Henry Obih was the Group Executive Director/Chief Operating Officer (GED/COO), Downstream, Nigerian National Petroleum Corporation (NNPC) until his retirement in 2019.

He joined the Board of Fidelity Bank in September 2020 with significant cross-functional work experience and exposure spanning over three (3) decades, across different climes including Africa, Europe, Asia and the Americas. He has extensive experience in project and performance management, manufacturing and operations management, sales and marketing, strategy and business planning/analysis, business development/re-engineering, general management, corporate governance and risk management.

Prior to joining NNPC as GED/COO in 2016, Engr. Obih had a stellar 22-year career at Mobil Oil Nigeria (ExxonMobil Nigeria Downstream) and held several high-profile positions in the company including Executive Director, Retail and Executive Director, Operations, Customer Service and Logistics.

His recent leadership roles include board positions at Nigeria Gas Marketing Company Limited, Pipelines and Products Marketing Company Limited, NNPC Retail Limited, NIDAS Marine Limited (a subsidiary of NNPC in joint venture with Daewoo Industries South Korea), NIKORMA Limited (a subsidiary of NNPC in joint venture with Hyundai Heavy Industries South Korea) and Duke Oil Company Inc.

He was appointed to the Board of Directors of Nigeria Liquefied Natural Gas Limited (NLNG) and Nigerian National Petroleum Corporation (NNPC) in July 2020 and January 2022 respectively.

Engr. Obih holds a Bachelor's degree in Mechanical Engineering from the University of Nigeria, Nsukka (UNN) and an MBA in Financial Management from the University of Bradford, Yorkshire, England.

His professional affiliations include membership of the Institute of Directors, Society for Corporate Governance, Council for the Regulation of Engineering in Nigeria (COREN); Nigerian Institute of Mechanical Engineers; and Institute of Credit Administration. He is a fellow of the Nigerian Society of Engineers.

He has attended executive programs in leadership, strategy, finance, corporate governance, and business management at some of the world's leading institutions including Columbia Business School, New York, Massachusetts Institute of Technology (MIT), IMD Lausanne, Switzerland, London Business School and Lagos Business School, Nigeria.

291

Request:

Given their extensive experience, skills, background and impactful contributions, the Board believes that Mr. Mustafa Chike-Obi, Alhaji Isa Inuwa and Engr. Henry Obih will continue to add value to the Board and the Company and requests that Shareholders should vote in favour of the resolution for their re-election.

Resolution 5

To authorize the Directors to fix the remuneration of the Auditors:

Rationale:

The External Auditors have indicated their willigness to continue in office. Section 408(1) (b) of CAMA provides that the remuneration of the Auditors shall be fixed by the Company in General Meeting or in such manner as the Company in General Meeting may determine. A resolution will be proposed at the Annual General Meeting to authorize the Directors to determine the remuneration of the Auditors for the period of the appointment.

In this regard, the Directors will be guided by the provisions of Section 404(7)(e) of CAMA which authorizes the Audit Committee to make recommendations to the Board on the appointment, removal and remuneration of the external auditors of the Company.

Request:

Shareholders are requested to vote in favour of the resolution authorizing the Directors to fix the remuneration of the Auditors for the financial year ending 31 December 2022.

Resolution 6

To disclose the renumeration of the Managers of the Company:

Rationale:

Sections 238 and 257 of CAMA provide that the ordinary business for Annual General Meetings should include an item on disclosure of the remuneration of the Managers of the Company. Premised on the foregoing, Shareholders are informed that the remuneration of the Managers of the Company is disclosed in Note 40 of the audited accounts for the 2021 financial year.

Resolution 7

To elect members of the Statutory Audit Committee

Rationale:

By virtue of Section 404(2) of CAMA, all public limited companies are mandated to establish Audit Committees. The Act also requires that the Committee should be composed of a maximum of five (5) members, three Shareholders and two Non-Executive Directors.

Section 404(6) of CAMA specifically provides that a Shareholder may nominate another Shareholder for election as a member of the Audit Committee by giving notice in writing of such nomination to the Company Secretary at least 21 days before the Annual General Meeting.

The responsibilities of the Audit Committee include the following:

- (a) Ascertain whether the accounting and reporting policies of the company are in accordance with legal requirements and agreed ethical practices;
- (b) Review the scope and planning of audit requirements;
- (c) Review the findings on management matters in conjunction with the external auditor and departmental responses thereon;
- (d) Keep under review the effectiveness of the company's system of accounting and internal control;
- (e) Make recommendations to the board with regard to the appointment, removal and remuneration of the external auditors of the company; and
- (f) Authorise the internal auditor to carry out investigations into any activities of the company which may be of interest or concern to the committee.

Shareholders are requested to vote at the meeting, to elect three members on the Audit Committee.

The nominees would be presented to the meeting. Voting on this resolution will be conducted strictly by a show of hands in compliance with the provisions of Section 248(1) of CAMA or electronically.

Request:

Shareholders are requested to vote on the resolution to elect three (3) representatives to the Audit Committee for the 2022 financial year.

Resolution 8.1 to 8.7

To consider and if thought fit, pass the following as an Ordinary Resolution:

Resolution 8.1

8.1 for the Chairman of the Board of Directors".

Rationale:

Non-Executive Directors' remuneration is required to be approved by members at the Annual General Meeting in line with the provisions of Section 293 of CAMA. The remuneration of Directors is reviewed periodically to ensure that the Bank continues to attract individuals with the professional background, skills, experience and competencies that complement the Board, support the achievement of the Bank's strategy, enrich the deliberations of the Board and its Committees and improve the overall effectiveness of the Board.

"That Non-Executive Directors' remuneration for the financial year ending December 31, 2022 and succeeding years until reviewed by the Company at an Annual General Meeting, be and is hereby fixed at N31,000,000.00 (Thirty-One Million Naira only) for each Non-Executive Director and N40,000,000.00 (Forty Million Naira only)





The current review is the outcome of a comprehensive industry survey undertaken in 2021 at the instance of the Board by the Bank's independent External Consultants on corporate governance (KPMG Advisory Services).

Request:

Shareholders are requested to vote in favour of the resolution for review of Non-Executive Directors' remuneration as detailed above.

Resolution 8.2 and 8.3:

- 8.2 "That pursuant to Article 9 of the Articles of Association of the Company, the Board of Directors be and is hereby authorised to take all steps to ensure the Company's compliance with the provisions of Section 124 of the Companies and Allied Matters Act, 2020 and the Companies Regulations 2021 in respect of the unissued shares in the share capital of the Company including but not limited to cancellation of the unissued shares".
- "That the Board of Directors be and is hereby authorized to take all steps to ensure 8.3 that the Memorandum and Articles of Association of the Company are altered to comply with Resolution 8.2 above including replacing the provisions on authorized share capital with the issued share capital of the Company".

The Corporate Affairs Commission (CAC) following the enactment of CAMA, issued the Companies Regulations 2021 (the "Regulations") to provide guidance in respect of specific provisions of CAMA.

Pursuant to Section 124 of CAMA, Regulation 13 of the Companies Regulations 2021 provides that any company with unissued shares in its share capital at the time of commencement of CAMA 2020 must issue such shares by 30th June 2021, failing which the Company and its officers shall be liable to a daily default penalty. The Minister of Industry, Trade and Investment subsequently approved an extension of the deadline for compliance to December 31, 2022. Consequently, the Company is requesting shareholders to authorize the Board of Directors to take every necessary step to ensure compliance with Regulation 13 of the Companies Regulations and the provisions of Section 124 CAMA.

Request:

Shareholders are enjoined to vote in favour of both resolutions to enable the Board ensure the Company's compliance with the provisions of CAMA 2020 and the Companies Regulations 2021.

Resolutions 8.4, 8.5, 8.6 and 8.7:

"That the Board of Directors be and is hereby authorised to undertake as it 8.4 deems appropriate and in accordance with applicable laws, any actions, business combinations or transactions, including but not limited to investment, acquisition, restructuring, capital raising, expansion or business arrangement required to secure a competitive advantage for the Company".

- above resolutions".
- 8.6 and/or incidental to giving effect to the above resolutions".
- 8.7 directives of the regulatory authorities".

Rationale for Resolutions 8.4, 8.5, 8.6 and 8.7:

Advances in technology, the rapid evolution of the business of banking and changes in the operating landscape make it imperative that the Bank remains agile, adaptable and properly positioned to respond appropriately to developments, whilst remaining a competitive and forward looking institution.

Resolutions 8.4, 8.5, 8.6 and 8.7 are aimed at positioning the Company for continued growth in line with its strategic objectives whilst ensuring that it is able to take advantage of emerging business opportunities to secure long term profitability.

Request:

Shareholders are requested to vote in favour of Resolutions 8.4. 8.5. 8.6 and 8.7 to enable the Directors secure competitive advantage for the Company and increase shareholder value.

"That the Board of Directors be and is hereby authorized to appoint such professional parties, consultants or advisers as may be required, and to perform all acts and do all things that may be necessary for or incidental to giving effect to the

"That the Board of Directors be and is hereby authorized to enter into any agreements, assurances, notices or deeds and execute any document necessary for

"That The Board of Directors be and is hereby authorized to take all actions that are incidental to and required for giving effect to the above resolutions, on such terms, conditions and dates as may be determined by the Board of Directors to be appropriate and in the Company's best interest, including compliance with the

fidelitybank.ng



Communications Policy

The Bank has a formal Communications Policy which complies with the Laws, Rules and Regulations guiding the Nigerian Banking Industry as well as the Codes of Corporate Governance issued by its primary and other Regulators. These includes the Banks and Other Financial Institutions Act (BOFIA), 2020 Companies and Allied Matters Act (CAMA), 2020 and the Codes of Corporate Governance issued by the Central Bank of Nigeria and the Securities and Exchange Commission (SEC) Attention is also drawn to the following:

- (a) **Efficiency**: The Bank uses modern communication technologies in a timely manner to convey its messages to target groups, while building synergies and strategic alliances across multimedia platforms.
- (b) Cultural Awareness: The Bank operates in a multi-cultural environment and recognises the need to be sensitive to the cultural peculiarities of its operating environment.
- (c) Feedback: The Bank actively and regularly seeks feedback on its image and communication activities not only from the media and target groups but also the general public.

Information Dissemination

The Bank's Brand and Communications Division oversees the implementation of the Communications Policy as well as the process of dissemination of information from the Bank. The Chief Human Resources Officer is responsible for ensuring that a copy of the Policy is available to each Fidelity Bank employee via the Bank's intranet while the Chief Audit Executive ensures compliance.



"

A Shareholder entitled to attend and vote at the Annual General Meeting is entitled to appoint a Proxy in his stead. All forms should be deposited at the registered office of the Registrar (as in the Notice) not later than 48 hours before the meeting.

"







Room, Eko Hotel & Suites, Plot 1415, Adetokunbo Ademola Street, Victoria Island, Lagos.

I/We		of
	· •	hereby appoint eting to be held on the 5th day
Dated this	day of	2022.

Shareholder's Signature _

	No	Ordinary Business	For	Against
I/We desire this proxy to be used	1.	To lay before the members, the Audited Financial Statements for the year ended December 31, 2021, the Reports of the Directors, External Auditors and Audit Committee thereon.		
in favour of/or	2.	To declare a Dividend.		
against the resolution as indicated	3.	To elect the following Directors who were appointed since the last Annual General Meeting:		
alongside (strike out	i.	Mrs. Morohunke Bammeke, Independent Non-Executive Director.		
whichever is not	ii.	Mr. Stanley Amuchie, Executive Director.		
required).	4.	To re-elect the following Directors retiring by rotation:		
	i.	Mr. Mustafa Chike-Obi, Chairman and Non-Executive Director.		
	ii.	Alhaji Isa Inuwa, Independent Non-Executive Director.		
	iii.	Engr. Henry Obih, Independent Non-Executive Director.		
	5.	To authorize the Directors to fix the remuneration of the External Auditors for 2022.		
	6.	To disclose the remuneration of the Managers of the Company.		
	7.	To elect the members of the Audit Committee.		
		Special Business	For	Against
	8.	 To consider and if thought fit, pass the following as an Ordinary Resolutions: 8.1 "That Non-Executive Directors' remuneration for the financial year ending December 31, 2022 and succeeding years until reviewed by the Company at an Annual General Meeting, be and is hereby fixed at N31,000,000.00 for each Non-Executive Director and N40,000,000.00 for the Chairman of the Board of Directors". 		
		8.2 "That pursuant to Article 9 of the Articles of Association of the Company, the Board of Directors be and is hereby authorised to take all steps to ensure the Company's compliance with the provisions of Section 124 of the Companies and Allied Matters Act, 2020 and the Companies Regulations 2021 in respect of the unissued shares in the share capital of the Company including but not limited to cancellation of the unissued shares".		
		8.3 "That the Board of Directors be and is hereby authorized to take all steps to ensure that the Memorandum and Articles of Association of the Company are altered to comply with Resolution 8.2 above including replacing the provisions on authorized share capital with the issued share capital of the Company".		

298



Thirty-fourth Annual General Meeting to be held at 10.00 a.m. on Thursday, the 5th day of May 2022 at the Africa-Asia Meeting

being .., as my/our Proxy to act and vote for me/us on my/our y of May 2022 and at any adjournment thereof.

Special Business	For	Against
8.4 "That the Board of Directors be and is hereby authorised to undertake as it deems appropriate and in accordance with applicable laws, any actions, business combinations or transactions, including but not limited to investment, acquisition, restructuring, capital raising, expansion or business arrangement required to secure a competitive advantage for the Company".		
8.5 "That the Board of Directors be and is hereby authorized to appoint such professional parties, consultants or advisers as may be required, and to perform all acts and do all things that may be necessary for or incidental to giving effect to the above resolutions".		
8.6 "That the Board of Directors be and is hereby authorized to enter into any agreements, assurances, notices or deeds and execute any document necessary for and/or incidental to giving effect to the above resolutions".		
8.7 "That The Board of Directors be and is hereby authorized to take all actions that are incidental to and required for giving effect to the above resolutions, on such terms, conditions and dates as may be determined by the Board of Directors to be appropriate and in the Company's best interest, including compliance with the directives of the regulatory authorities".		

Signature Of Person Attending

Note:

- A Shareholder entitled to attend and vote at the Annual General Meeting is entitled to appoint a Proxy in his stead. (i) All proxy forms should be deposited at the registered office of the Registrar (as in the Notice) not later than 48 hours before the meeting.
- In the case of Joint Shareholders, any of them may complete the form, but the names of all Joint Shareholders must be stated. (ii)
- If the Shareholder is a Corporation, this form must be executed under its Common Seal or under the hand of some (iii) of its officers or an attorney duly authorized.
- The Proxy must produce the Admission Card sent with the Notice of the meeting to gain entrance to the meeting. (iv)
- It is a legal requirement that all instruments of proxy to be used for the purpose of voting by any person entitled to vote (v) at any meeting of Shareholders must bear appropriate stamp duty from the Stamp Duties Office (not adhesive postage stamps).
- To ensure the safe conduct of the meeting and the Bank's compliance with applicable regulations, the meeting will be (vi) convened and conducted in compliance with guidelines issued by the Government, the Corporate Affairs Commission (CAC) and health authorities, which are aimed at curbing the spread of COVID-19. Given extant regulations limiting public gatherings, Shareholders are enjoined to appoint a proxy of their choice from the options above.
- (vii) The meeting will be streamed live online on the Bank's website and social media platforms, to enable Shareholders and Stakeholders who will not be attending the meeting physically, to follow the event and be part of the proceedings.

SN	Name of Proxy	Designation
1	Mr. Mustafa Chike-Obi	Chairman
2	Mrs. Nneka Onyeali-Ikpe	Managing Director/Chief Executive Officer
3	Alhaji Isa Mohammed Inuwa	Independent Non-Executive Director
4	Sir. Sunny Nwosu	Shareholder
5	Chief Timothy Adesiyan	Shareholder
6	Mr. Nonah Awoh	Shareholder
7	Mr. Boniface Okezie	Shareholder
8	Mrs. Esther Augustine	Shareholder
9	Mrs. Adebisi Bakare	Shareholder
10	Mr. Gbenga Idowu	Shareholder
11	Dr. Umar Farouk	Shareholder
12	Pst. Alex Adio	shareholder

														Fie	deli	ty
ty Bank P	lc															
lmi	ssic	o n	C	a	rd											
34th Annual el & Suites, I										2022 a	t the ,	Africa	Asia N	1eeting	Room,	
dmit									to th	e 34 th A	nnual	Genera	al Meet	ing of Fi	idelity Bar	nk Plc.
Shareholder	:															
Number:]						
of Shares He	eld:															
e of person a	attending _															
															Bank Plc R	
														Fie	deli	ty
ty Bank P	lc													Fie	deli	ty
		on	С	a	rd	l								Fie	deli	ty
Imi 34th Annual	SSIC General Me	eeting to	o be he	eld at 1	0:00	a.m. o		-		2022 a	t the ,					ty
Ath Annual & Suites, F	SSIC General Me Plot 1415, Ac	eeting to detokun	o be he Ibo Ade	eld at 1 emola	10:00 Stree	a.m. o t, Vict	oria Is	land, L	agos.			Africa	Asia N	1eeting	Room,	
dmit	SSIC General Me Plot 1415, Ac	eeting to detokun	o be he Ibo Ade	eld at 1 emola	0:00 Stree	a.m. o t, Vict	oria Is	land, L	agos.			Africa	Asia N	1eeting	Room,	
Ath Annual a4th Annual el & Suites, f dmit Shareholder	SSIC General Me Plot 1415, Ac	eeting to detokun	o be he Ibo Ade	eld at 1 emola	0:00 Stree	a.m. o t, Vict	oria Is	land, L	agos.			Africa	Asia N	1eeting	Room,	
Ath Annual a4th Annual el & Suites, f dmit Shareholder	SSIC General Me Plot 1415, Ac	eeting to detokun	o be he Ibo Ade	eld at 1 emola	0:00 Stree	a.m. o t, Vict	oria Is	land, L	agos.			Africa	Asia N	1eeting	Room,	
Shareholder Number:	SSIC General Me Plot 1415, Ac	detokun	o be he bo Ade	eld at 1 emola	0:00 Stree	a.m. o t, Vict	oria Is	land, L	agos.			Africa	Asia N	1eeting	Room,	
Shareholder Number:	SSIC General Me Plot 1415, Ac	eeting to detokun	o be he bo Ade	eld at 1 emola	IO:OO Stree	a.m. o t, Vict		land, L	agos.			Africa	Asia N	1eeting	Room,	
ty Bank P 34th Annual 34th Annual sel & Suites, F admit f Shareholder t Number: r of Shares He re of person a admission ca are requester ual General M	SSIC	eeting to detokun	be he	the Sha	0:00 Stree	a.m. o t, Vict	his pro	Doxy in c	agos. to th	e 34 th A	nnual (Africa- Genera	Asia N Il Meet	1eeting ing of F	Room, idelity Bar	nk Plc.

Fidelity	Bank Plc		
Ad	missi	on	Card

	Fidelity
Fidelity Bank Pl	
-	ssion Card
or the 34th Annual	General Meeting to be held at 10:00 a.m. on Thursday May 5, 2022 at the Africa-Asia Meeting Room, Iot 1415, Adetokunbo Ademola Street, Victoria Island, Lagos.
lease admit	to the 34 th Annual General Meeting of Fidelity Bank Plc.
ame of Shareholder:	·
ccount Number:	
umber of Shares Hel	ld:
gnature of person a	ttending
Annual General Me	Fidelity Bank Plc RC103022
	Eidolity
	Fidelity
idelity Bank Pl	
Admi	ssion Card
	General Meeting to be held at 10:00 a.m. on Thursday May 5, 2022 at the Africa-Asia Meeting Room, Plot 1415, Adetokunbo Ademola Street, Victoria Island, Lagos.
ease admit	to the 34 th Annual General Meeting of Fidelity Bank Plc.
ame of Shareholder:	
ccount Number:	
umber of Shares Hel	ld:
	ld:
ignature of person a	ttending

Change Of Address/Shareholder's Data Update Form

Instructions: Please fill the form and return to the address below:

The Registrar, First Registrars & Investor Services Limited, 2, Abebe Village Road, Iganmu, P. M. B. 12692, Lagos, Nigeria.

Request For Change of Address

Kindly change my/our address in respect of my/our holdings in the company indicated below:

(I) Fidelity Bank Plc

Shareholder's Account Information

Surna	me/Co	mpan	У				
Other	Names	5					
Previo	us Ado	dress					
City							
Preser	nt/New	ı Addr	ess				
City							
Mobile	e Telep	hone					
			1		1		1

Shareholder's Signature/Thumb Print



NOTES

(a) When completed on behalf of a corporate body, each signatory should state the representative capacity, e.g. Company Secretary, Director, etc.

(b) When the holding is in more than one name, all of the security holders must sign.

(c) Please note that this request would not be processed if the signature(s) herein differs from that which appears in the Registrar's records. (d) Please attach a copy of your CSCS Statement to this form as evidence that a CSCS Account has been opened for you.



State									
State									
Email	Addre	SS							
	Corpor		arehol	der(s)	Signa	ture	1	1	
s Com	ipany S	beal							

The Registrar, First Registrars & Investor Services Limited, 2, Abebe Village Road, Iganmu, P. M. B. 12692 Lagos, Nigeria,

Mandate For E-Dividend Payment

I/We hereby request that from now on, all Dividends due to me/us from my/our holdings

IN FIG	Fidelity Bank Plc should be paid directly to my/our Bank below:									Date (DD/MM/YY)														
													D	D		М	Μ	Y	Υ		Y	Y		
Iten	n												Shareholder's Account Number (If Known)											
(1) Fi	delity	Bank I	Plc																					
(2)*Si	urnam	ie/Com	ipany's	Name	(whic	hever i	s app	licable)															
(2.2)	*Othe	r Name	es	1	1			1						-										
(2.3)*	* Citv												State											
	,																							
(2.4)	 Email	Addre	ss																					
(2.5)	 Mobil	e (GSM) Phon	e Num	ber																			
(3)*B	ank N	ame																						
(3.1)*	Branc	h Addr	ess																					
																				T				
(7.2)*	*Papk		nt Num	bor (10	Digit		NI NIUr			(7	<u>ر ک</u>	*Bank	Sort (ry Im	norta	(nt)						
(3.2)	Dalik	ACCOU				NUDA	IN INUI									i y iii								
(4)*	Shar	eholde	r's Sign	ature/	Thumb	o Print			porate			holde	r(s)		Со	mpa	ny Se	al/Inc	orpor	atio	on Nu	mber		
							/Co	ompan	y Signa	atur	res			-		(Corpo	orate	Share	holo	der)		-	
(5)*	Aut	norised	l Signa	tures a	nd Sta	amp of	Bank	er				The br												
												signate the sig er(s) o	nature	(s) in	box	4 is/a	are tha	ea to a t of th	e shar	i tha ehole	at d-			

NOTES

a) When completed on behalf of a corporate body, each signatory should state the representative capacity, e.g. Company Secretary, Director, etc. b) When the holding is in more than one name, all of the security holders must sign. c) All asterisked fields must be completed.



Affix A Recent

Passport Photograph (individual)

The Registrar, First Registrars & Investor Services Limited, 2, Abebe Village Road, Iganmu, P. M. B. 12692 Lagos, Nigeria,

Unclaimed/Stale Dividend Warrant

I/We declare that i/we am/are the registered holder(s) of Fidelity Bank Plc shares. Till date, I/we am/are yet to receive my/our dividend warrant(s) payments no(s) (Please specify). In view of this, I/we request and authorise you to cancel the original dividend warrant(s) and credit my/our account below:

1+2

TEM Shareholder's Account Number (If known)									Date (DD/MM/YY)												
]		D	D	M	М	Y	Y	Y	Y		
(1) *Su	rname	e/Com	pany's	Name	(whic	hever	is app	licable)												
(1.1) *C	ther N	l James																			
(1.2) A	ddress	5							1			1						1	1	1	
(1.3) *I	Email /	Addres	ss	1		1	1	1	1	1	1	1		1	1			1	1	I	1
(1.4) *N	4obile	(GSM)) Phon	e Num	ber																
(2) *Ba	ank Na	ame Ar	nd Bra	nch							-										
(2.1) *E	Bank A	ccoun	it Num	ber (10) digit	NUBA	N num	nber)				Branc	h Sort	Code							
]											

(3) I/We hereby authorise that the re-issued/re-validated dividend(s) be paid into my/our current account as indicated above.

(3.1) I/We hereby indemnify the company and registrar against all losses, actions, proceedings, demands, costs and expenses whatsoever which may be made, incurred or brought against them by reason of compliance with this request.

(4) Shareholder's Signature/Thumb Print Joint/Corporate Shareho /Company Signatures

The branch stamp and signature of the authorized signatories of your bank is required to confirm that the signature(s) in box 4 is/are that of the shareholder(s) or an authorised signatory.


NOTES

- * When completed on behalf of a corporate body, each signatory should state the representative capacity, e.g. Company Secretary, Director, etc.
- * When the holding is in more than one name, all of the security holders must sign.
- * Please note that this request would not be processed if the signature(s) herein differs from that which appears in the Registrar's records.





Affix A Recent Passport Photograph (individual)



older(s)	Company Seal/Incorporation Numbe												
	(Corporate Shareholder)												

Form For E-Bonus Shares

The Registrar,

To:

First Registrars & Investor Services Limited, 2, Abebe Village Road, Iganmu, P. M. B. 12692 Lagos, Nigeria,

Re: Authority to credit CSCS A/C with Bonus Shares

Please take this as my/our authority to credit my/our under-mentioned account with Central Securities Clearing Systems (CSCS) Limited with all subsequent allotments and bonuses due on my/our shareholding(s) in Fidelity Bank Plc, from the date hereof.

1. Shareholder's Surname/Company's Name (Whichever is applicable) Other Names (First Name) 2. Shareholder's Account Number (If Known) (As it appears on either your dividend warrant stub or share certificate) 3. Shareholder's CSCS Clearing House Number 4. Shareholder's Stockbroker 5. Shareholder's Mobile Telephone Number 6. Shareholder's E-mail Address: Signature** Signature** (Individual Shareholder) (Joint/Corporate Shareholders)

NOTES


a) When completed on behalf of a corporate body, each signatory should state the representative capacity, e.g. Company Secretary, Director, etc. b) When the holding is in more than one name, all of the security holders must sign.

c) Please note that this request would not be processed if the signature(s) herein differs from that in the Registrar's records.

d) Please attach a copy of your CSCS Statement to this form as evidence that a CSCS Account has been opened for you.







Visit any of our branches today for: • Ready Market Access • Enhanced Capacity • Financing.

Contact Us: +234 (1) 448-5252 true.serve@fidelitybank.ng





